

## **Group presentation**

### Bucher at a glance

#### **BUCHER**





- Tillage
- Seeding
- Fertilisation
- Spraying
- Landscape
  maintenance
- Hay and forage harvesting

2016 Sales: CHF 930 million Employees: 4 700



Bucher Municipal Municipal vehicles

- Compact and truckmounted sweepers
- Refuse collection vehicles
- Vacuum tankers
- Salt spreaders
- Snow plough

Sales: CHF 390 million

Employees: 1 700

2016

Bucher Hydraulics Hydraulic systems

- Mobile and industrial hydraulics
- Pumps
- Motors
- Valves
- Cylinders
- Elevator drives

2016 Sales: CHF 480 million Employees: 2 100





Bucher Emhart Glass Bucher Specials Glass container industry Individual businesses

- Glass-forming machinery
- Inspection machinery
- Transport and handling systems
- Integrated systems

2016 Sales: CHF 370 million Employees: 1 800  Equipment for processing wine, fruit juice, beer and instant products

- Swiss distributorship for agricultural machinery
- Control and automation technology

2016 Sales: CHF 260 million Employees: 800

### Number 1 in selected markets

Kuhn Group worldwide in forage harvesting machinery and feed mixers **Bucher Municipal** in Europe in sweepers **Bucher Hydraulics** in Europe in special segments of mobile hydraulics Bucher Emhart Glass worldwide in glass container manufacturing equipment **Bucher Specials** worldwide in fruit juice and wine production equipment

HFR

### Manufacturing sites worldwide



### **Group strategy**

- Diversified group focused on mechanical and vehicle engineering
- Strengthening of existing divisions
  - Continuous product innovation
  - Operational efficiency with flexible structures
  - Internal growth and targeted acquisitions
- Decentralised responsibility for products, markets and results: delegated to divisions
- Central functions
  - Strategy and operations reviews
  - Treasury, Controlling, Tax, Legal, Compliance, M&A, Communication, Cyber Security
  - Management and remuneration systems
  - Bucher Management Training
- Solid balance sheet for long-term industrial independence
- Increase in company value (RONOA > WACC)

### **Medium-term earnings targets**

EBIT margin	2012	2013	2014	2015	2016	targets
Kuhn Group	12.5	14.9	12.1	10.2	8.0	12
Bucher Municipal	9.3	8.6	7.7	8.4	3.7	8
Bucher Hydraulics	9.0	9.4	10.2	11.5	11.9	11
Bucher Emhart Glass	0.31)	4.8	3.9	6.6	7.1	9
Bucher Specials	8.1	10.0	8.9	5.0	8.0	10
Bucher Industries	8.9	10.7	9.2	8.3	7.1	10

#### Group and divisions

RONOA after tax	17.0	19.3	15.8	11.5	9.7	>16

<sup>1)</sup> After restructuring costs of CHF 9 million in 2012

# Business performance in the divisions ranged from pleasing progress to market slowdown

- Kuhn Group: Record harvests and overproduction resulted in price slump and cautious investment behaviour; division with marked decline in sales
- Bucher Municipal: Major contracts were largely missing in the European market for municipal vehicles; sales slightly higher than previous year thanks to acquisitions
- Bucher Hydraulics: Modest growth in stable market environment
- Bucher Emhart Glass: Robust demand in Central America, slowdown in China; brisk business with spare parts; positive co-operation with O-I
- Bucher Specials: Marked recovery in beverage technologies; positive development in automation solutions

# Group sales were only 4% lower year on year, partly thanks to acquisitions

### **Key figures**

**BUCHER** 

CHF million Full year			Cł	nange in	
	2016	2015	%	% <sup>1)</sup>	% <sup>2)</sup>
Order intake	2 386	2 440	-2.2	-2.3	-4.0
Net sales	2 380	2 490	-4.4	-4.6	-6.7
Order book	728	688	5.7	5.5	2.5
Operating profit (EBITDA) as % of net sales	263 11.0%	296 11.9%	-11.4		
Operating profit (EBIT) as % of net sales	169 7.1%	207 8.3%	-18.3		
Employees at 31 December	11 175	11 072	0.9		-1.5
First quarter	2017	2016	%	% <sup>1)</sup>	% <sup>2)</sup>
Order intake	635	555	14.4	15.4	12.6
Net sales	616	603	2.2	3.2	0.8
Order book	741	647	14.5	15.6	12.2

<sup>1)</sup> Adjusted for currency effects

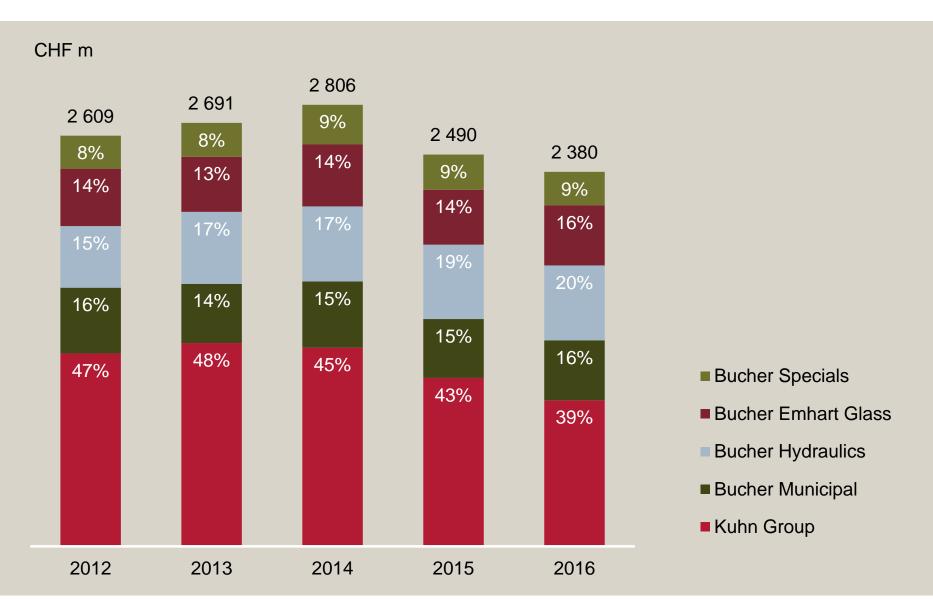
<sup>2)</sup> Adjusted for currency and acquisition effects

April 2017 - Group presentation

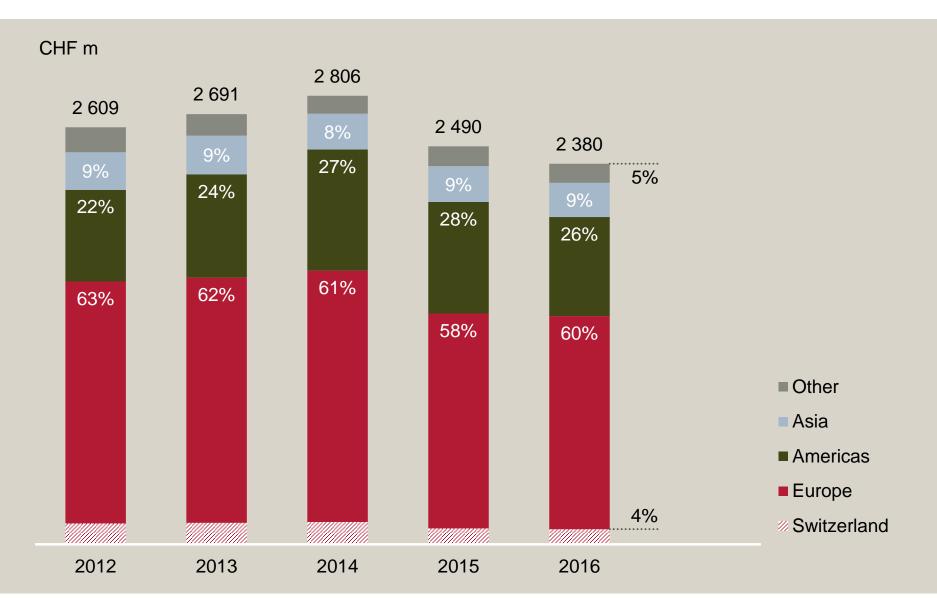
### **Key figures**

CHF million			Change in
	2016	2015	%
Profit/(loss) for the year as % of net sales	118 5.0%	140 5.6%	-15.4
Earnings per share in CHF	11.73	13.69	-14.3
Capital expenditure	78	82	-4.5
Operating free cash flow	190	158	20.1
Net cash/debt	61	-10	n.a.
Equity as % of total assets (equity ratio)	1 224 50.6%	1 154 49.0%	6.0
Net operating assets (NOA) average as % of return after tax (RONOA)	1 293 9.7%	1 296 11.5%	-

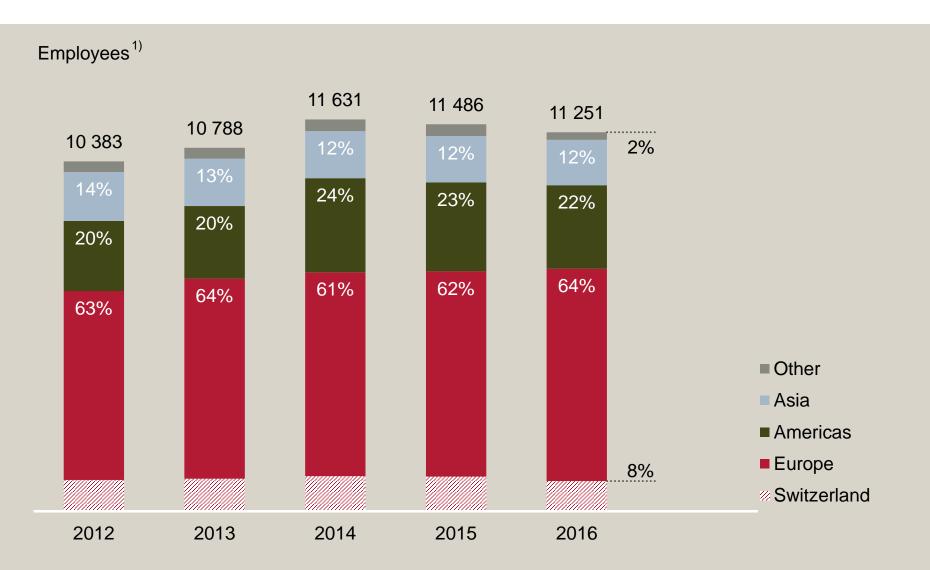
### Net sales by division



### Net sales by region



### Number of employees by region



<sup>1)</sup> Expressed in full time equivalents; average during year

### Investments in the future Research and development costs



Selected development projects

Kuhn Group DKE Data-Hub

Bucher Municipal CityCat 2020ev

BUCHER

Bucher Hydraulics iValve



### Investments in the future Fixed and intangible assets



Capital expenditure (Capex) Depreciation & amortisation

Capex as % of net sales

Comment: Investments in property, plant and equipment and intangible assets


#### Key investment projects

- Kuhn Group logistics centre in Saverne, France
- Bucher Hydraulics new building for product development in Klettgau, Germany
- Bucher Hydraulics purchase of adjacent land in Gurgaon, India
- Bucher Emhart Glass new location for inspection machinery in Horseheads, USA



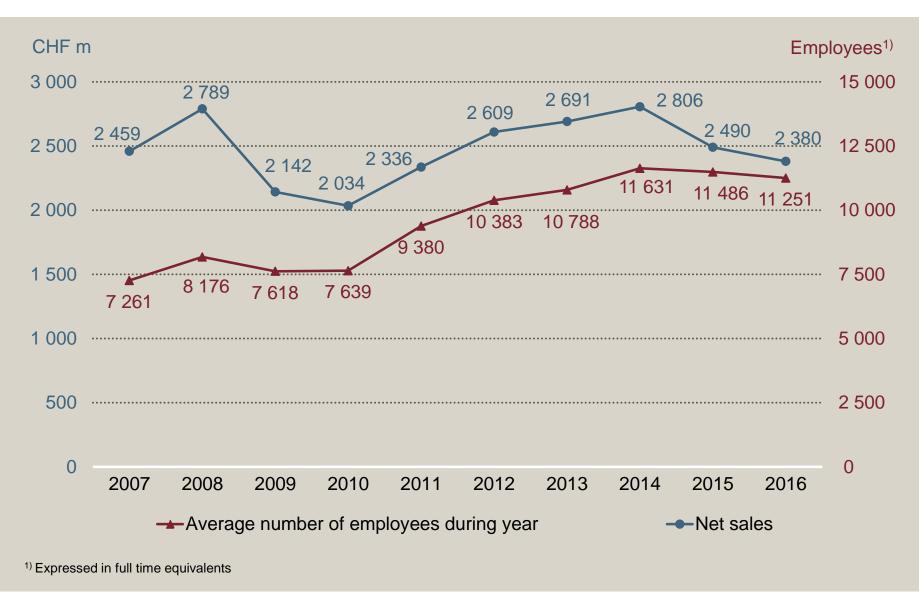
### **Acquisitions 2013 – 2016**

#### **BUCHER**



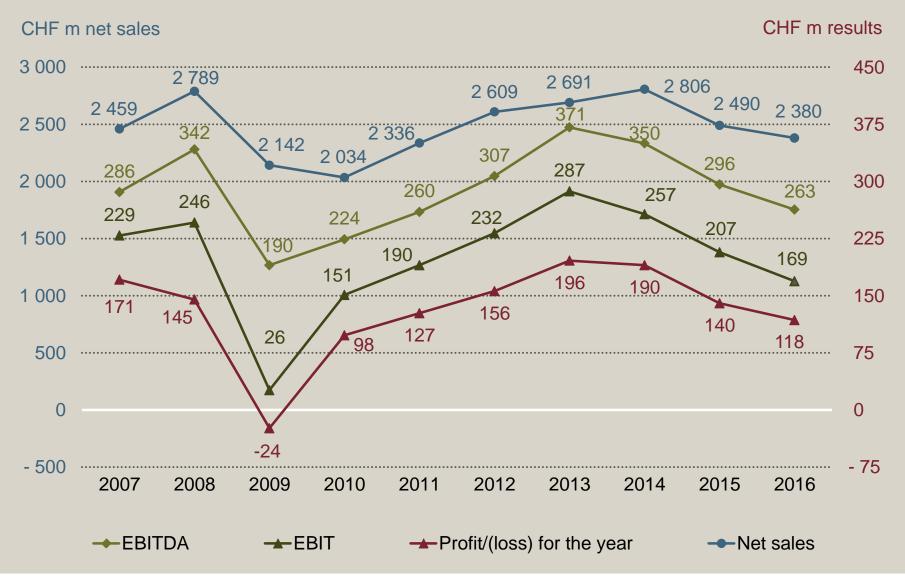
<sup>1)</sup> Prior acquisition

### Net sales and number of employees



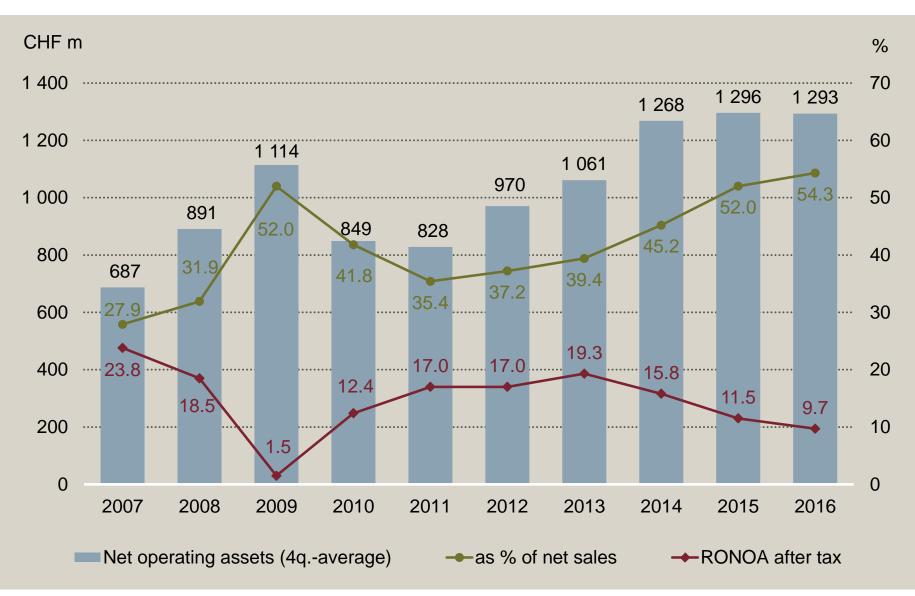
April 2017 - Group presentation

### Net sales and results

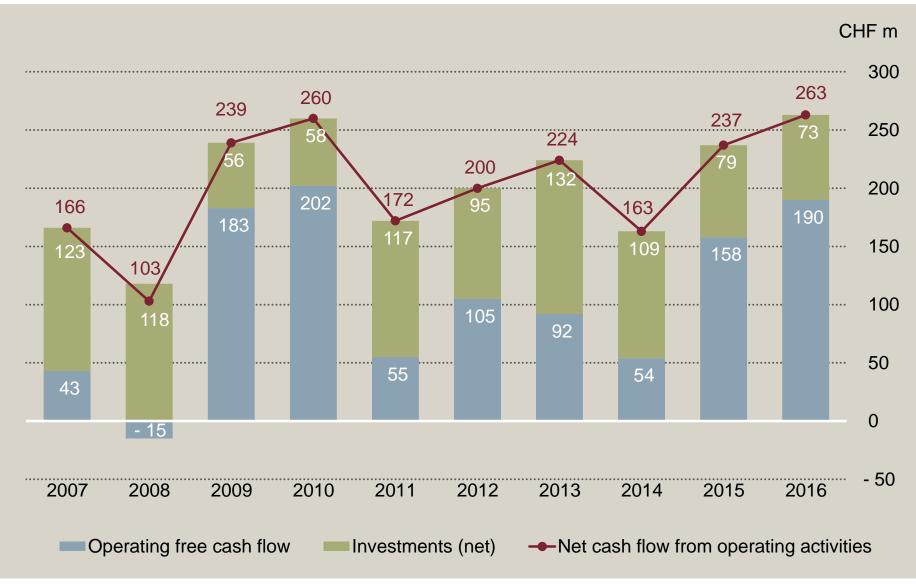


April 2017 - Group presentation

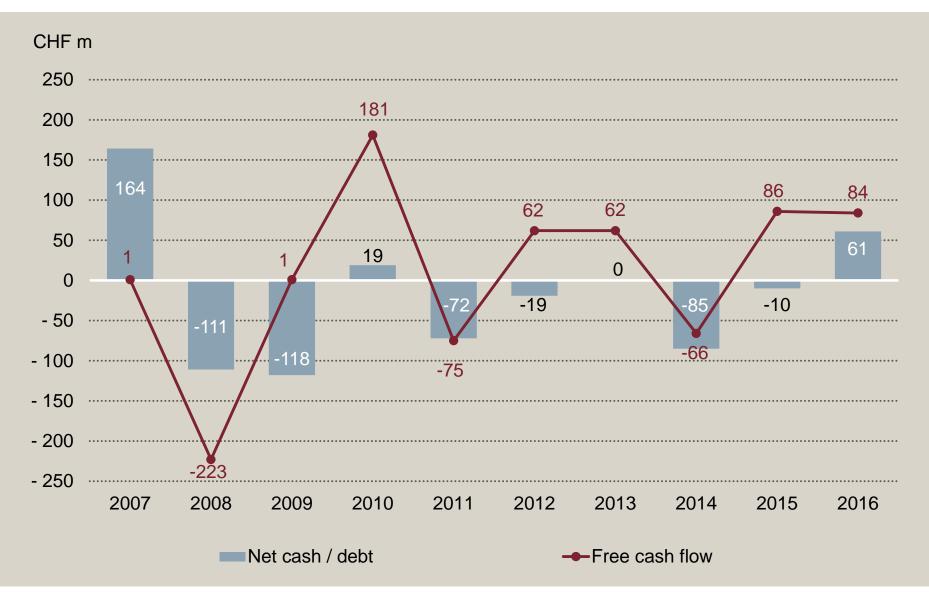
# Net operating assets (NOA) and RONOA after tax



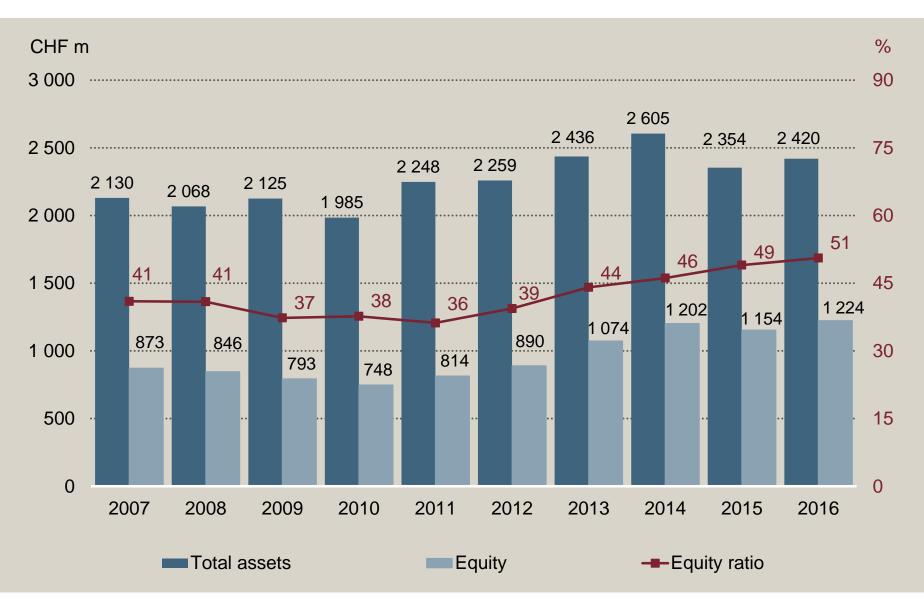
# Operating free cash flow, investments and net cash flow from operating activities



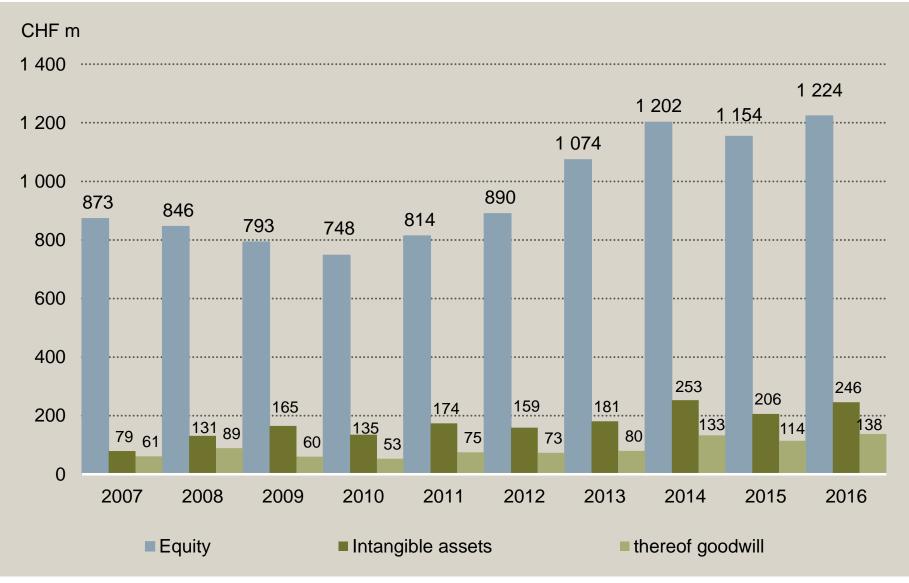
### Net cash / debt and free cash flow



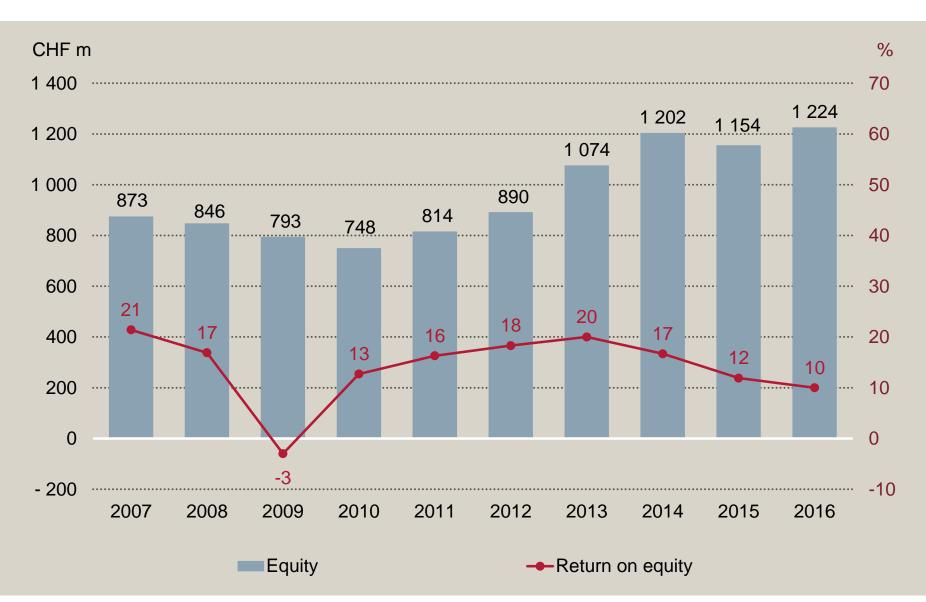
### Total assets and equity Equity ratio



### Equity / Intangible assets



### Equity and return on equity



### **Results by division**

CHF million	EBIT	EBIT margin	EBIT	EBIT margin
	2016	2016	2015	2015
Kuhn Group	74	8.0%	109	10.2%
Bucher Municipal	15	3.7%	32	8.4%
Bucher Hydraulics	57	11.9%	53	11.5%
Bucher Emhart Glass	26	7.1%	24	6.6%
Bucher Specials	21	8.0%	13	5.0%
Other/consolidation	-24		-24	
Bucher Industries	169	7.1%	207	8.3%



### Kuhn Group Specialised agricultural machinery



Ploughing

Tillage

Seeding

Fertilisation

Spraying



Hay and forage harvesting

Feed storage

Bedding and feeding

Manure spreaders



### Kuhn Group **Key figures**

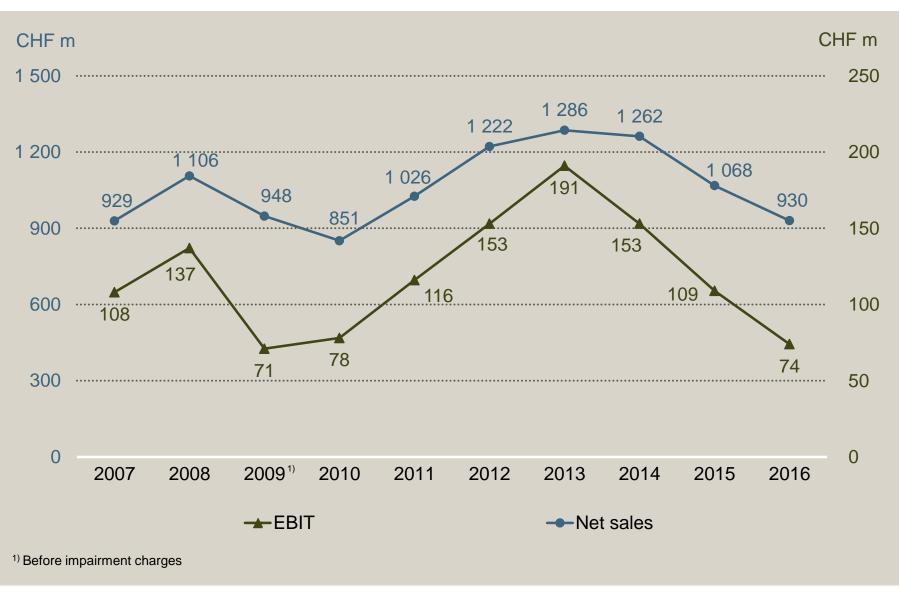
CHF million <b>Full year</b>			Change	e in
	2016	2015	%	%1)
Order intake	935	1 009	-7.3	-7.3
Net sales	930	1 068	-12.9	-13.1
Order book	371	363	2.3	1.9
Operating profit (EBITDA) as % of net sales	116 12.4%	150 14.1%	-23.1	
Operating profit (EBIT) as % of net sales	74 8.0%	109 10.2%	-31.7	
Employees at 31 December	4 731	4 830	-2.0	
First quarter	2017	2016	%	% <sup>1)</sup>
Order intake	224	180	24.6	23.8
Net sales	286	292	-2.0	-1.7
Order book	308	255	20.7	20.2

<sup>1)</sup> Adjusted for currency effects

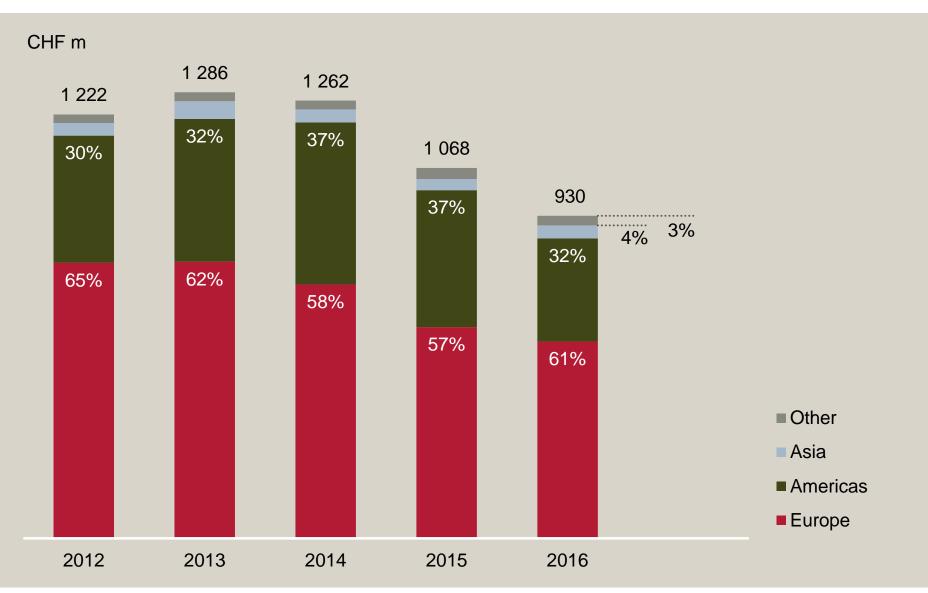
April 2017 - Group presentation

**BUCHER** 

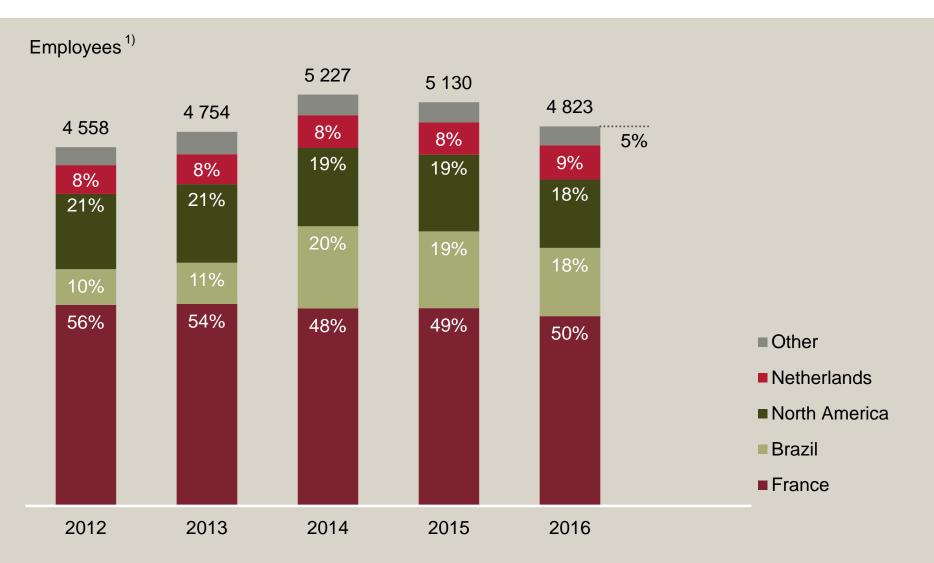
### Kuhn Group Net sales and EBIT



### Kuhn Group Net sales by region



### Kuhn Group Number of employees by region



<sup>1)</sup> Expressed in full time equivalents; average during year

## Kuhn Group Market position

- World's leading manufacturer of specialised tractor-related agricultural machinery with an up to 30% or more market share depending on product family an region
- Comprehensive range of agricultural machinery, with leading position in tillage, fertilisation and livestock bedding and feeding technology
- Products are sold worldwide through a diverse and independent distribution network under the Kuhn brand
- Strong position in Europe and the Americas premised on a broad customer base

### Kuhn Group Complete product range under one brand

Competitors		Hay and Forage			Hedge Feed	Tillage equipment		Se	eders	Sprea-	Spray-	Trac-	Harvesters	
	Mow- ers	Tedders		Balers		Mixers		non-driven	:	1		ers	: :	selfpropelled
Kuhn Group														
John Deere														
CNH														
AGCO														
Claas													Renault	
Krone														
Amazone														
Pöttinger														
Kubota/KVE				Gallignan									Kubota	
Exel / Hardi														
Lemken														
Horsch														
Väderstad														
Kongskilde														
Lely/Welder														
Sulky														
Monosem														

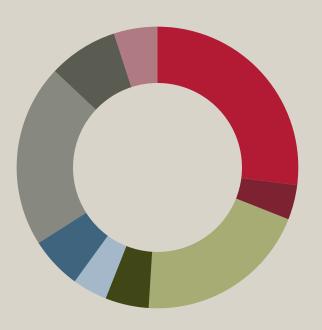
### Kuhn Group World farm equipment market

Equipment market in value	%
Farm tractors	29
Harvesting machinery	16
Planting and seeding, crop protection, fertilizing machinery	10
Tillage	7
Hay and forage machinery	7
Other farm equipment machinery, attachments and parts	31
Source:	Freedonia



### Kuhn Group World farm equipment market

By region 2016 (VDMA estimate in value)



- EU 27%
- Rest of Europe 4%
- China 20%
- India 5%
- Japan 4%
- Rest of Asia 6%
- North America 21%
- Central and South America 8%
- Others 5%

## Kuhn Group 2016 in brief

- Worldwide decline in agricultural machinery market ongoing since 2014
- Overproduction and stagnating demand led to high inventories of agricultural commodities, a decline in the prices and falling income for farmers
  - Record harvests overall in the arable sector, with continued decline in grain prices; poor harvests in France and parts of Germany
  - Overproduction of milk, also due to abolition of milk quotas in the EU in April 2015; slight recovery in prices in the second half of 2016
  - Prices in meat industry partially lower
- Above all in North America, particular reluctance to invest, resulting in a marked drop in sales
- Division held up well in difficult environment
- EBIT margin falls from 10.2% to 8.0%, mainly due to slowdown in North America

## Kuhn Group Outlook for 2017

- Continuing pressure on farmers' incomes:
  - Prices for field crops at a low but stable level overall
  - Moderate price increase in dairy sector
- North American market should have bottomed out; demand in Europe likely to remain at a low level
- Improved market conditions in Brazil could have positive effect
- Full effect of measures to adapt capacities adopted in 2016 should be felt in 2017; potential margin pressure due to higher steel prices
- For 2017: Sales on a par with previous year and better EBIT margin expected

### Bucher Municipal **BUCHER** Municipal vehicles and winter maintenance equipment



Compact sweepers

Truck-mounted sweepers



Spreaders

Ploughs

Vacuum tankers

Refuse collection vehicles

### Bucher Municipal Key figures

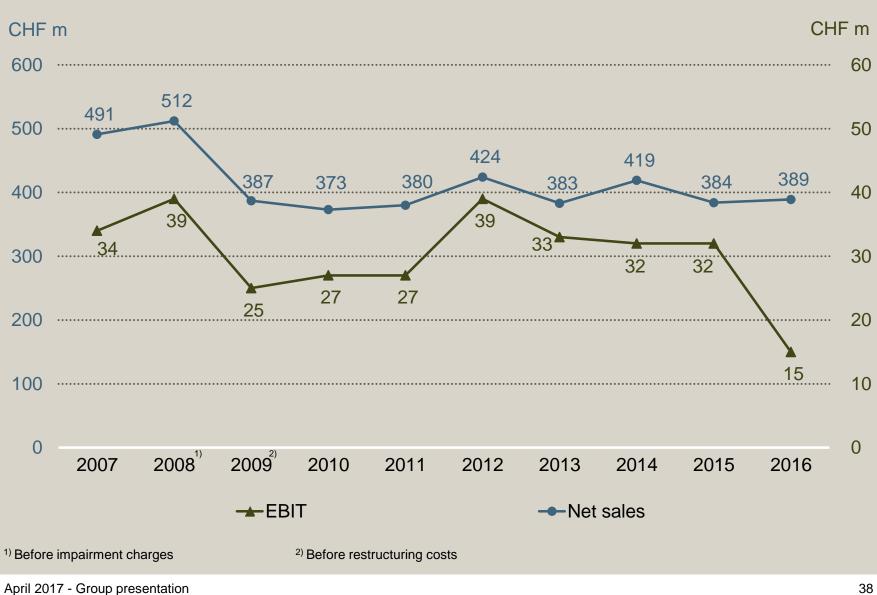
CHF million Full year				Change in	
	2016	2015	%	% <sup>1)</sup>	% <sup>2)</sup>
Order intake	381	374	1.9	3.3	-8.0
Net sales	389	384	1.2	2.5	-10.8
Order book	104	85	22.8	24.4	0.3
Operating profit (EBITDA) as % of net sales	25 6.4%	40 10.5%	-38.5		
Operating profit (EBIT) as % of net sales	15 3.7%	32 8.4%	-55.4		
Employees at 31 December	1 746	1 525	14.5		-3.1
First quarter	2017	2016	%	%1)	%2)
Order intake	109	79	37.9	41.2	21.3
Net sales	87	73	20.0	23.0	3.3
Order book	125	90	37.6	41.1	16.7

<sup>1)</sup> Adjusted for currency effects

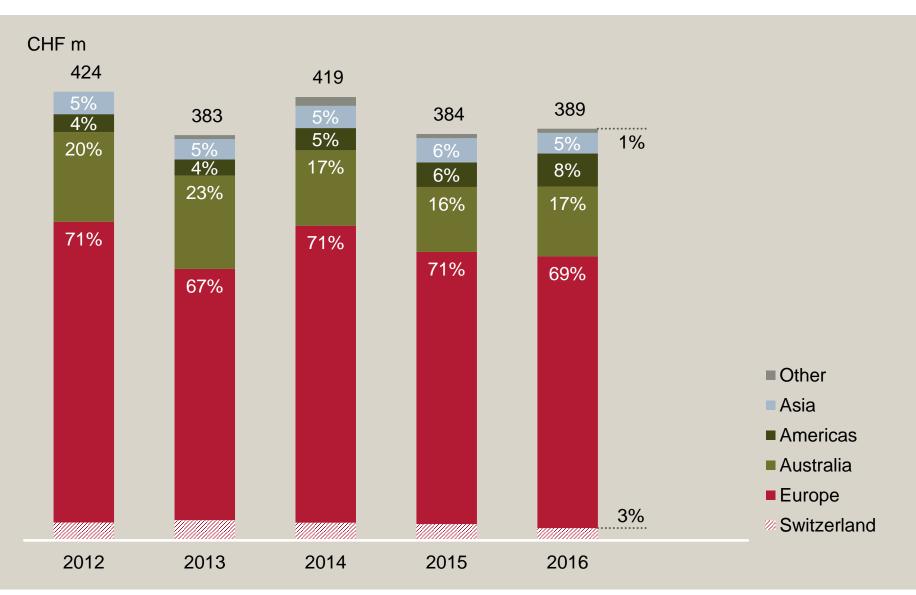
<sup>2)</sup> Adjusted for currency and acquisition effects



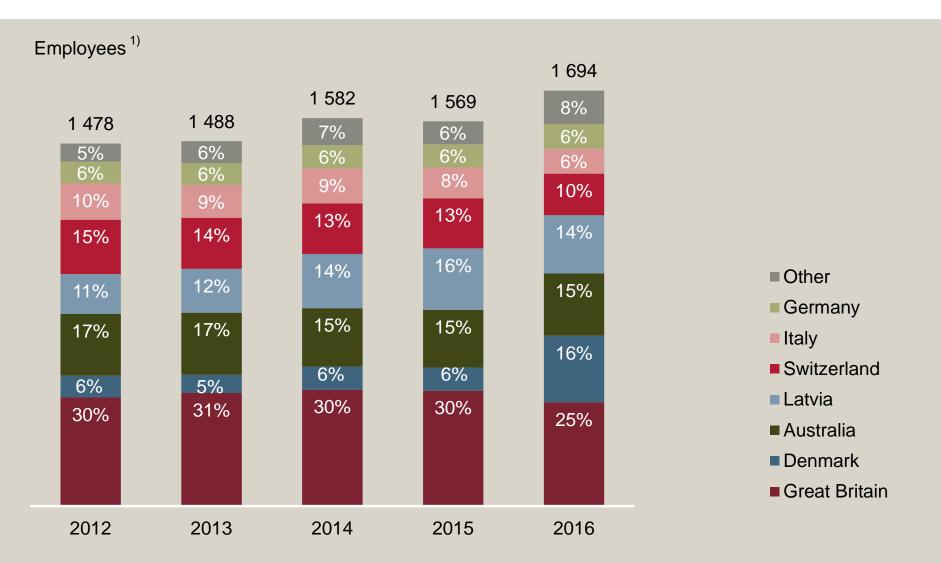
#### **Bucher Municipal** Net sales and EBIT



#### Bucher Municipal Net sales by region



### Bucher Municipal Number of employees by region



<sup>1)</sup> Expressed in full time equivalents; average during year

# Bucher Municipal Market position



- Market leader in Europe with over 30% market share in places and a strong presence in Great Britain
- Market leader in refuse collection vehicles in Australia with well over 30% market share
- Comprehensive offering for the municipal vehicles market

#### Bucher Municipal Complete product range

Competitors		Swe	eepers		Refu	se vehi	cles	Winte	er mainten	ance	Vacuum	tankers
	Vacu		Mecha	Mechanical						-		
	Compact	ТМ	Compact	ТМ	Front	Rear	Side	Spreaders	Ploughs	Snow Blowers	Municipal	Industry
Bucher Municipal												
Federal Signal												
Alamo												
Douglas Dynamics												
Terberg-RosRoca												
Aebi-Schmidt												
Faun										0		
Fayat												
Hako												
Boschung						3				0		
Cappellotto												
Kaiser												
Zoomlion												

#### \* Ravo, Scarab, Mathieu



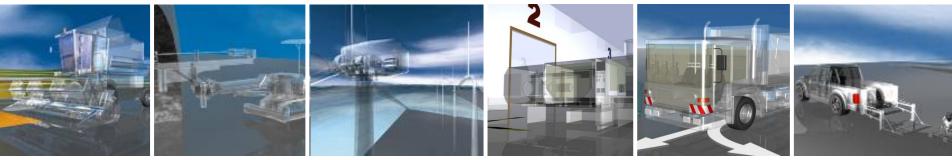
# Bucher Municipal 2016 in brief

- Absence of major projects in main market, Europe
  - Investments in Great Britain inhibited due to Brexit and weak pound
  - Demand for winter maintenance equipment weakened by further mild winter
  - Cyclical weakening of demand for refuse collection vehicles in Australia
- Moderate sales growth
  - Acquisitions of sewer cleaning vehicles and refuse compactors contribute CHF 52 million to sales trend
  - Previous year's major order worth CHF 30 million from the city of Moscow lacking
- EBIT margin of 3.7% was affected by one-off costs of CHF 7 million
  - Ongoing concentration of sweeper production in UK and Latvia
  - Acquisition and integration of businesses purchased
  - Initiatives to improve quality
- Aurelio Lemos, head of Bucher Hydraulics Switzerland took over as division president on 1 March 2016

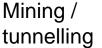
### Bucher Municipal Outlook for 2017

- BUCHER
- Growth potential in North America with new sweepers and JHL sewer cleaning vehicles
- Stable trend in the European market
- Slight increase in demand for refuse collection vehicles in Australia
- Subdued trend in winter maintenance equipment owing to weather conditions
- Concentration of sweeper production capacity and synergies from acquisitions have positive impact on EBIT
- For 2017: Sales growth and increase in EBIT margin expected

#### **Bucher Hydraulics Customised drive systems**



Agricultural machinery





Industry

Municipal vehicles

Lift gates



Construction equipment

**Materials** handling

Marine/offshore

Elevator technology

High-voltage switch gear

Dyna-Lift



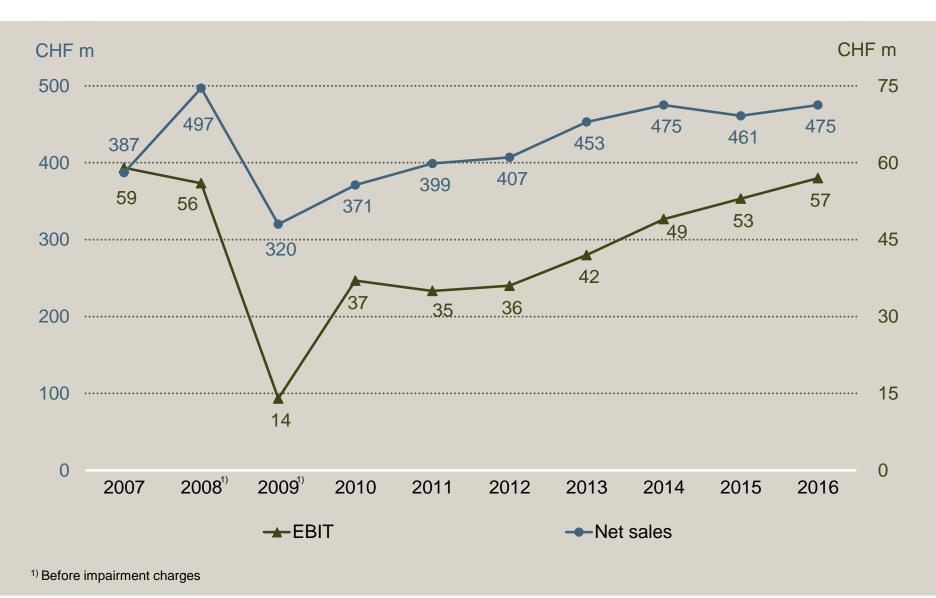
#### **Bucher Hydraulics Key figures**

CHF million Full year			Change	'n
	2016	2015	%	% <sup>1)</sup>
Order intake	482	461	4.5	3.5
Net sales	475	461	3.0	2.0
Order book	82	75	9.9	8.9
Operating profit (EBITDA) as % of net sales	76 16.0%	72 15.6%	5.8	
Operating profit (EBIT) as % of net sales	57 11.9%	53 11.5%	6.6	
Employees at 31 December	2 061	2 034	1.3	
First quarter	2017	2016	%	% <sup>1)</sup>
Order intake	148	132	11.8	13.1
Net sales	135	127	6.1	7.1
Order book	94	81	16.9	18.3

<sup>1)</sup> Adjusted for currency effects

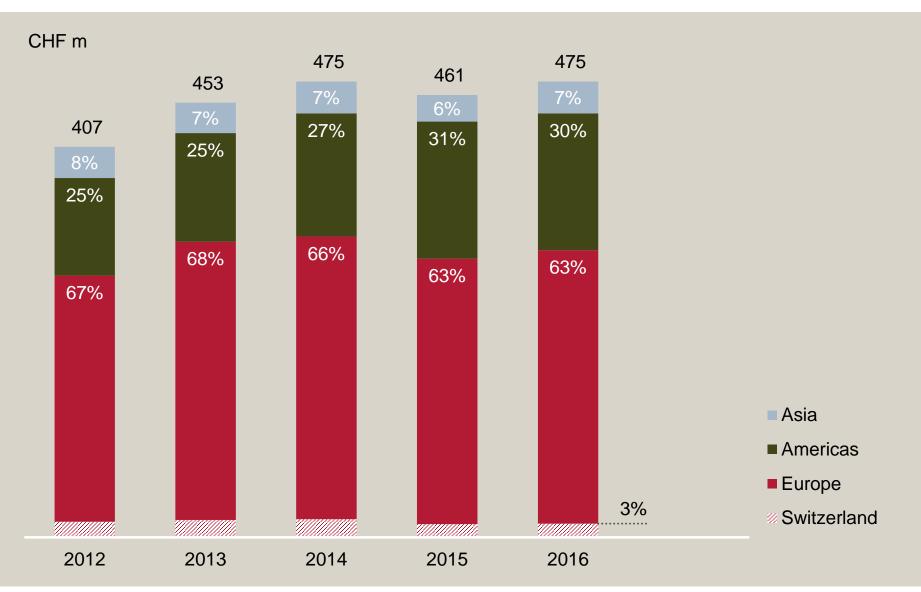
April 2017 - Group presentation

#### **Bucher Hydraulics Net sales and EBIT**

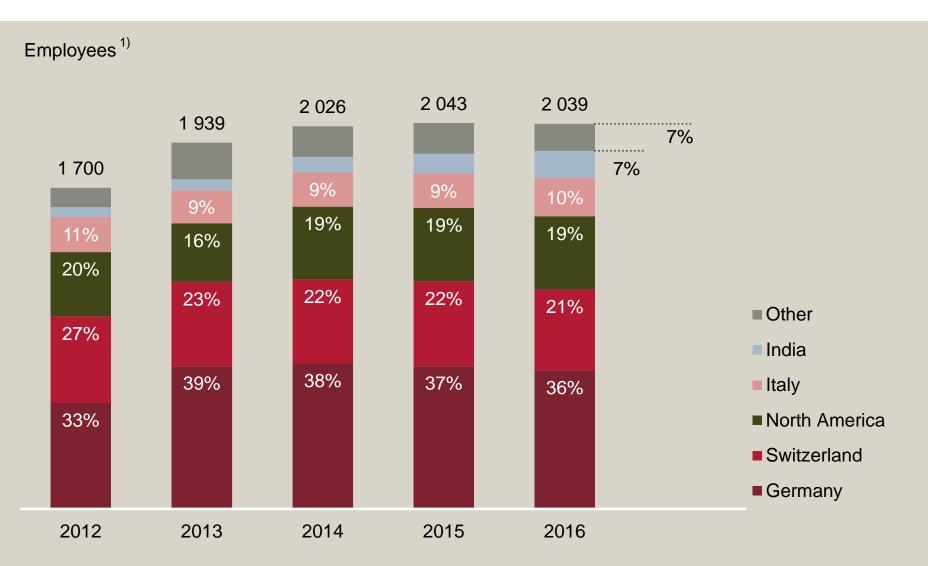


April 2017 - Group presentation

#### Bucher Hydraulics Net sales by region



#### Bucher Hydraulics Number of employees by region



<sup>1)</sup> Expressed in full time equivalents; average during year

### Bucher Hydraulics Market position



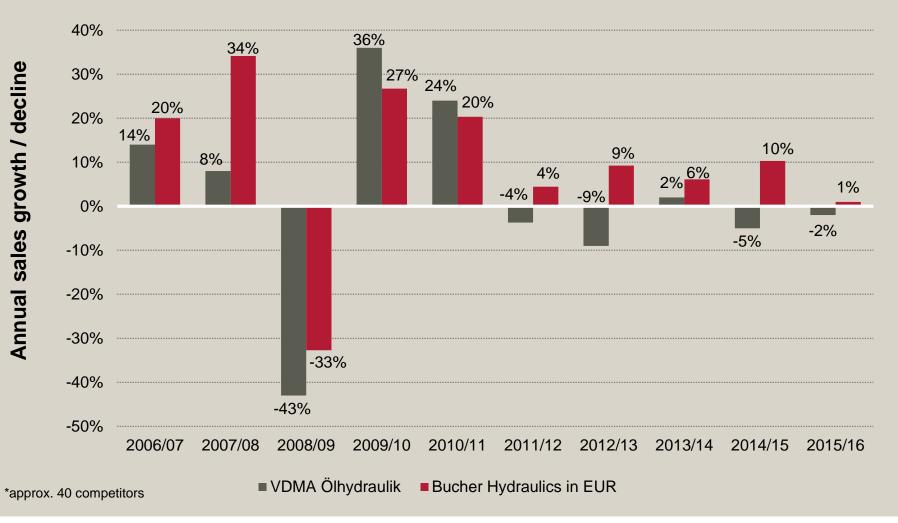
- Leading specialist in mobile and elevator hydraulics across Europe
- Presence strong in the USA and build up in Brazil, India and China
- Market share: 10% to 20% across Europe in specialised areas of hydraulic engineering
- Focus on customised drive solutions

#### Bucher Hydraulics Complete product range

	I	Pump	S			Valv	es	 		lotor ylind		ļ	Access	sorie	es	-	wer cks
Competitors	Pis- ton	Vane	Gear	Indu- strial (Cetop)	vo	Direc- tional- spool		Spe- cial	Gear	Pis- ton	Cylin- ders	tro-	Accu- mulat- ors		1 C	pact	
Bucher Hydraulics							ż										
Parker (USA)																	
Eaton (USA)																•	
Rexroth (DE)							•										
Danfoss (DK)							•										
Hydac (DE)																0	
HAWE (DE)							•								•		
Brevini Group (IT)																	
Interpump (IT)																	
Argo-Hytos (DE)																	
Moog (USA)																	
Concentric (SE)																	
Husco (USA)																	
Sun Hydraulics (USA)	)																
Hydraforce (USA)																	

#### **Bucher Hydraulics Market situation Hydraulics**

#### Comparison of Bucher Hydraulics with VDMA Ölhydraulik\* companies





# Bucher Hydraulics 2016 in brief

- Stagnating markets
  - Market segments in Europe at same low level as previous year, particularly in Germany
  - Absence of positive impetus in North America
  - Increasing price pressure
- Outperforms market
  - Outstanding operational performance with sales growth of 3%
  - Successful collaboration with customers in material handling as well as industrial and lift hydraulics
  - Agricultural machinery segment profits from serial orders in first half; second half marked by market decline
- EBIT margin increased by 0.4 of a percentage point to 11.9%.

### Bucher Hydraulics Outlook for 2017

- Continuation of the sound market development
- Slight growth in European market
- Opportunities in material handling in North America
- Growth impetus in China, India and Brazil market regions
- Positive impetus in construction and agricultural equipment
- For 2017: Modest sales growth and an EBIT margin in the same range as the previous year expected



#### **Bucher Emhart Glass Glass container manufacturing equipment**



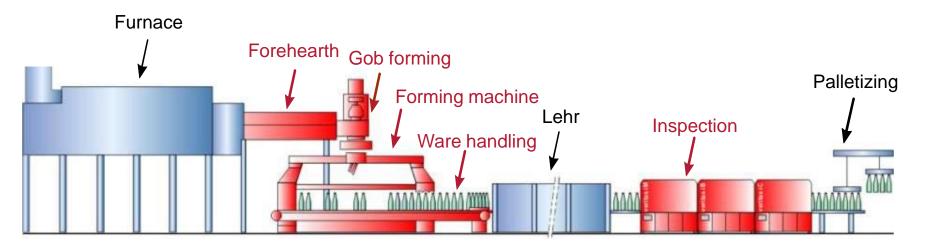
Gob forming

Glass-forming machine

Ware handling

Inspection

**BUCHER** 



Glass container manufacturing process

#### Bucher Emhart Glass Key figures

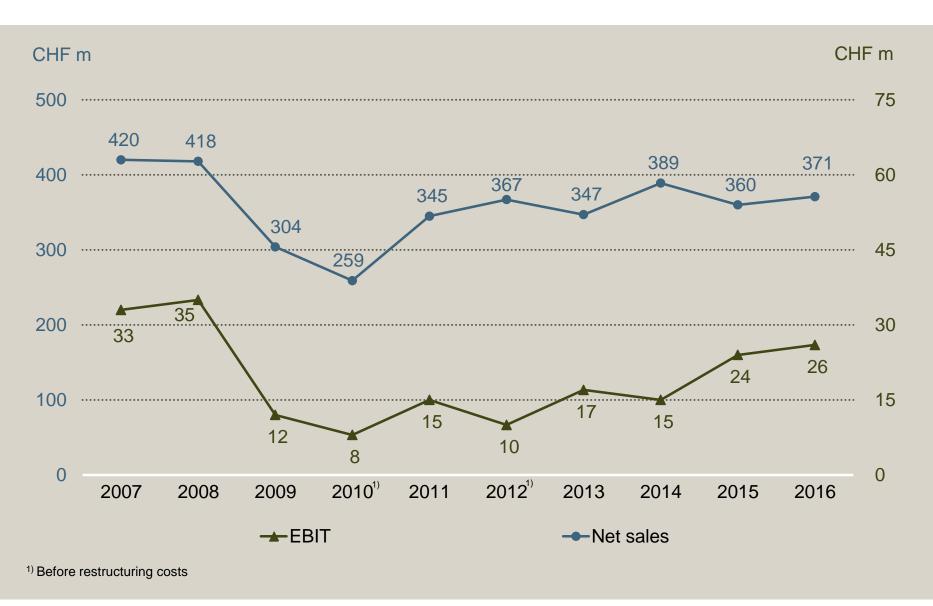
CHF million Full year			Chang	ge in
	2016	2015	%	<b>%</b> 1)
Order intake	351	400	-12.2	-12.8
Net sales	371	360	3.0	2.2
Order book	108	126	-14.6	-15.4
Operating profit (EBITDA) as % of net sales	39 10.5%	36 9.9%	9.3	
Operating profit (EBIT) as % of net sales	26 7.1%	24 6.6%	10.5	
Employees at 31 December	1 757	1 819	-3.4	
First quarter	2017	2016	%	% <sup>1)</sup>
Order intake	102	91	11.5	14.2
Net sales	69	71	-2.6	-0.3
Order book	139	149	-6.7	-4.4

<sup>1)</sup> Adjusted for currency effects

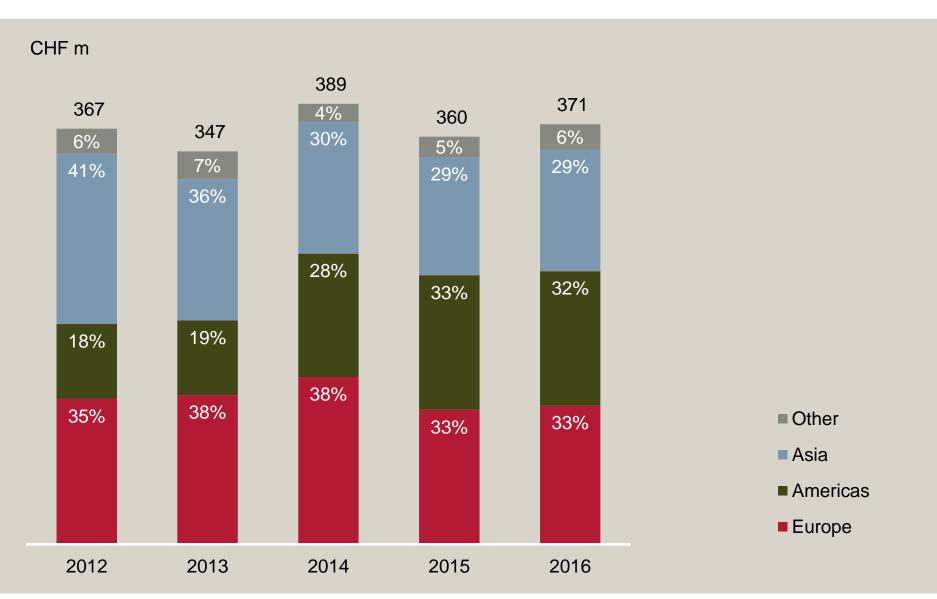
April 2017 - Group presentation



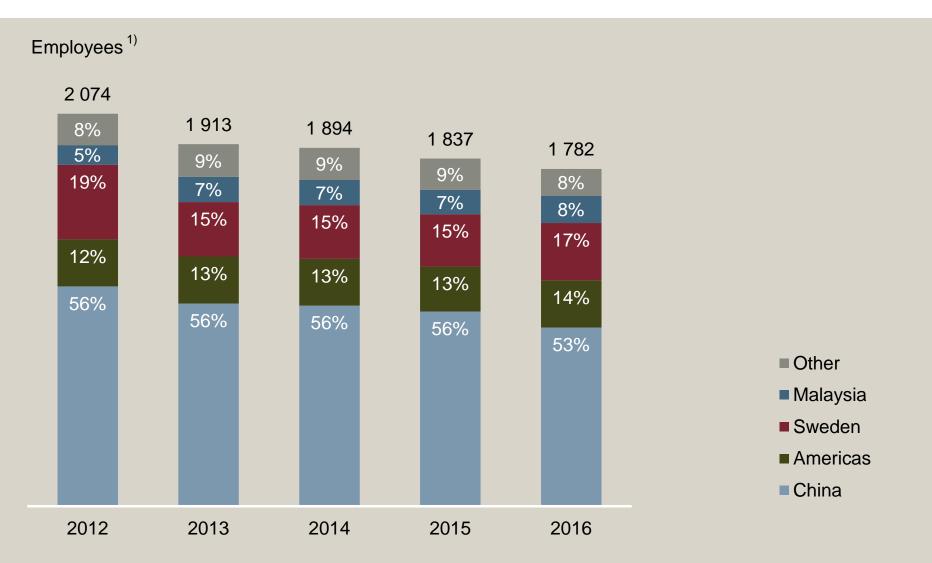
#### Bucher Emhart Glass Net sales and EBIT



#### Bucher Emhart Glass Net sales by region



#### Bucher Emhart Glass Number of employees by region



<sup>1)</sup> Expressed in full time equivalents; average during year



### Bucher Emhart Glass Market position

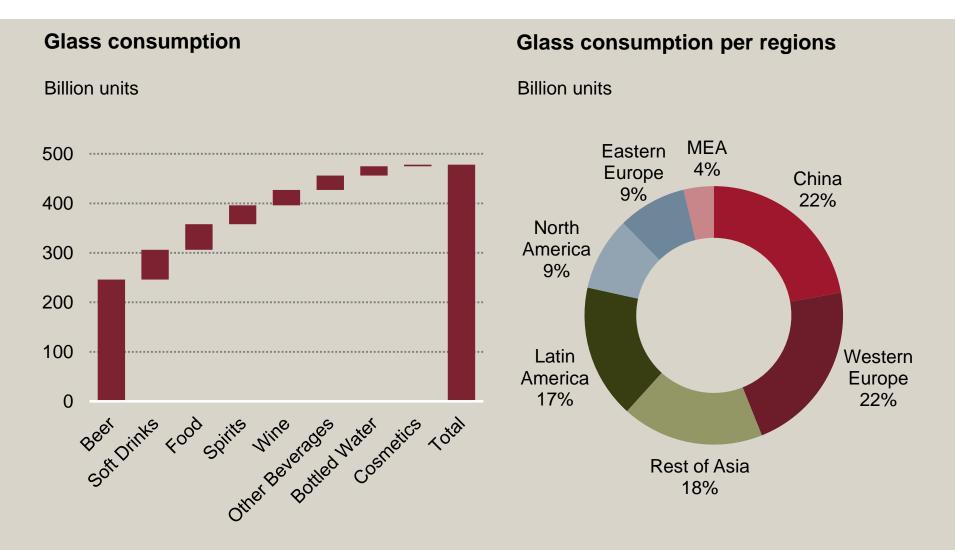
- World's leading supplier of machinery, equipment and services for glass container manufacturers
- Market share: 50% worldwide for glass forming machines and services; solid market position in inspection machines
- Global partnership with O-I (USA), the world's biggest manufacturer of glass containers

#### **Bucher Emhart Glass World's leading machinery manufacturer**

					Hot En	d			C	old En	ıd
Competitors				IS	formin	ig mac	hine				
	Refrac- tory	Fore- hearth	Feeder & shear	NIS	NIS BIS AIS IS		IS	Ware handling	 Inspec- tion	Palle- tizing	Wrap- ping
Bucher Emhart Glass	5										
Bottero (IT)											
Heye (DE)											
Sklostroj (CZ)											
GPS (DE)											
BDF (IT)											
Mitbewerber (CN)											
Tiama (FR)											
PSR (UK)											

#### Bucher Emhart Glass Glass consumption per capita





#### Source: Euromonitor International (2014)

# Bucher Emhart Glass 2016 in brief

- Market for glass-forming and inspection machinery stable overall, with regional differences:
  - Brisk project activity in Central America, above all Mexico
  - Western Europe remained stable, but practically no demand in Eastern Europe
  - Market decline of 40% overall in China since 2011
- Positive business performance
  - Lively demand for technologically advanced machinery
  - Positive development in spare parts business
  - Pleasing co-operation with O-I
- EBIT margin increased to 7.1% thanks to improved and sustainable cost efficiency
- Without taking into account the joint venture in China, the division achieved an operating profit margin of 9.0%; provision of CHF 2 million set aside for restructuring in Sanjin

#### Bucher Emhart Glass Outlook for 2017

- Stable demand for machinery for the glass container industry
- Further strengthening of the EBIT margin through continuous implementation of measures to improve efficiency
- Restructuring continues at joint venture in Sanjin, China
- For 2017: Sales on a par with previous year and better EBIT margin expected

#### **Bucher Specials**





Winemaking equipment



Fruit juice processing systems, beer filtration and drying equipment



Agricultural distributorship in Switzerland



Automation solutions

April 2017 - Group presentation

#### Bucher Specials Key figures

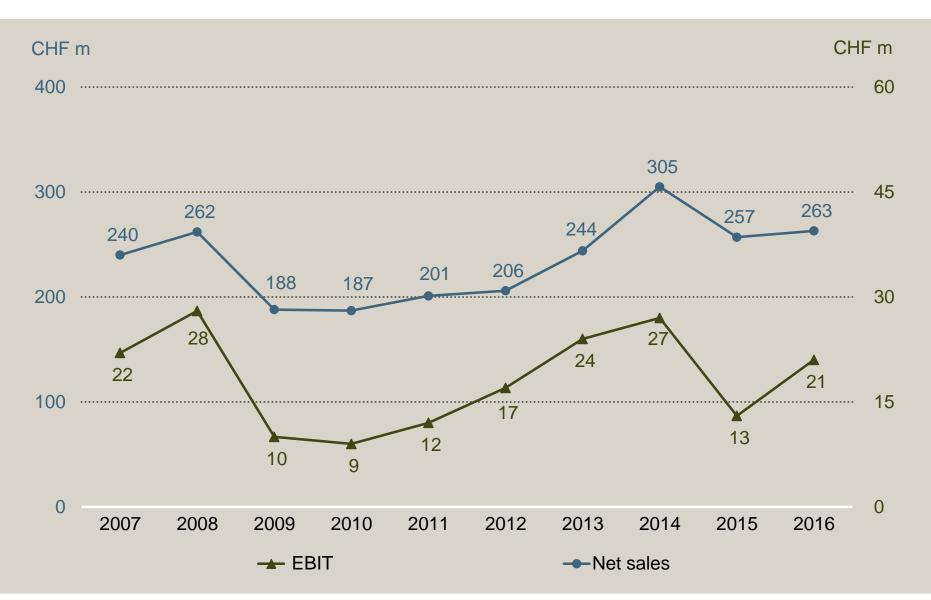
CHF million <b>Full year</b>			Chan	ge in
	2016	2015	%	<b>%</b> <sup>1)</sup>
Order intake	289	238	21.4	20.9
Net sales	263	257	2.4	1.9
Order book	76	51	50.1	49.8
Operating profit (EBITDA) as % of net sales	27 10.2%	20 7.7%		
Operating profit (EBIT) as % of net sales	21 8.0%	13 5.0%		
Employees at 31 December	817	802	1.9	
First quarter	2017	2016	%	% <sup>1)</sup>
Order intake	62	82	-23.9	-23.2
Net sales	53	53	-1.6	-0.9
Order book	86	80	7.4	8.3

<sup>1)</sup> Adjusted for currency effects

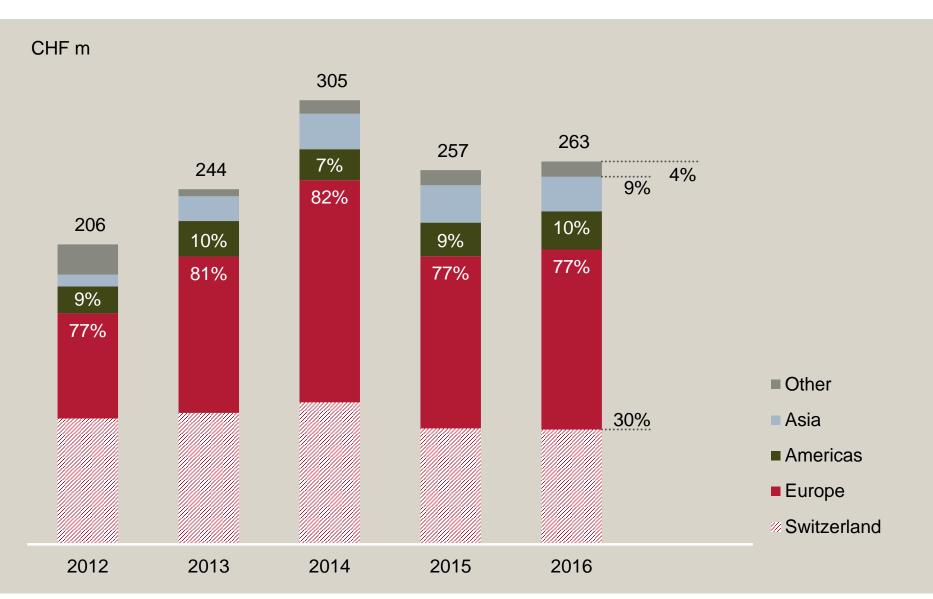
April 2017 - Group presentation

#### Bucher Specials Net sales and EBIT

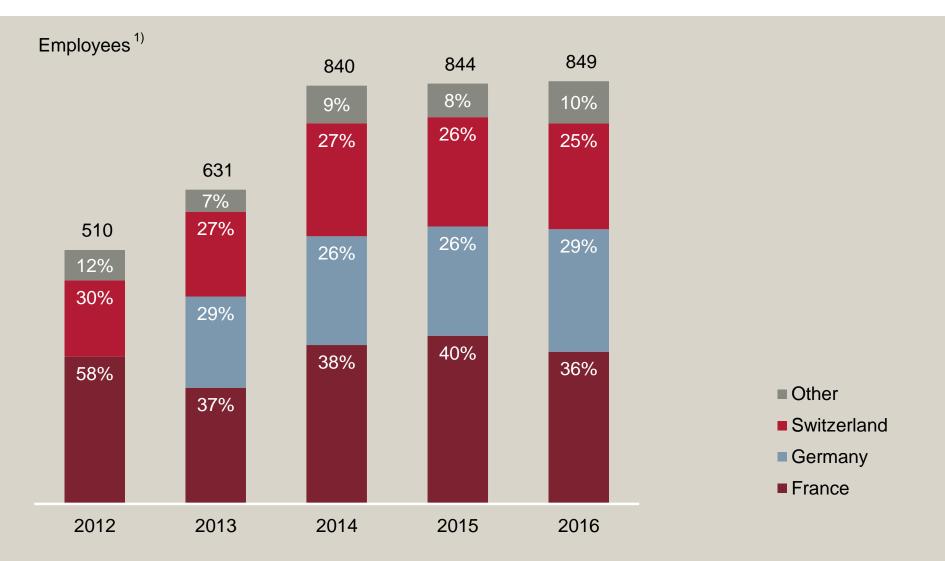




#### Bucher Specials Net sales by region



#### Bucher Specials Number of employees by region



<sup>1)</sup> Expressed in full time equivalents; average during year

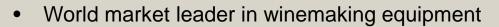
# Bucher Specials 2016 in brief

- Individual business segments with contrasting trends
  - Winemaking equipment slight improvement in business performance despite softening market
  - Project business in beverage technologies: Significant recovery in demand for systems for fruit juice processing and beer filtration
  - Dealership in agricultural machinery in Switzerland: Market position remains good despite decline in agriculture
  - Automation technology: Good performance and gratifying sales progress
- High order intake and modest sales growth as some of the projects will not be delivered until 2017
- With measures to increase sales and efficiency, the division increased the EBIT margin by three percentage points to 8.0%

### Bucher Specials Outlook for 2017

- Consistent demand in winemaking equipment
- Project business with beverage technologies expects sales growth thanks to solid order book at the end of 2016
- Slight decline in trade business with agricultural machinery in Switzerland as a result of weakness in agricultural machinery market
- Bucher remains committed to cooperating with the Swiss Competition Commission (COMCO) concerning the investigations at Bucher Landtechnik and is seeking to fully clarify the facts of the matter
- Positive development in automation technology
- For 2017: Bucher Specials expects an increase in sales and profitability for the year as a whole

### Bucher Vaslin World market leader in wine production



- Strong global distributor network
- Specialised production facilities in France and Chile
- Market share: 35% to 45% worldwide

Competitors	Reception	Crushing	Pressing	Fermentation	1	Filling
Bucher Vaslin						
Diemme (IT)						
Della/Toffola (IT)						
Pellenc/Pera (FR)						
Willmes (DE)						
Gai (IT)						

#### Bucher Unipektin World market leader in juice production

- World market leader in fruit, berry and vegetable juice processing equipment
- Market share: 35% to 50% worldwide
- Established product range in beer filtration and drying technologies for food

Competitors	Reception	Milling	Mash heating	Dejuicing	Pasteuri- sation	Filtration	Adsorp- tion	Evapo- ration
Bucher Unipektin								
Flottweg (DE)								
Bauer & Partners (PL)								
GEA Group (DE)								
Alfa Laval (SE)								
Schmidt-Bretten (DE)								
Bellmer (DE)								
Kaimi (CN)								

#### Bucher Landtechnik Market leader in Switzerland

- Distributorship for tractors (New Holland, Case, Styr), attachments (Kuhn) and farm loaders (Weidemann)
- Well-established with farmers and dealers thanks to professional dealer network and high service quality
- Market share: 20% to 30%

Competitors	Mowers	Hay an Tedders	d forage Rakes	Balers	Hedge cutters	Feed mixers	Tillage e driven	quipment non- driven	:	ders precision	Sprea- ders	Spray- ers	Trac- tors	Harvesters self - propelled	Wheel- loaders
Bucher Landtechnik	Kuhn	Kuhn	Kuhn	Kuhn	Kuhn	Kuhn	Kuhn	Kuhn	Kuhn	Kuhn		Kuhn	CNH		Weide- mann
Matra (John Deere)															
GVS (AGCO)	Krone	Krone	Krone	Krone			Rabe	Rabe	Rabe	Rabe			Fendt / MF/ Valtra	Fendt / MF / Krone	Bichon
Serco (Claas)									9						InTrac
Ott Landmaschinen	Kv	Kv	Κv	Kv		Kv	Amazone Kv	Amazone Kv	Amazone Kv		Amazone Rauch / Kv				
Pöttinger CH															

Kv = Kverneland

#### Jetter Market position in Europe

- High level of systems expertise in industrial and mobile automation technology
- Core competence in motion control, industry 4.0
- Market share: Around 3% in the specific market segments

Competitors		Field level	Control level	Diagnostic level	Enterprise level
Industrial automation	Sensors Actuators (amplifiers, moto field devices)		Control systems	HMI's and Visualization <sup>1)</sup>	Enterprise- and manufacturing control (MES)
Jetter					
Siemens (DT)					
Schneider (FR)					
Beckhoff (DT)					
B&R (AT)					
Mobile automation					
Jetter		Cooperation with Bucher Hydraulics			
ifm (DT)					
Moba (DT)					
Hischmann (DT)					



#### Group outlook for 2017

- Kuhn Group: Recovery in livestock bedding and feeding technology; costcontrol and efficiency measures improved EBIT margin
- **Bucher Municipal:** Stable demand; growth impetus in the USA; synergies from acquisitions; concentration of sweeper production and absence of one-off costs increase EBIT margin
- Bucher Hydraulics: Continuation of the sound market development. Positive impetus from construction, agricultural equipment and material handling markets
- Bucher Emhart Glass: Stable market overall; improved EBIT margin thanks to efficiency measures and restructuring in China
- **Bucher Specials:** Solid order book in beverage technologies and automation solutions has positive effect on sales and EBIT margin

### Overall, the Group expects a slight increase in sales and an improved EBIT margin



**Your Contacts:** 

Tel. +41 43 815 80 40 media@bucherindustries.com www.bucherindustries.com