

Bucher – since 1807 2014 business year

BUCHER











Kuhn Group Agricultural machinery

Tillage

- Seeding
- Fertilisation
- Spraying
- Landscape maintenance
- Hay and forage harvesting

Bucher Municipal Municipal vehicles

- Compact and truckmounted sweepers
- Refuse collection vehicles
- Salt spreaders
- Snow plough

Bucher Hydraulics Hydraulic systems

- Mobile and industrial hydraulics
- Pumps
- Motors
- Valves
- Cylinders
- Elevator drives

Bucher Emhart Glass Bucher Specials

- Glass-forming machinery
- Inspection machinery
- Transport and handling systems
- Integrated systems

- Glass container industry Individual businesses
 - Equipment for processing wine, fruit juice, beer, instant products, and for dewatering sewage sludge
 - Swiss distributorship for agricultural machinery
 - Control and automation technology

Employees: 5 200

Sales: CHF 1 260 million Sales: CHF 420 million Employees: 1 500

Sales: CHF 480 million Employees: 2 000

Sales: CHF 390 million Employees: 1 900

Sales: CHF 300 million Employees: 800

Number 1 market positions



Kuhn Group worldwide in forage harvesting

machinery and feed mixers

Bucher Municipal in Europe in sweepers

Bucher Hydraulics in Europe in special segments of mobile

hydraulics

Bucher Emhart Glass worldwide in glass container

manufacturing equipment

Bucher Specials worldwide in fruit juice and wine

production equipment

Main manufacturing sites worldwide





Group strategy



- Increase in company value (RONOA > WACC)
- Diversified group focused on mechanical and vehicle engineering
- Strengthening of existing operating segments
 - Continuous product innovation
 - Operational efficiency with flexible structures
 - Internal growth and targeted acquisitions
- Decentralised responsibility for products, markets and results: delegated to divisions
- Clear central functions
 - Strategy and operations reviews
 - Treasury, Controlling, Tax, Legal, Compliance, M&A, Investments, Communication
 - Management and remuneration systems
 - Bucher Management Training
- Solid balance sheet for long-term industrial independence

Medium-term earnings targets



EBIT-Marge	2010	2011	2012	2013	2014	targets
Kuhn Group	9.2	11.3	12.5	14.9	12.1	12
Bucher Municipal	7.3	7.0	9.3	8.6	7.7	8
Bucher Hydraulics	9.9	8.7	9.0	9.4	10.2	11
Bucher Emhart Glass	1.2 ¹⁾	4.5	0.31)	4.8	3.9	9
Bucher Specials	4.6	6.1	8.1	10.0	8.9	10
Bucher Industries	7.4	8.1	8.9	10.7	9.2	10

Group, divisions and independent businesses

				· · · · · · · · · · · · · · · · · · ·		
DONOA oftentou	40.4	47.0	47.0	40.0	45.0	. 40
RONOA after tax	12.4	17.0	17.0	19.3	15.8	>16

¹⁾ After restructuring costs of CHF 9 million in 2012 and CHF 5 million in 2010

Group at a glance, 2014



Downturn in market environment

- Falling cereal prices result in marked decline in demand for agricultural machinery,
 particularly in the arable segment; livestock farming continues to develop positively
- Market for municipal vehicles remains stable at a low level; weaker winter maintenance equipment business
- Encouraging growth for Bucher Hydraulics, particularly in North America
- Wide regional variations in glass-forming machinery; buoyant business with spare parts influenced by cooperation with O-I
- Good market conditions in equipment for making wine and processing fruit juice; decline in Swiss distributorship for agricultural machinery

Key figures

- All divisions except Kuhn Group contribute to sales growth of 4%
- EBIT of CHF 257 million about 10% below record value achieved in 2013, with EBIT margin of 9.2%
- Profit for the year of CHF 190 million only CHF 6 million below high level in 2013
- Continuing high return on equity of 16.7% and return on net operating assets after tax of 15.8%

Group at a glance, 2014 (continued)

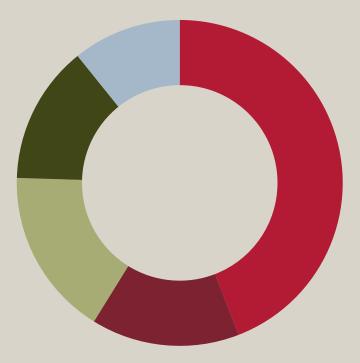


- Continuing improvement of infrastructure thanks to high investment
 - CHF 116 million for organic growth
 - CHF 66 million for acquisition of Kuhn-Montana manufacturer of self-propelled crop sprayers in Brazil
 - Equity holding in Jetter AG, Germany, increased to 96%
- Continuity in research and development: expenditure of CHF 102 million
- Solid financial situation
 - Net debt of CHF 85 million at end of 2014 equivalent to gearing of 7%
 - Increase in equity ratio from 44% to 46%
 - Still great financial scope for internal and external growth

Net sales by division 2014 / 2013

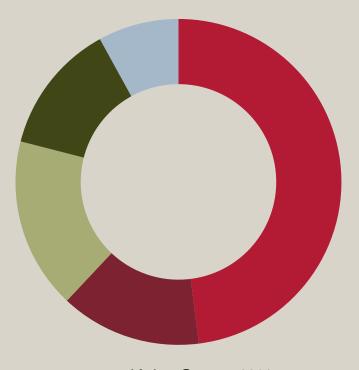


2014: CHF 2 806 million



- Kuhn Group 45%
- Bucher Municipal 15%
- Bucher Hydraulics 17%
- Bucher Emhart Glass 14%
- Bucher Specials 11%

2013: CHF 2 691 million

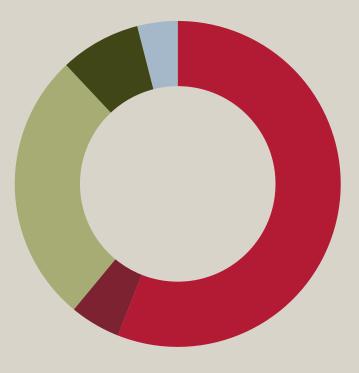


- Kuhn Group 48%
- Bucher Municipal 14%
- Bucher Hydraulics 17%
- Bucher Emhart Glass 13%
- Bucher Specials 8%

Net sales by region 2014 / 2013

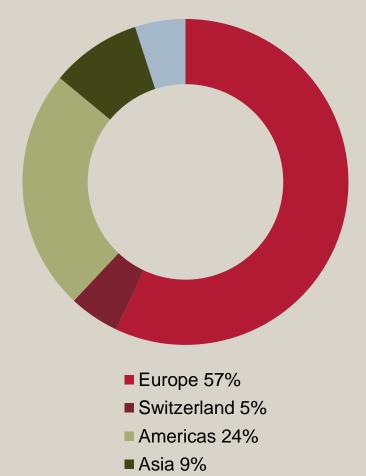


2014: CHF 2 806 million



- Europe 56%
- Switzerland 5%
- Americas 27%
- Asia 8%
- Other 4%

2013: CHF 2 691 million

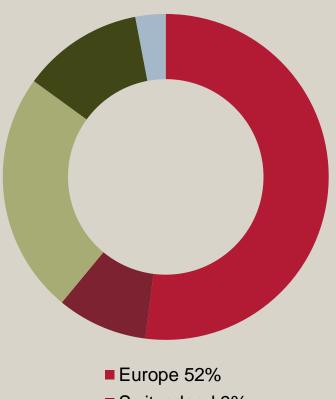


Other 5%

Number of employees by region 2014 / 2013

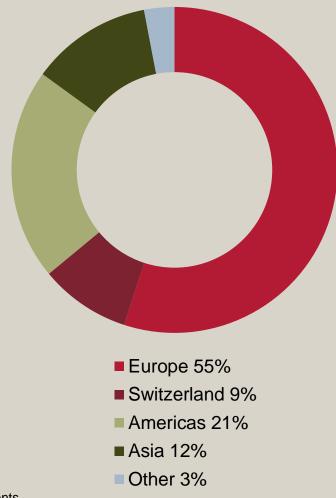


2014: 11 631 employees¹⁾



- Switzerland 9%
- Americas 24%
- Asia 12%
- Other 3%

2013: 10 788 employees¹⁾



¹⁾ Expressed in full time equivalents

Key figures



CHF million				Change in	
	2014	2013	%	% ¹⁾	% ²⁾
Order Intake	2 742	2 718	0.9	2.3	- 0.4
Net sales	2 806	2 691	4.3	5.8	2.7
Order book	789	850	- 7.2	- 6.2	- 6.4
Operating profit (EBITDA) as % of net sales	350 12.5	371 13.8	- 5.7		
Operating profit (EBIT) as % of net sales	257 9.2	287 10.7	- 10.4		
Profit for the year as % of net sales	190 6.8	196 7.3	- 3.3		
Employees at 31 December	11 554	10 916	5.8		1.2
Average employees during year	11 631	10 788	7.8		4.2

¹⁾ Adjusted for currency effects

²⁾ Adjusted for currency, acquisition and disposal effects

Investing in the future



CHF million	2014	2013	Change in %
Research and development costs	102	91	13
Capital expenditure	116	137	-15
Acquisitions	69	63	10

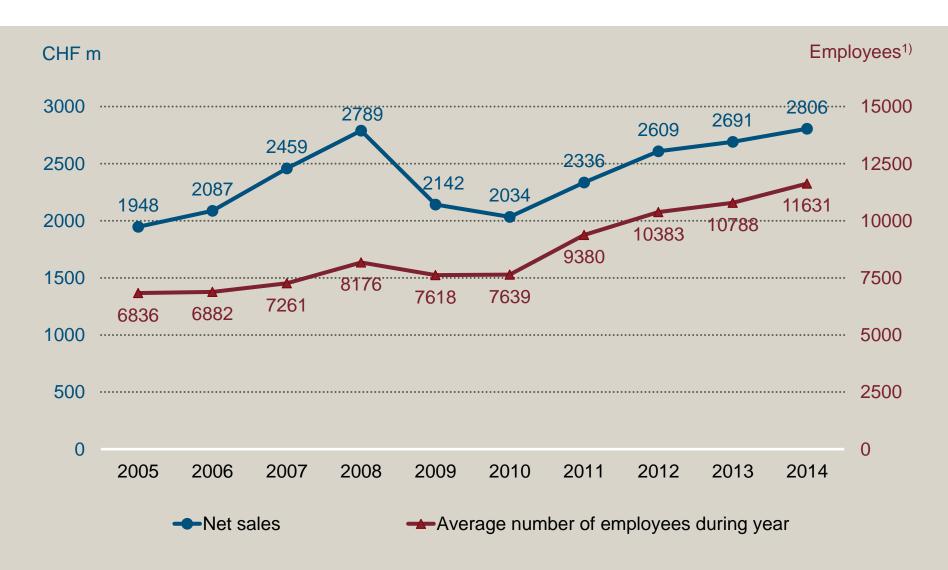
Results by division



CHF million	201	14	2013			
	EBIT	EBIT margin	EBIT	EBIT margin		
Kuhn Group	153	12.1%	191	14.9%		
Bucher Municipal	32	7.7%	33	8.6%		
Bucher Hydraulics	49	10.2%	42	9.4%		
Bucher Emhart Glass	15	3.9%	17	4.8%		
Bucher Specials	27	8.9%	24	10.0%		
Other/consolidation	-19		-20			
Bucher Industries	257	9.2%	287	10.7%		

Net sales and number of employees

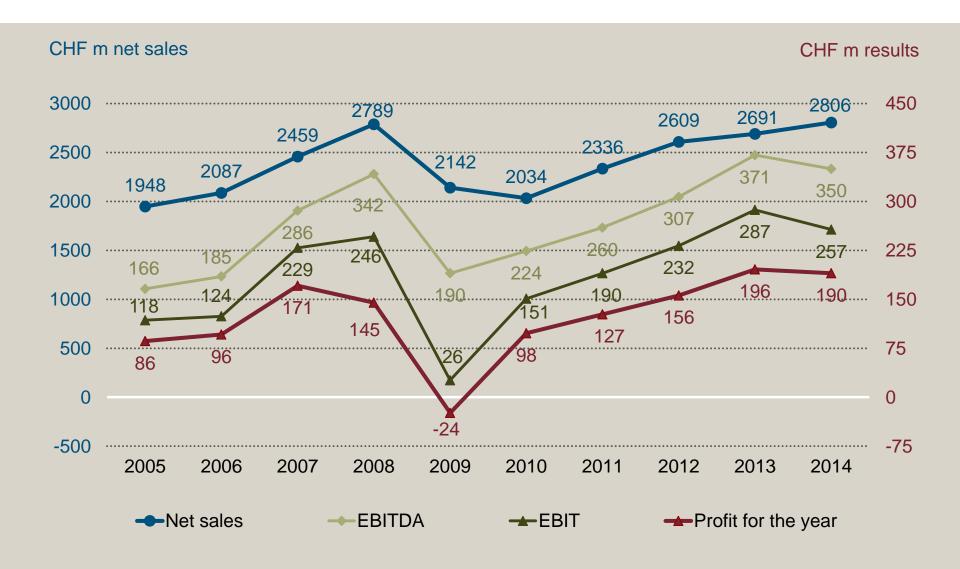




¹⁾ Expressed as full time equivalents

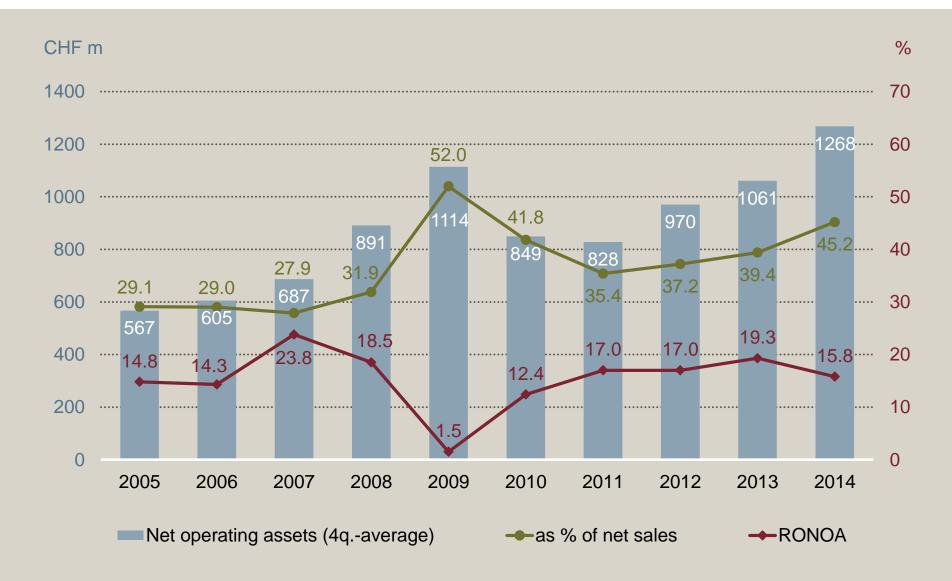
Net sales and results





Net operating assets (NOA) und RONOA after tax





Shareholders' equity and return on equity

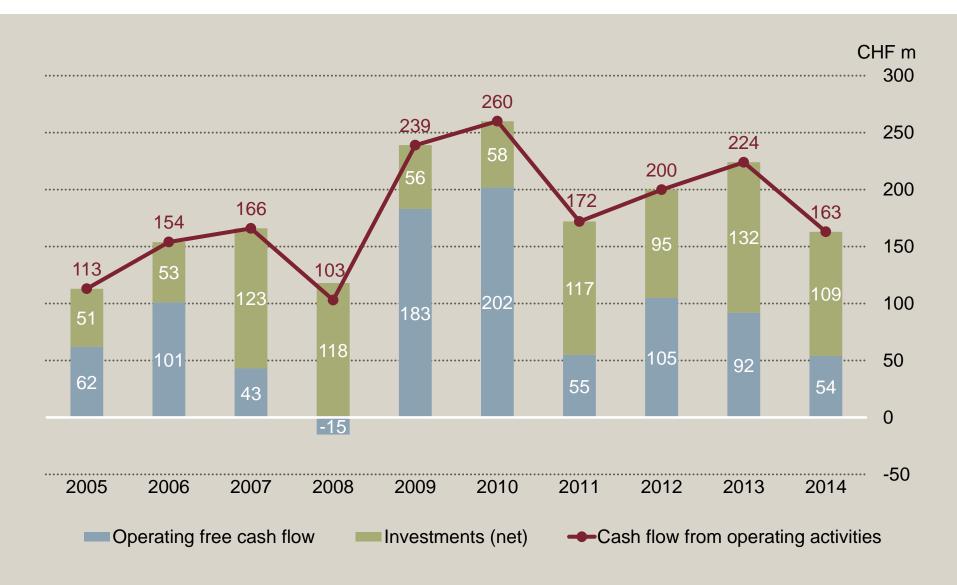




Impairment charges: 2008 CHF 39 million, 2009 CHF 86 million.

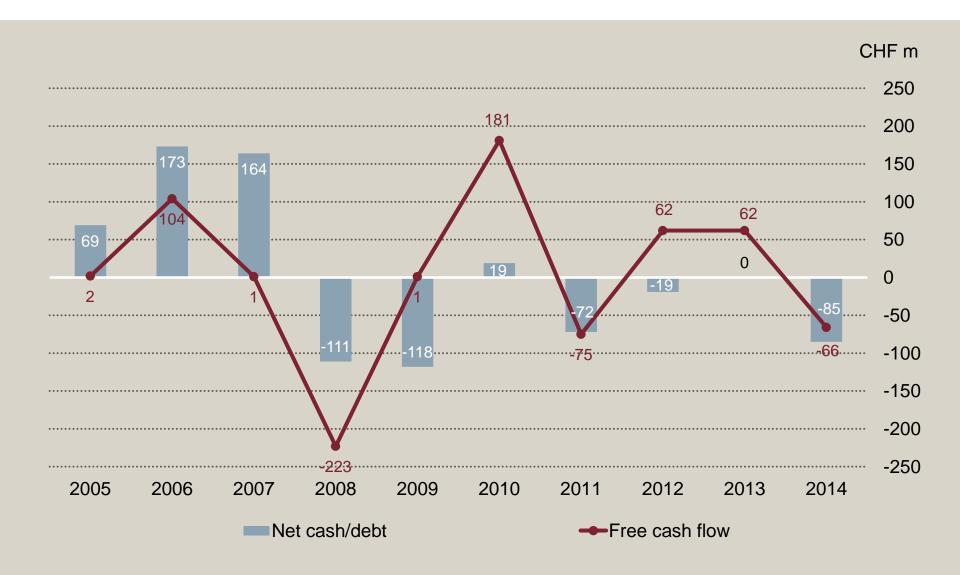
Operating free cash flow and investments Cash flow from operating activities





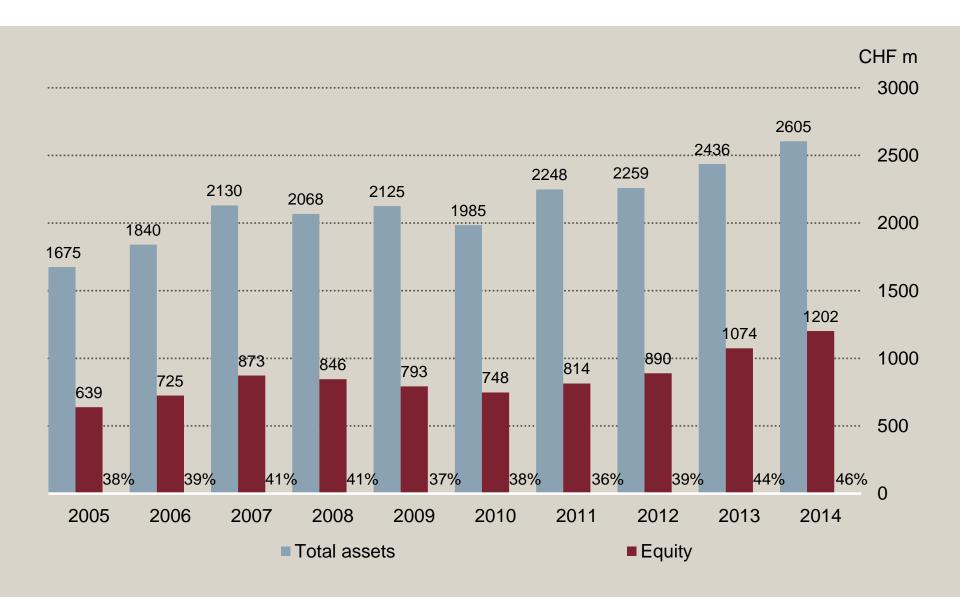
Net cash/debt and free cash flow





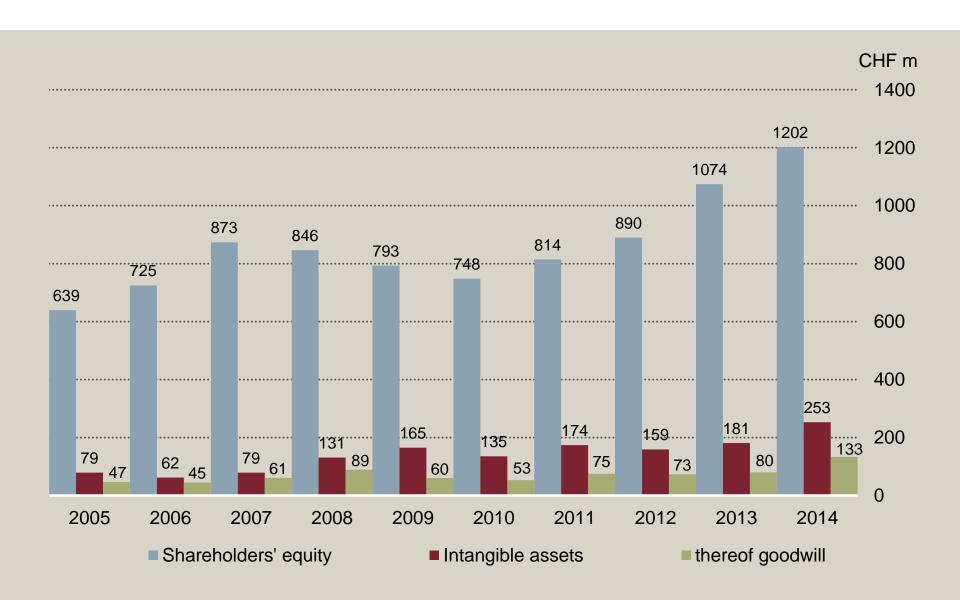
Total assets and equity





Shareholders' equity / Intangible assets





Group outlook for 2015



- No significant improvement in the economic environment
- The Group is expecting sales and operating profit in terms of local currencies to decrease year on year.
 - Kuhn Group expects a decline in sales and lower profitability
 - Bucher Municipal is reckoning with lower sales and a maintained profitability level
 - Bucher Hydraulics anticipates that it will maintain sales and sound profitability
 - Bucher Emhart Glass expects a modest increase in sales with significantly improved profitability
 - Bucher Specials is projecting a decrease in sales and operating profit
- The impact of currency effects on sales in CHF is expected to amount to 10% and on operating profit, including one-off effects, about 15%
- Operating profit margin for the year as a whole is likely to be below the value for the first half of the year

Kuhn Group Specialised agricultural machinery













Ploughing

Tillage

Seeding

Fertilisation

Manure spreaders



Spraying



Hay and forage harvesting



Feed storage



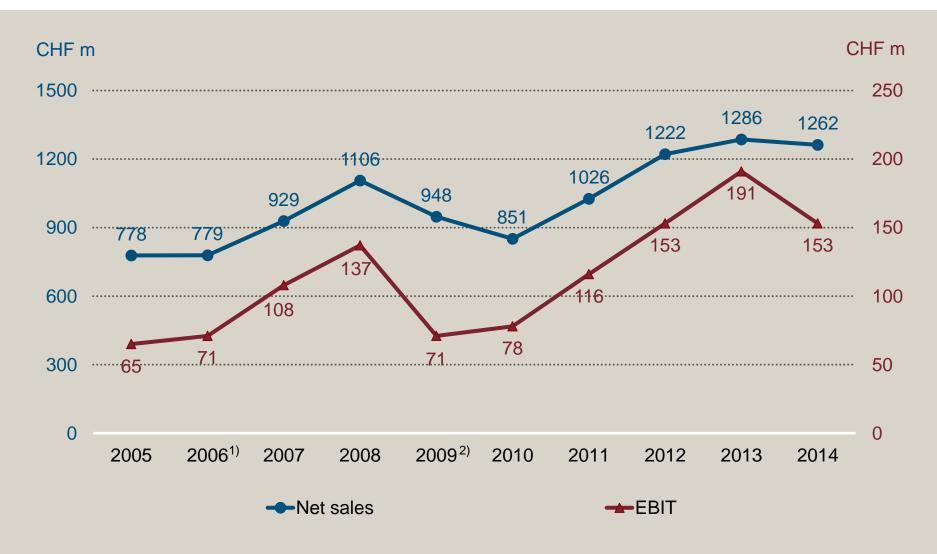
Bedding and feeding



Landscape maintenance

Kuhn Group Net sales and EBIT





¹⁾ Before restructuring costs

²⁾ Before impairment charges

Kuhn Group Net sales by region 2014 / 2013

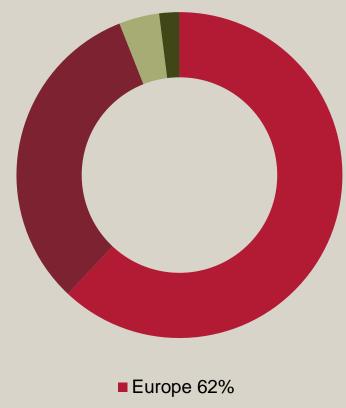


2014: CHF 1 262 million



- Europe 58%
- Americas 37%
- Asia 3%
- Other 2%

2013: CHF 1 286 million

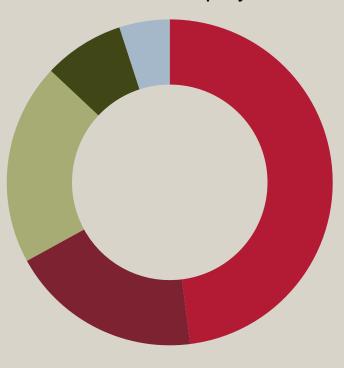


- Americas 32%
- Asia 4%
- Other 2%

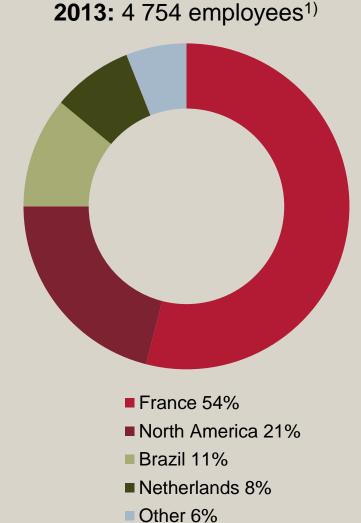
Kuhn Group Number of employees 2014 / 2013



2014: 5 227 employees¹⁾



- France 48%
- North America 19%
- Brazil 20%
- Netherlands 8%
- Other 5%



¹⁾ Expressed in full time equivalents

Kuhn Group Market position



- World's leading manufacturer of specialised tractor-related agricultural machinery under one brand
- Use of several distribution networks reduces dependence and increases potential for high market share
- Broad customer base and independence from large customers
- Specialist in hay and forage harvesting machinery, tillage machinery, seed drills, sprayers, feed mixers
- Market share: up to 30% or more worldwide depending on the product family
- Main competitors: Krone (DE), Claas (DE), Pöttinger (AT), Amazone (DE), Exel (FR), Lemken (DE), Horsch (DE), Kverneland (NO) and other German, French and Italian manufacturers

Kuhn Group Complete product range under one brand



Competitors		Hay a	nd forag	e	Hedge	Feed	Tillage	equipment	Se	eders	Sprea-	Spray-	Trac-	Harvesters
	mow- ers	tedders	rakes	balers	cutters	mixers	driven	non-driven	drilling	precision	ders	ers	tors	selfpropelled
Kuhn Group														
John Deere														
CNH														
AGCO														
Claas													Renault	
Krone														
Amazone														
Pöttinger														
Kubota/KVE				Gallignani									Kubota	
Exel / Hardi														
Lemken														
Horsch														
Väderstad														
Kongskilde														
Lely/Welder														
Sulky														
Monosem														

Kuhn Group World farm equipment market

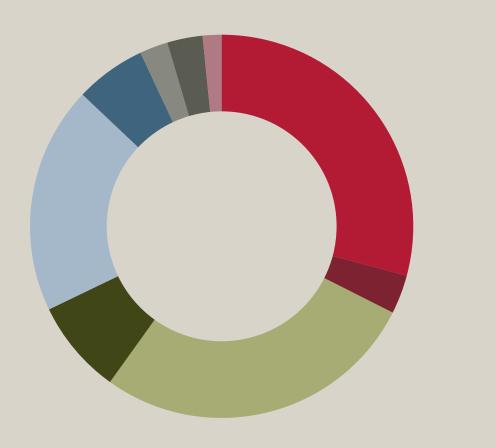


	Market in %
Farm tractors	29
Harvesting machinery	16
Hay and forage machinery	6
Tillage	6
Planting and seeding, crop protection, fertilizing machinery	10
Other farm equipment machinery, attachments and parts	33

Kuhn Group



World regional farm equipment market



- Europe 29%
- Central- and Eastern Europe 3%
- North America 28%
- Central- and South America 8%
- China 19%
- India 6%
- Japan 2%
- Africa and Middle East 3%
- Other 2%

Kuhn Group 2014 highlights



- Varying market trend
 - Negative impact on demand for agricultural machinery due to steep fall in cereal prices
 - Despite decrease in milk prices, dairy farmers' willingness to invest remains stable
 - Livestock farming remains buoyant, particularly in North America
- End of March 2014 acquisition of Montana, Brazil, specialists in self-propelled crop sprayers, and fertilising equipment
 - Strengthening of market position with large agricultural enterprises
 - Strengthening of local leadership through generalists and specialists
 - Necessary change of personnel in sales has short-term negative effect on sales performance
 - Confirmation of high product quality and high level of expertise of personnel
- Continuing high level of investments in infrastructure, growth and customer training
- Absence of positive one-off effects of previous year and change in product mix reduce operating profit margin to 12.1%

Kuhn Group Outlook for 2015



- Long-term outlook: positive and unchanged
- After several years of strong growth, the agricultural cycle is weakening
 - Arable farming is in sharp decline as a result of falling cereal prices
 - Milk and meat producers decline less
- Regional variations in market trends
 - Demand in the USA and Western Europe subdued, one of the reasons being the high volume of investment in recent years
 - The Ukraine and Russia are suffering seriously from the consequences of the political crisis and sanctions
 - Brazil is in a cyclical trough, which also affects the agricultural sector
- Sales in terms of local currencies are likely to fall, with lower profitability
- Translation into Swiss francs is having a marked effect on sales and operating profit

Bucher Municipal Sweepers and winter maintenance equipment











Compact sweepers

Truck-mounted sweepers







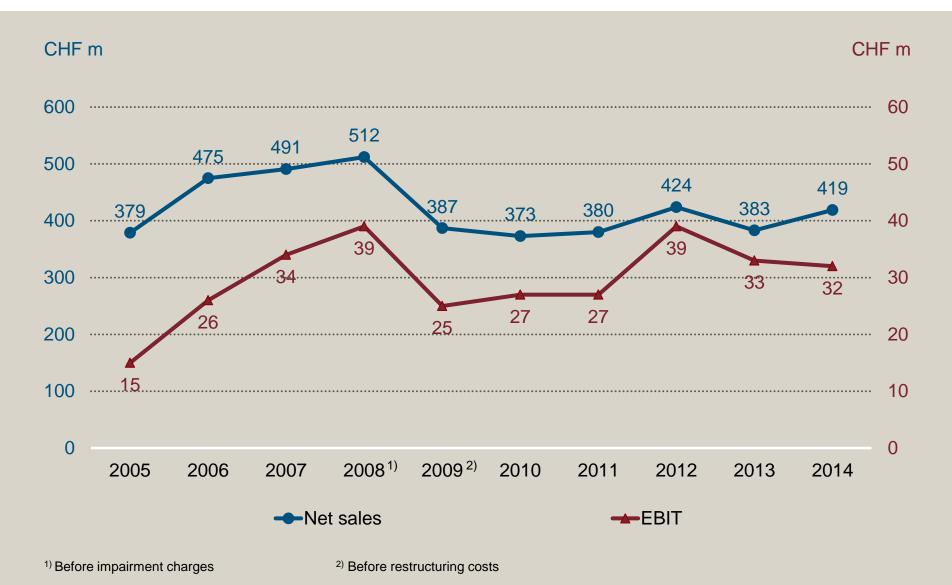


Spreaders

Refuse collection vehicles

Bucher Municipal Net sales and EBIT

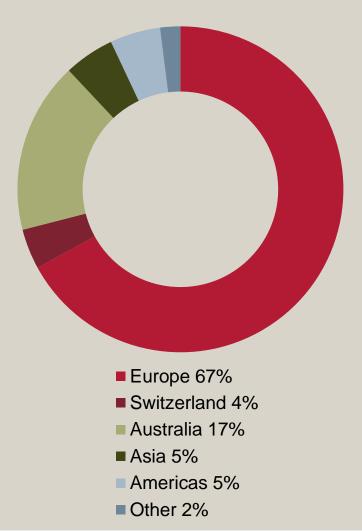




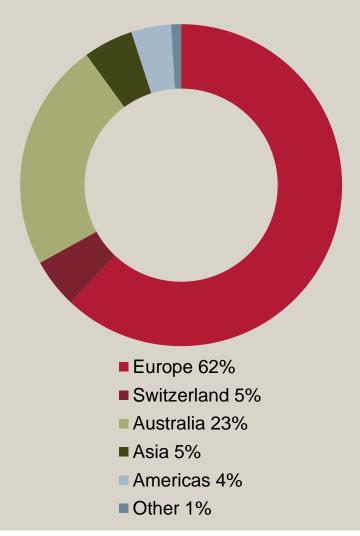
Bucher Municipal Net sales by region 2014 / 2013



2014: CHF 419 million



2013: CHF 383 million



Bucher Municipal Number of employees 2014 / 2013

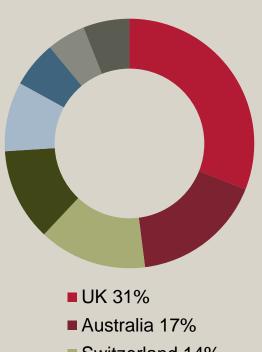


2014: 1 582 employees¹⁾



- UK 30%
- Australia 15%
- Latvia 14%
- Switzerland 13%
- Italy 9%
- Germany 6%
- Denmark 6%
- Other 7%

2013: 1 488 employees¹⁾



- Switzerland 14%
- Latvia 12%
- Italy 9%
- Germany 6%
- Denmark 5%
- Other 6%

¹⁾ Expressed in full time equivalents

Bucher Municipal Market position



Market leader in Europe and Australia

Market shares:	Europe	Australia
– Compact sweepers:	22%	48%
– Truck-mounted sweepers:	56%	77%
– Refuse collection vehicles:		50%
– Winter maintenance equipment:	28%	

- Complete product line for municipal applications in Europe
- Main competitors: Aebi-Schmidt (DE), Ravo (NL)*, Scarab (UK)*, Hako (DE), Boschung (CH), Faun (DE) and Elgin (USA)

^{*} Fayat Group

Bucher Municipal Complete product range



Competitors			Swee	epers		Specialised range	Spre	aders	
	1m ³	2m ³	4m ³	5m ³	6m ³	8m ³		mounted	towed
Bucher Municipal									
Aebi-Schmidt (DE)									
Boschung (CH)									
Hako (DE)									
Faun (DE)									
Fayat Group (FR) *									
Elgin (USA)									
Dulevo (DE)									
Brock (DE)									
Tennant (USA)									
Epoke (DK)									
Acometis (FR)									

^{*} Ravo, Scarab, Mathieu

Bucher Municipal 2014 highlights



- Overall stable demand on a low level in Europe
 - Several consecutive mild winters weaken demand in winter maintenance business
 - Maintenance of market share in established regions, increases in Russia
- In March 2014, major order worth CHF 53 million from city of Moscow
 - Smooth processing of order
 - Punctual delivery and punctual payment in full in business year
- Successful complete renewal of product range
 - Successful market launch in USA of newly developed mechanical sweepers
- Sale of two properties in the UK after consolidation of production at main site in Dorking, resulting in book profit of CHF 2 million
- Good return on investment thanks to systematic management of net operating assets

Bucher Municipal Outlook for 2015




- Demand in Europe and Australia continuing to stagnate
 - Stable market for sweepers, weakening refuse collection vehicles
 - Flat winter maintenance equipment business in Europe
- The new range of products can provide momentum
- Measures to mitigate the currency effect due to the strong Swiss franc: innovation, increased working hours, greater emphasis on purchasing in euros and US dollars, transfer of production and expansion in Latvia and Russia
- Marked decline in sales with a maintained profitability level expected

Bucher Hydraulics Customised drive systems

BUCHER



Agricultural machinery



Mining / tunnelling




Energy technology



Industry



Municipal vehicles



Lift gates



Construction equipment



Materials handling



Marine/offshore



Elevator technology



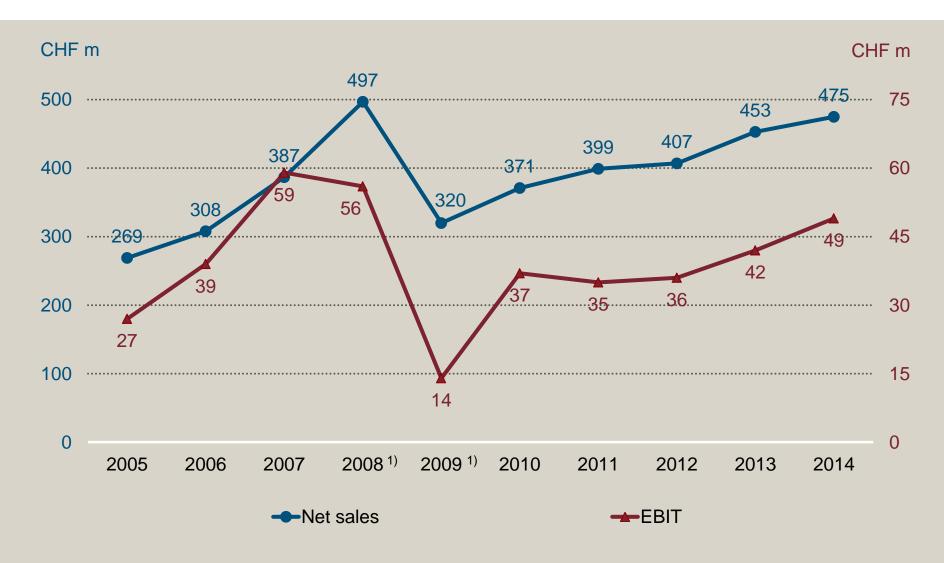
High-voltage switch gear



Dyna-Lift

Bucher Hydraulics Net sales and EBIT



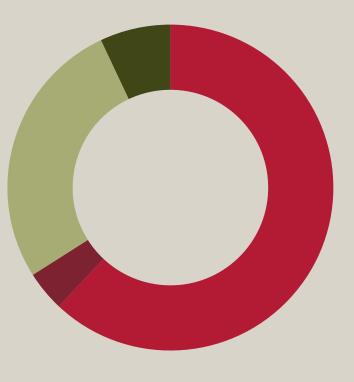


¹⁾ Before impairment charges

Bucher Hydraulics Net sales by region 2014 / 2013

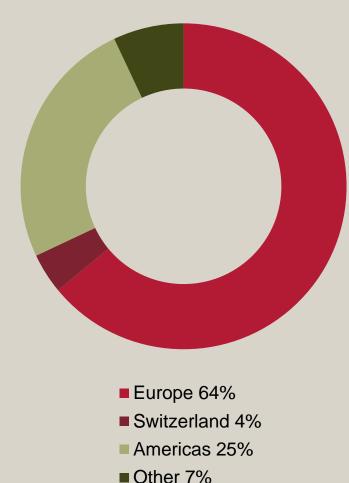


2014: CHF 475 million



- Europe 62%
- Switzerland 4%
- Americas 27%
- Other 7%

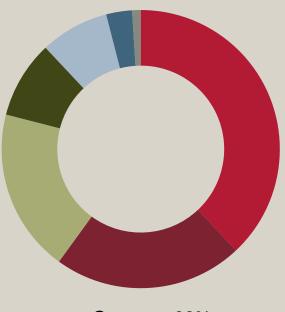
2013: CHF 453 million



Bucher Hydraulics Number of employees 2014 / 2013

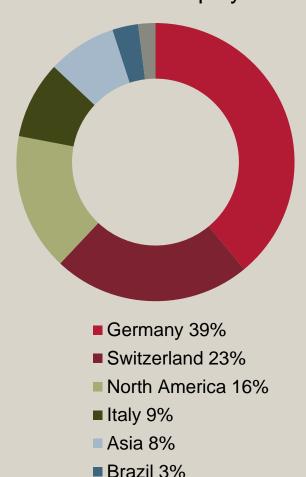


2014: 2 026 employees¹⁾



- Germany 38%
- Switzerland 22%
- North America 19%
- Italy 9%
- Asia 8%
- Brazil 3%
- Other 1%

2013: 1 939 employees¹⁾



Other 2%

¹⁾ Expressed in full time equivalents

Bucher Hydraulics Market position



- Leading specialist in mobile, industrial and elevator hydraulics across Europe
- Presence built up in the USA and Brazil
- Market share: 10% to 20% across Europe in specialised areas of hydraulic engineering
- Focus on customised drive solutions
- Main competitors: Bosch-Rexroth (DE), Sauer Danfoss (USA), Parker Hannifin (USA), Eaton Vickers (USA), Hydac (DE), Hawe (DE), Sun (USA), Husco (USA), Denison (USA), and a large number of further German, Italian and Chinese manufacturers

Bucher Hydraulics Complete product range

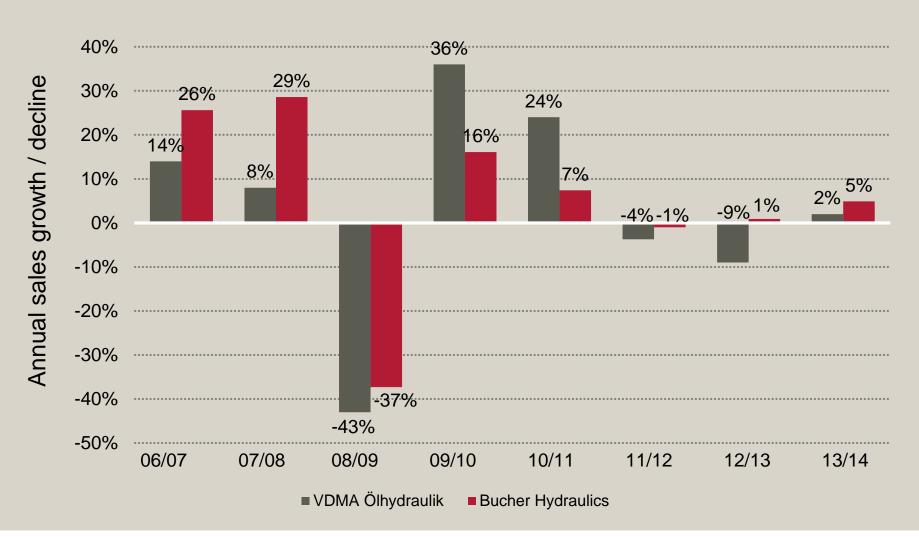


		Pump	S	Valves						Motors & cylinders			Accessories				Power packs	
Competitors	Pis- ton	Vane	Gear	1	vo	Direc- tional- spool		Mani- folds				Cylin- ders	tro-	Accu- mulat- ors			:	Con- trac- ting
Bucher Hydraulics																		
Parker (USA)																		
Eaton (USA)																		
Rexroth (DE)																		
Sauer Danfoss (DE)																		
Hydac (DE)																		
HAWE (DE)																		
Brevini Group (IT)																		
Walvoil (IT)																		
Argo-Hytos (DE)																		
Moog (USA)																		
Concentric (SE)																		
Husco (USA)																		
Sun Hydraulics (USA)																		
Hydraforce (USA)																		

Bucher Hydraulics Hydraulics market situation



Comparison of Bucher Hydraulics with VDMA Ölhydraulik (approx. 40 competitors)



Bucher Hydraulics 2014 highlights



- Varied market trends
 - Western Europe: positive in first half, weakening in second half; recovery in construction machinery, materials handling and industrial hydraulics
 - North America: continuing brisk demand, beginning of local series production in 2014 for globally active customers, transatlantic collaboration in engineering
 - China: further weakening and development in agricultural machinery segment still slow
- Slight decline in key market segment of agricultural machinery; offset by broad-based support in several market segments as well as serial orders
- Expansion of presence in Brazil hampered by sluggish economy
- Good operating performance with increase in sales, operating profit and EBIT margin

Bucher Hydraulics Outlook for 2015



- Business development in local currencies at a stable level overall
 - Europe: stable demand
 - North America: brisk demand and momentum from major serial orders continuing
 - China and Brazil: affected by sharp downturn
 - Materials handling and industrial hydraulics segments compensate for sharp downturn in agricultural machinery segment
- Package of measures at production plants in Switzerland ensure continuing good level of profitability
- Currency translation with adverse effect on sales; nevertheless, sound profitability expected to be sustained

Bucher Emhart Glass Glass container manufacturing equipment









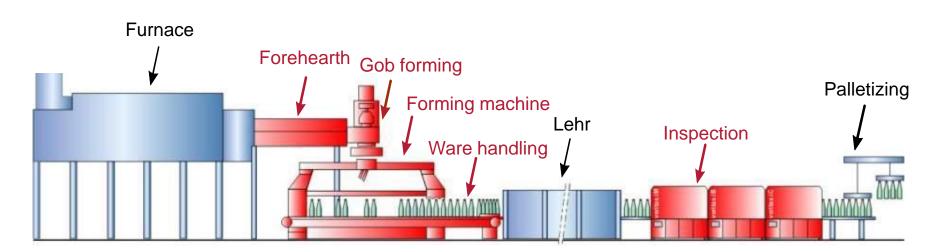


Gob forming

Glass-forming machine

Ware handling

Inspection



Glass container manufacturing process

Bucher Emhart Glass Net sales and EBIT



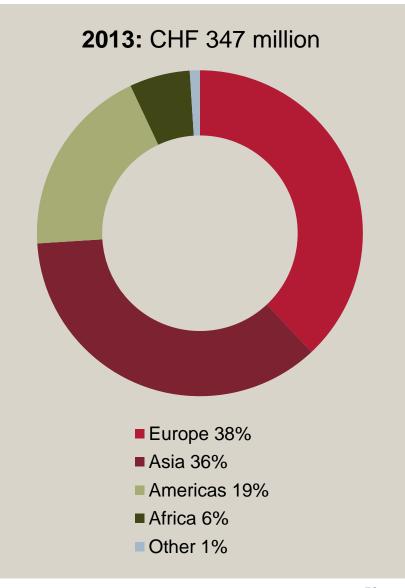


¹⁾ Before restructuring costs

Bucher Emhart Glass Net sales by region 2014 / 2013



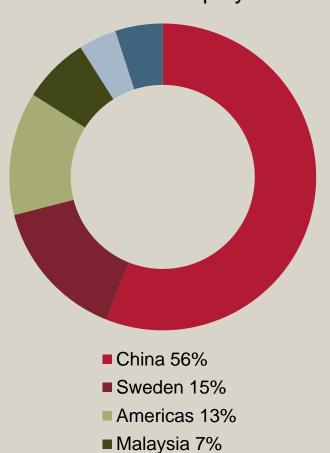
2014: CHF 389 million ■ Europe 38% ■ Asia 30% ■ Americas 28% ■ Africa 3% Other 1%



Bucher Emhart Glass Number of employees 2014 / 2013



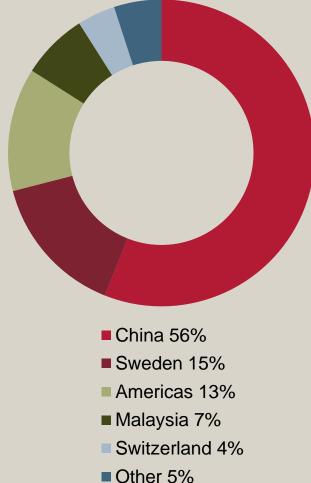
2014: 1 894 employees¹⁾



Switzerland 4%

Other 5%

2013: 1 913 employees¹⁾



¹⁾ Expressed in full time equivalents

Bucher Emhart Glass Market position



- World's leading supplier of machinery, equipment and services for glass container manufacturers
- Market share: 50% worldwide for glass forming machines and services; 25% worldwide for inspection systems
- Global partnership with O-I (USA), the world's biggest manufacturer of glass containers
- Main competitors: Heye International (DE), Verallia (FR), Bottero (IT), BDF (IT), for glass-forming machinery; Tiama (FR), Iris (FR) for inspection machinery



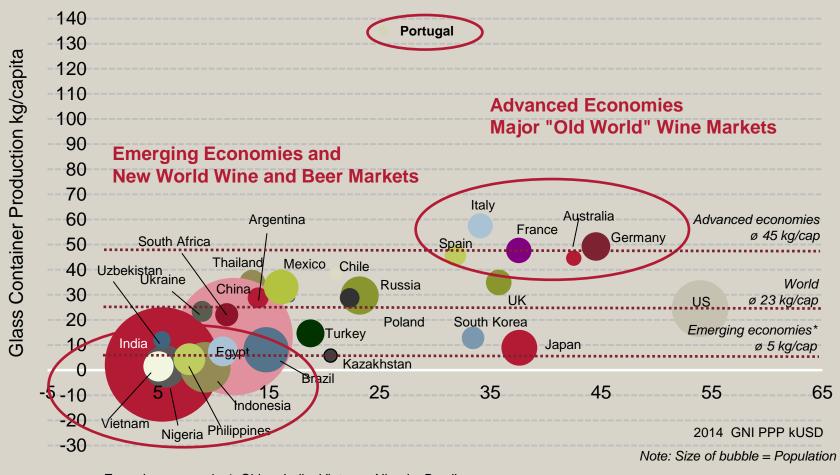


				Н	lot En	d					Cold E	nd
				IS	IS forming machine							
Competitors	Refrac- tory	Fore- hearth	Feeder & shear	NIS	BIS	AIS	IS	Ware handling	Lehr	Inspec- tion	Palle- tizing	Wrap- ping
Emhart Glass												
Bottero (IT)												
Heye (DE)												
Sklostroj (CZ)												
GPS (DE)												
BDF (IT)												
China competitors												
MSC & SGCC (FR)												
PSR (UK)												

Bucher Emhart Glass Glass consumption per capita



Emerging Markets show significant growth potential, while Advanced Markets benefit from established world wine and beer markets



Emerging economies*: China, India, Vietnam, Nigeria, Brazil

Bucher Emhart Glass



Hard glass production line installed at Vetropack Pöchlarn, Austria, since mid 2013

May 2013 Finalisation of installation

June 2013 Start of first production trials

October 2013 First stable production run of 0.33l bottle

• Up to end of 2014: Industrial optimisation

First quarter of 2015: Start of commercial production











Bucher Emhart Glass 2014 highlights



- Marked project-related fluctuations in capacity utilisation for new machinery
- Varied market development
 - Buoyant project business in Central and South America
 - Demand almost nil in Eastern Europe, subdued in China
 - Increased investment in maintenance and modernisation
 - Pleasing increase in spare parts and service business, particularly through O-I collaboration
- Optimisation of first commercial tempered glass production line at Vetropack
- Profitability improvement delayed by one year
 - Priority for customer projects absorbs capacity and delays transfer of many components and spare parts
 - High start-up costs for realignment and cooperation with O-I
 - Value adjustments on accounts receivable have negative impact on operating profit in 2014
- Overall, good market performance, but, for reasons given, operating profit margin still unsatisfactory

Bucher Emhart Glass Outlook for 2015



- Market environment expected to be comparable with that of last year
 - Business with new machinery remains volatile and renders it difficult to maintain a constant level of capacity utilisation
 - Strong parts and service business
 - Continuing weakness in Asia; in particular, hardly any momentum in China
- Control systems, spare parts and new machinery for O-I support growth
- Concentration on improvement of profitability and implementation of the agreed measures
- Modest increase in sales in terms of local currencies, with significantly improved operating profit margin
- Translation into Swiss francs results in marked decrease in sales, but has little influence on profitability

Bucher Specials





Winemaking equipment



Agricultural distributorship in Switzerland



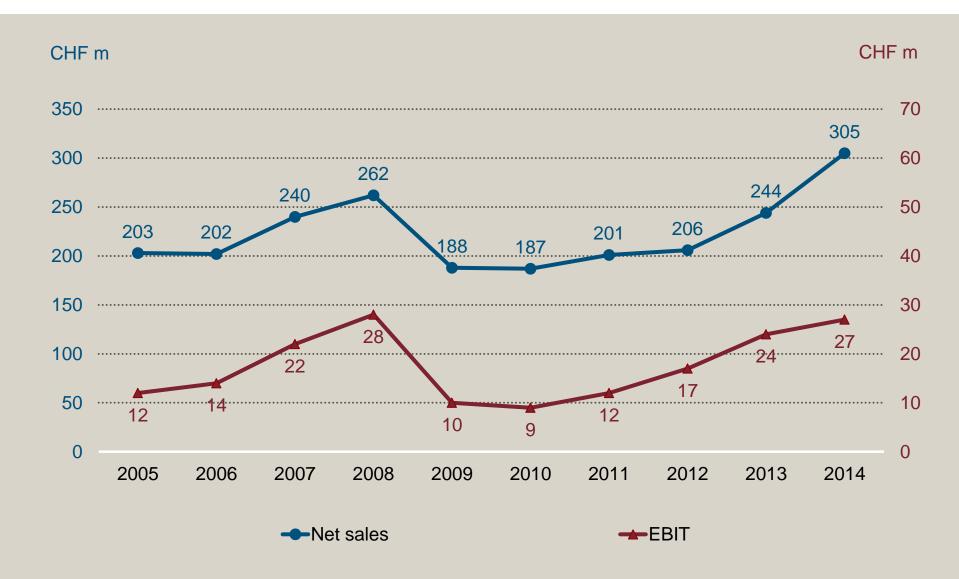
Fruit juice processing systems and drying equipment



Automation technology and control systems

Bucher Specials Net sales und EBIT

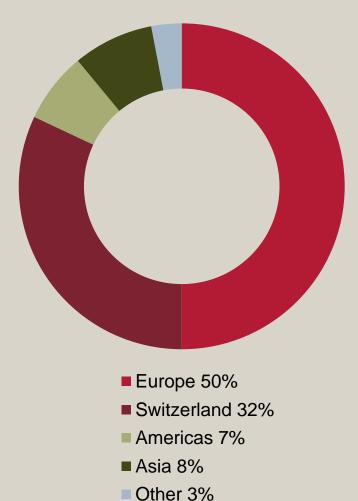




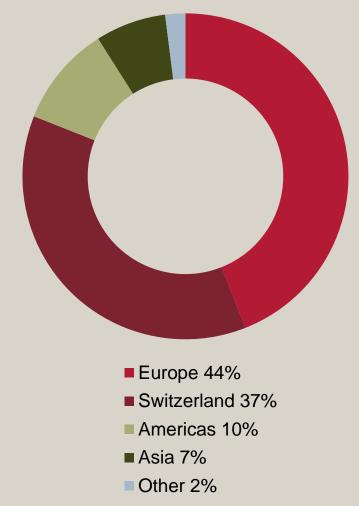
Bucher Specials Net sales by region 2014 / 2013



2014: CHF 305 million



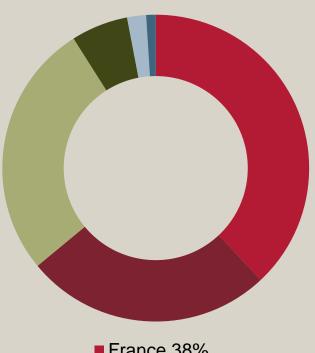
2013: CHF 244 million



Bucher Specials Number of employees 2014 / 2013

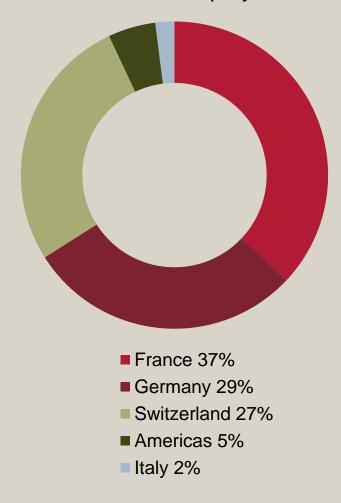


2014: 840 employees¹⁾



- France 38%
- Germany 26%
- Switzerland 27%
- Americas 6%
- Italy 2%
- Other 1%

2013: 631 employees¹⁾



¹⁾ Expressed in full time equivalents

Bucher Specials 2014 highlights



- Stable market environment overall
 - Marked upturn in demand for winemaking equipment
 - Positive performance in equipment for fruit juice processing, beer filtration, and dewatering sewage sludge
 - Downturn in demand at Swiss distributorship for agricultural machinery
 - Automation technology fully consolidated for the first time and return to profitability
- Numerous operational improvements
- Marked upturn in sales in all businesses except distributorship for agricultural machinery
- Operating profit up 11%

Bucher Specials Outlook for 2015



- Market outlook in local currencies:
 - Weakening demand for winemaking equipment expected
 - Slump in demand for beverage and environmental technology owing to delays in projects and keen competition
 - Positive demand trend at dealership in agricultural machinery in Switzerland, mainly because of price cuts through euro rebate
 - Jetter automation technology in line with expectations
- Operating profit greatly affected by one-off devaluation on balance sheet items as a result of currency effects and the slump in sales of beverage technologies
- Bucher Specials expects a drop in sales and operating profit and a marked,
 one-off deterioration in operating profit margin

Bucher Vaslin Market position



- World market leader in winemaking equipment
- Strong global distributor network
- Specialised production facilities in France and Chile
- Market share: 35% to 45% worldwide
- Main competitors: Pera (FR), Della Toffola (IT), Diemme (IT), Pellenc (FR) and further Italian and German manufacturers

Bucher Vaslin World market leader



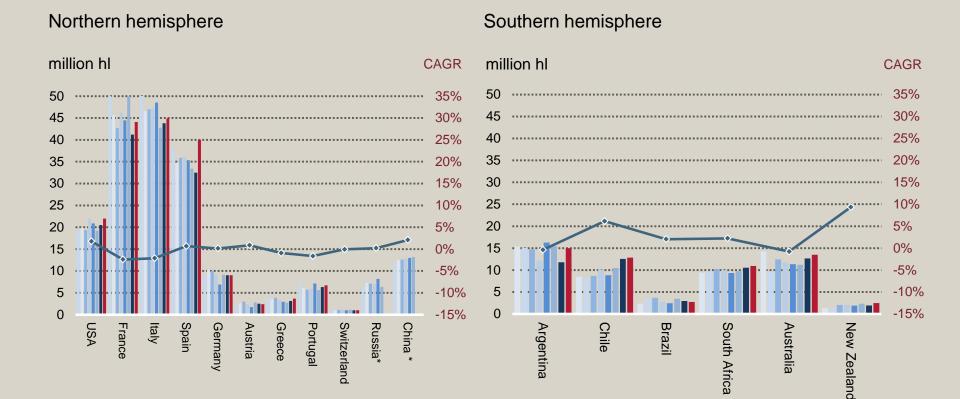
Wine production

Competitors	Reception	Crushing	Pressing	Fermentation	Filtration	Filling
Bucher Vaslin						
Diemme (IT)						
Della/Toffola (IT)						
Gai (IT)						
Willmes (DE)						
Velo (IT)	В	ankrupt	cy in 20	1 3		

Bucher Vaslin



Wine production



2006

Source: OIV, SAWIS

2007

2008

2009

2010

2011

prov. 2012

FC 2013

---- CAGR 06 - 13F

^{*} CAGR 2006 - 2011

Bucher Unipektin Market position



- World market leader in fruit, berry and vegetable juice processing equipment
- Market share: 35% to 50% worldwide
- Established product range for dewatering of municipal sewage and industrial sludges
- Main competitors: Flottweg (DE), GEA (DE), Alfa Laval (SE) und Andritz (AT)

Bucher Unipektin World market leader



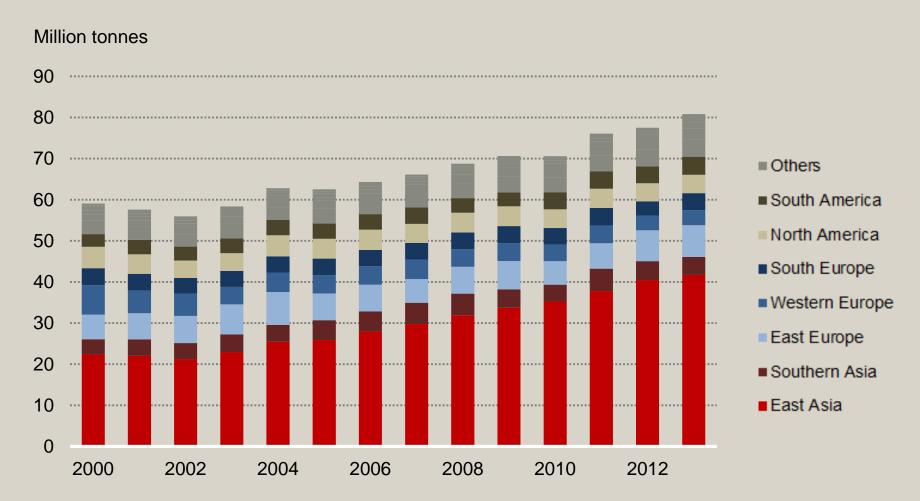
Juice production

Competitors	Reception	Milling	Mash heating	Dejuicing	Pasteuri- sation	Filtration	Adsorp- tion	Evapo- ration
Bucher Unipektin								
Flottweg (DE)								
Bauer & Partners (PL)								
GEA Group (DE)								
Alfa Laval (SE)								
Schmidt-Bretten (DE)								
Bellmer (DE)	<u>.</u>							
Kaimi (CN)								

Bucher Unipektin



Apple production



Bucher Landtechnik Market position (in Switzerland)



- Distributorship of tractors and agricultural machinery
- Well established among farmers and distributors
- Professional distributor network and high quality of service
- Wide range of tractors (New Holland, Case, Steyr), attachments (Kuhn Group) and wheel loaders (Weidemann)
- Market share: 20% to 30%
- Main competitors
 - Tractors: John Deere, AGCO, SDF, Claas
 - Attachments: Pöttinger, Kverneland, Amazone, Lemken, Rabe, Krone, Fella

Bucher Landtechnik Market leader in Switzerland



Competitors	Mowers	Hay an Tedders	d forage Rakes	Balers	Hedge cutters	Feed mixers	Tillage e driven	quipment non- driven		eders precision	Sprea- ders	Spray- ers	Trac- tors	Harvesters self - propelled	Wheel- loaders
Bucher Landtechnik	Kuhn	Kuhn	Kuhn	Kuhn	Kuhn	Kuhn	Kuhn	Kuhn	Kuhn	Kuhn		Kuhn	CNH		Weide- mann
Matra (John Deere)															
GVS (AGCO)	Krone	Krone	Krone	Krone			Rabe	Rabe	Rabe	Rabe			Fendt / MF/ Valtra	Fendt / MF / Krone	Bichon
Serco (Claas)															InTrac
Ott Landmaschinen	Kv	Kv	Kv	Kv		Kv	Amazone Kv	Amazone Kv	Amazone Kv	1	Amazone Rauch / Kv				
Pöttinger CH															
Fella CH															
Grunderco					Rousseau									CNH	
Lemken CH															

Kv = Kverneland

Jetter Automation technology

BUCHER

Industrial automation

- Glass container production
- Window manufacturing
- Filling systems
- Packaging systems
- Assembly / handling systems









Mobile automation

- Agricultural machinery
- Municipal vehicles









BUCHER

