First quarter 2022



Investor relations handout – spring 2022 Public





Contents

Bucher at a glance	3
Group: financial review	12 13
PerformanceInvested capital	16
 Financing and risk management 	24
Divisions: our activities	27
- Kuhn Group	28
- Bucher Municipal	36
- Bucher Hydraulics	42
 Bucher Emhart Glass 	48
 Bucher Specials 	54
Outlook and trends	59





Bucher at a glance

Long-term orientation considering all stakeholders

Our contribution to a safe, healthy and sustainable living environment

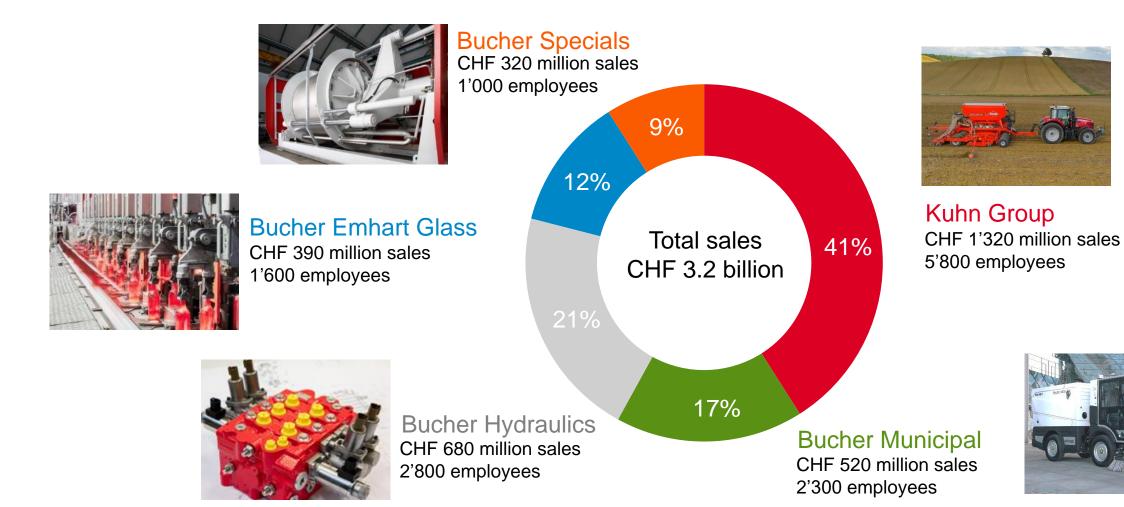


Our mission is to...

... develop and manufacture economical, state-of-the-art and environmentally sustainable machinery and drive systems,

... while protecting our environment and doing business with integrity and fair conduct.

Sales by division 2021





International Group



Leader in selected markets



Kuhn Group

World market leader in forage harvesting machinery and feed mixers



Bucher Municipal

European market leader in sweepers



Bucher Hydraulics

World market leader in hydraulic power packs



Bucher Emhart Glass

World market leader in glass container manufacturing equipment



Bucher Specials

World market leader in fruit juice and winemaking equipment

Bucher at a glance

Key facts 2021

Financials

CHF 3.2 billion sales 11.1% EBIT margin

Employees

13'600 locally hired, highly skilled

Global presence

> 50 production sites on 5 continents

Origins


founded in 1807 headquartered in Switzerland

Ownership

listed on SIX Swiss Exchange founding family holding 35%



Our principles and values



Management principles

- Decentralised responsibility, strong alignment with markets
- Centrally coordinated with lean corporate centre structure
- Leadership by strategic and financial planning and talent management

Common values

- Long-term orientation
- Sustainable economic value creation for all stakeholders



Sustainability strategy

Objectives









Customers

- Keep customers happy
- Develop innovative products and optimal solutions
- Ensure customer health and safety practices and procedures

Employees

- Be an attractive employer and offer internal career opportunities
- Develop employees by offering training
- Safeguard health and safety at work
- Foster a diverse and inclusive culture

Environment

- Develop new machinery and equipment that enable customers to improve their environmental sustainability
- Reduce CO₂ emissions in production

Compliance

 Do business with integrity and professionalism and conduct ourselves fairly towards customers, colleagues, business partners, competitors and authorities



Our goals



Develop continuously

- Technological leadership for a strong market position
- Long-term customer relationships with superior support
- Reduction of ecological footprint
- Passionate and dedicated employees
- Profitable growth, return on net operating assets
 (RONOA) > 20%, sound balance sheet

Strengthen our divisions

- Innovation and market penetration for organic growth
- Acquiring complementary businesses





Group: financial review

Key figures

Performance

CHFm					Change in
First quarter	2022	2021	%	% ¹⁾	%2)
Order intake	980	906	8.2	10.6	9.3
Net sales	830	733	13.2	15.8	14.7
Order book	1'925 ³⁾	1'263	52.4	55.7	53.8
Number of employees at closing date	14'027	13'388	4.8		4.3
Full year	2021	2020	%	% ¹⁾	% ²⁾
Order book	1'873	1'081	73.2	73.5	71.3
Net sales	3'176	2'741	15.9	15.9	14.2
Operating profit (EBIT) % of net sales	352 11.1%	204 7.4%	72.4		

¹⁾ Adjusted for currency effects



²⁾ Adjusted for currency and acquisition effects

³⁾ Excluding cancelled orders of CHF 57 million in connection with Russia and Ukraine

Key figures

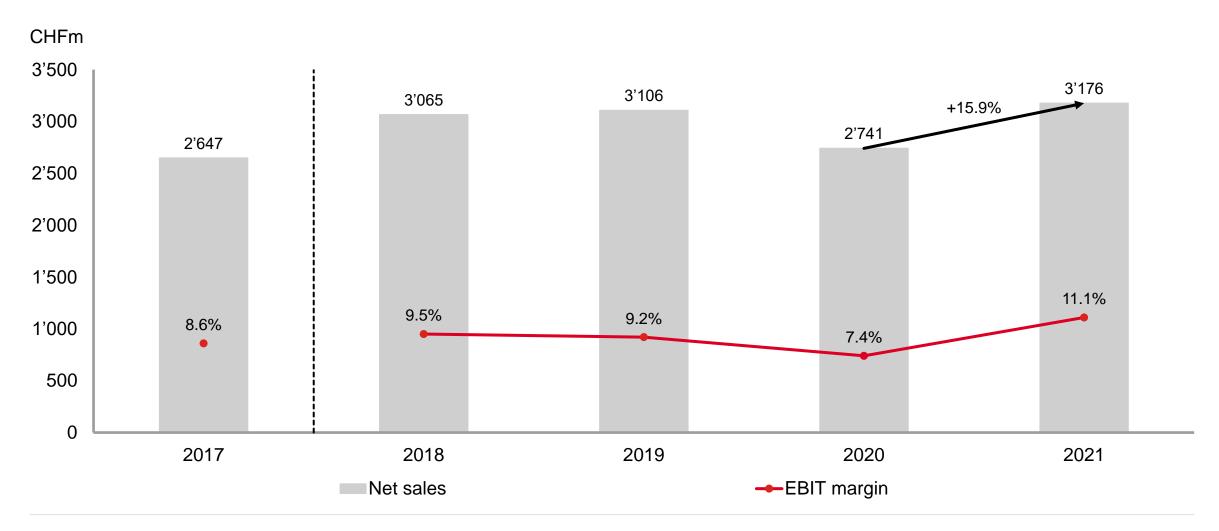
Performance

CHFm			Change
Full year	2021	2020	%
Profit for the year % of net sales	269 8.5%	152 5.5%	77.2
Earnings per share in CHF	25.96	14.71	76.5
Capital expenditure	74	72	1.8
Operating free cash flow	271	313	-13.5
Net cash/debt	551	404	36.4
Equity % of total assets (equity ratio)	1'533 55.4%	1'391 57.2%	10.2
Net operating assets (NOA) average Return (RONOA) after tax %	1'052 25.6%	1'151 13.5%	-8.6



Strong increase in sales and profitability

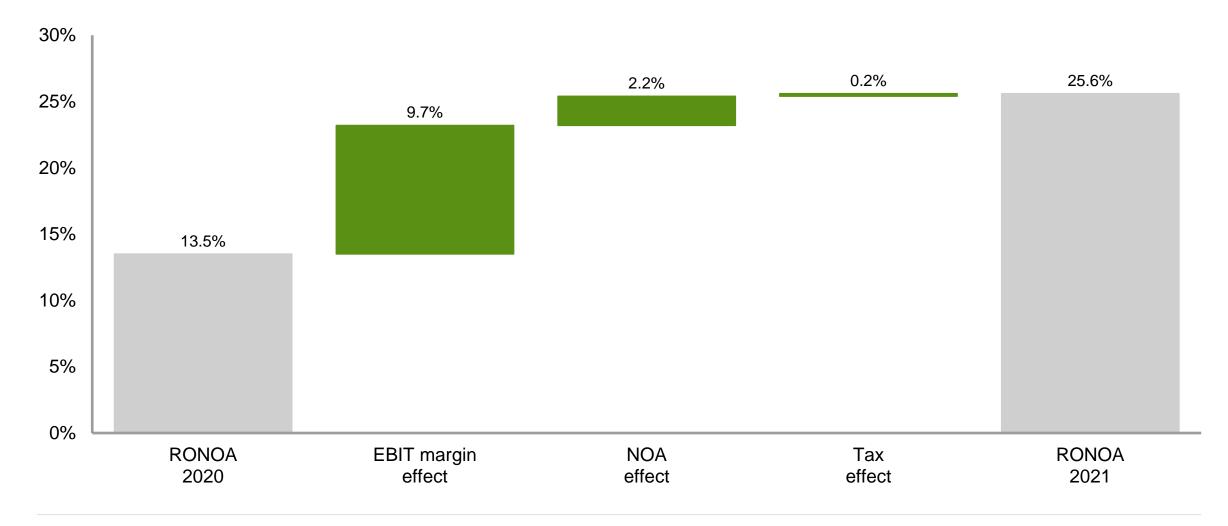
Performance: Net sales and EBIT margin





RONOA continues to exceed the cost of capital

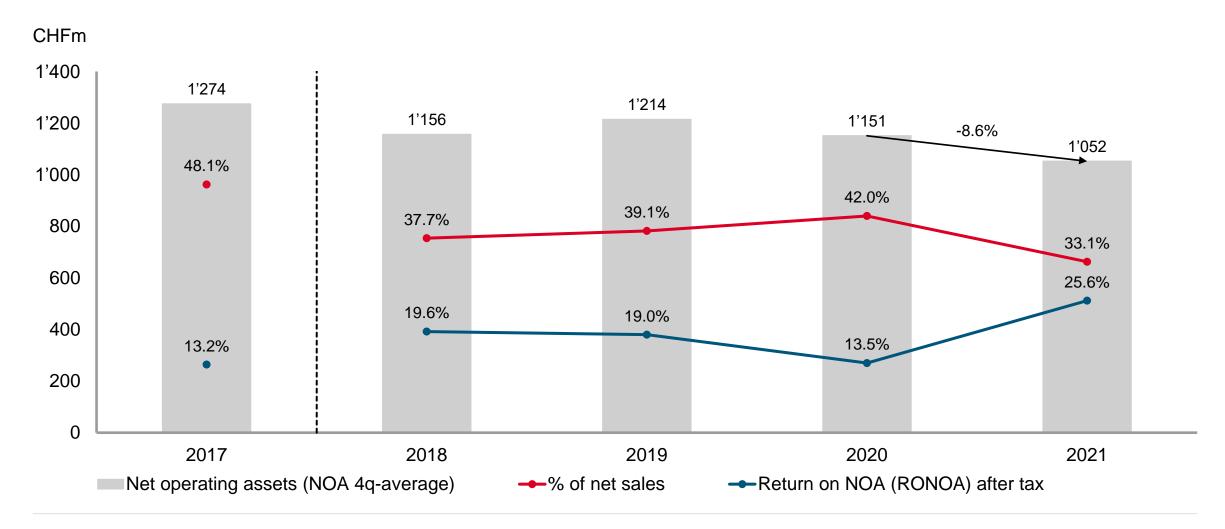
Invested capital: Return on net operating assets (RONOA)





Strong decrease in NOA

Invested capital: Net operating assets (NOA)





Acquisitions 2020

Invested capital

2020

Bucher Municipal

Eurovoirie, France



Bucher Specials

> Luzzysa, Spain



Bucher Municipal

> Spoutvac, Australia



Bucher Municipal

> Richards Coach Works, Australia



Asset Deal

Net sales¹⁾ CHF 16 million

Employees 35

Asset Deal

Net sales1) CHF 1 million

Employees

Net sales1) CHF 34 million²⁾

Employees 75

Net sales1) CHF 4 million

Employees

¹⁾ before acquisition

²⁾ of which more than half with Bucher Municipal equipment

Acquisitions 2021 – 2022

Invested capital

2021

Kuhn Group

Khor, Brazil



Bucher Specials

> Merk Process. Germany



Bucher Hydraulics

> Lenze Mobile Drives, Switzerland



2022

Bucher **Specials**

Denwel, Czech Republic



Asset deal (carve-out)

Net sales1) CHF 5 million

Employees 80

Net sales1) CHF 5 million

Employees

Net sales²⁾ CHF 15 million

Employees 30, mainly in engineering and sales

Net sales1) CHF 7 million

Employees



¹⁾ before acquisition

^{2) 12} months following acquisition date

Key investment projects

Invested capital

Kuhn Group

Additional robot welding cells in Broadhead, WI, USA

Increased welding capacity to counter shortages

Bucher Municipal

New building in Dorking, UK, with highest sustainability standards

For assembly of the "MaxPowa V65e", of sewer cleaning equipment for the local market, etc.

Bucher Hydraulics

Fully automatic high-bay warehouse in Klettgau, Germany

Will enable more than 2'000 retrievals per day, saving energy, distance, time and costs



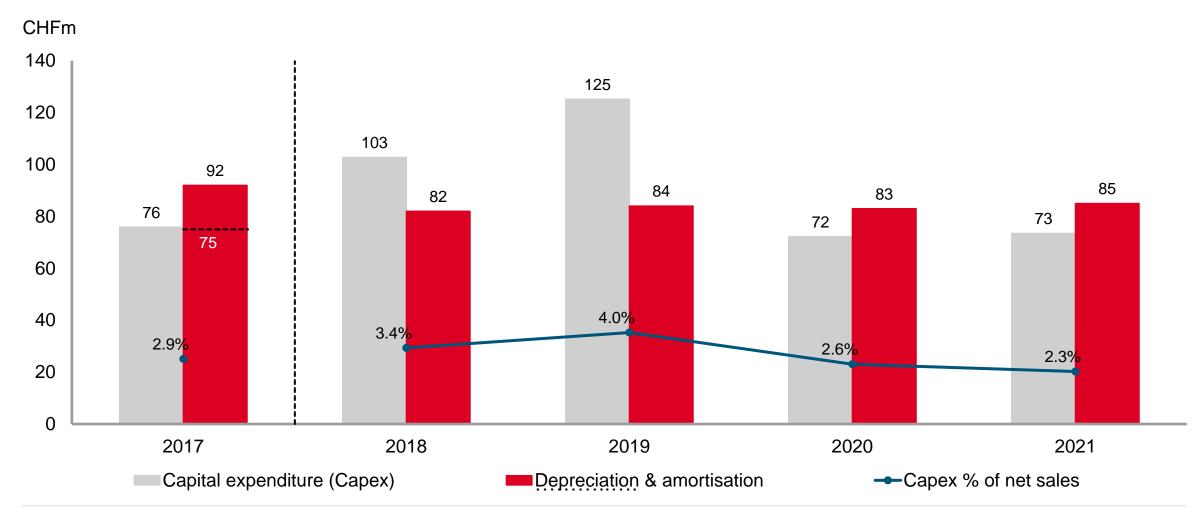






Investment activity continued at reduced level

Invested capital: Capital expenditure





Selected development projects

Invested capital

Kuhn Group

New digital service package "Kuhn CCI Connect Pro»

Connecting the tractor's CCI terminal to "MyKUHN", e.g. to use a prescription map for precise application of seeds



Bucher Municipal

Fully electric "CityCat V20e" with liquid sprayer "Husky Le"

"CityCat V20" series rounded off with winter applications: for a low-noise and emission-free all-year solution



Bucher Unipektin

"CERINOX" filter solution with "Crossflow" technology

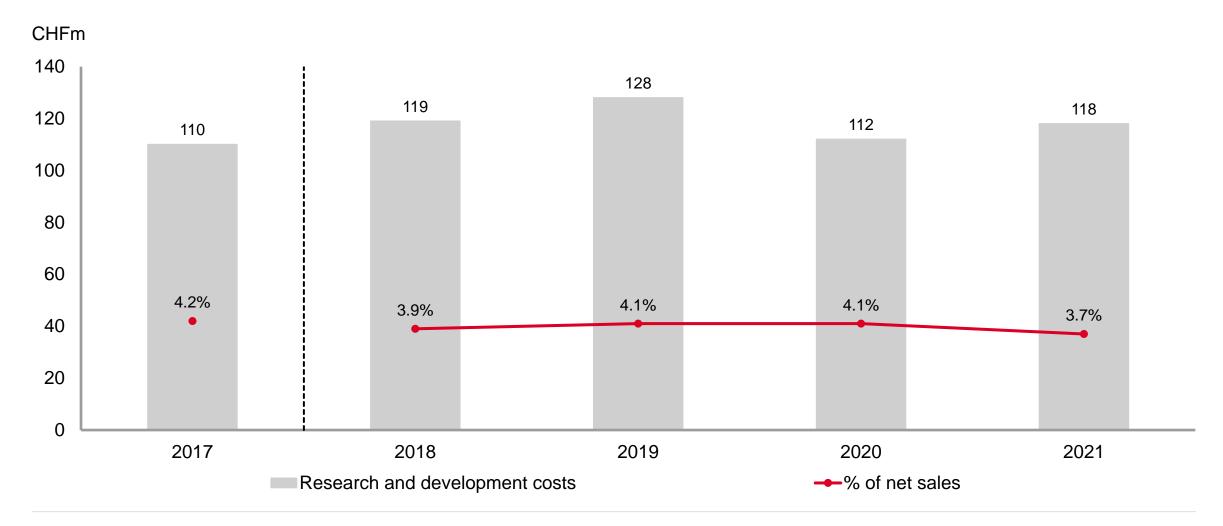
Using surplus yeast to produce beer in a process that consumes less energy and water





Continued investment in innovation

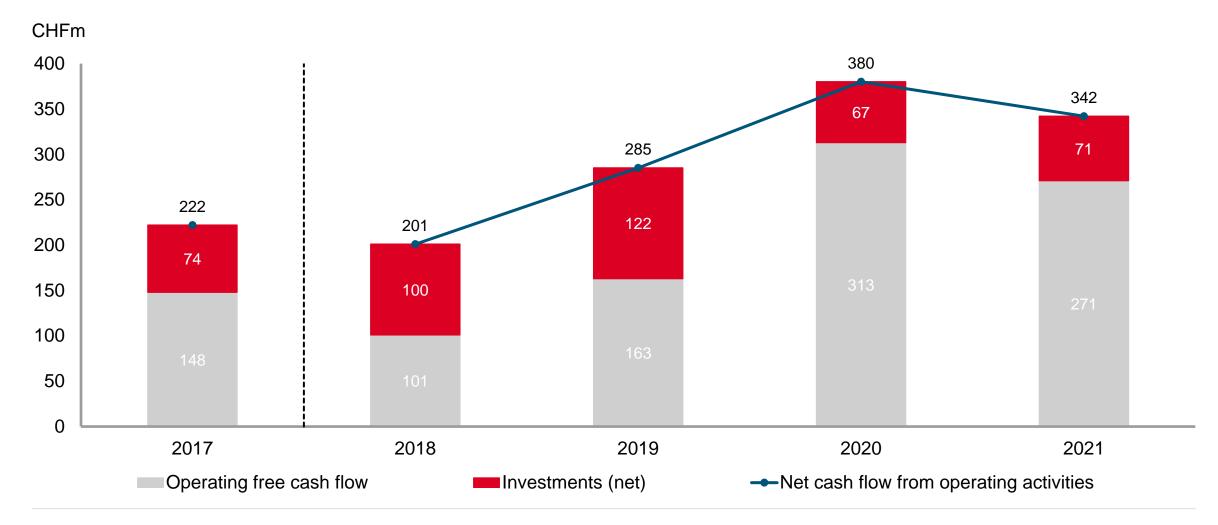
Invested capital: Research and development costs





Operating free cash flow still on a high level

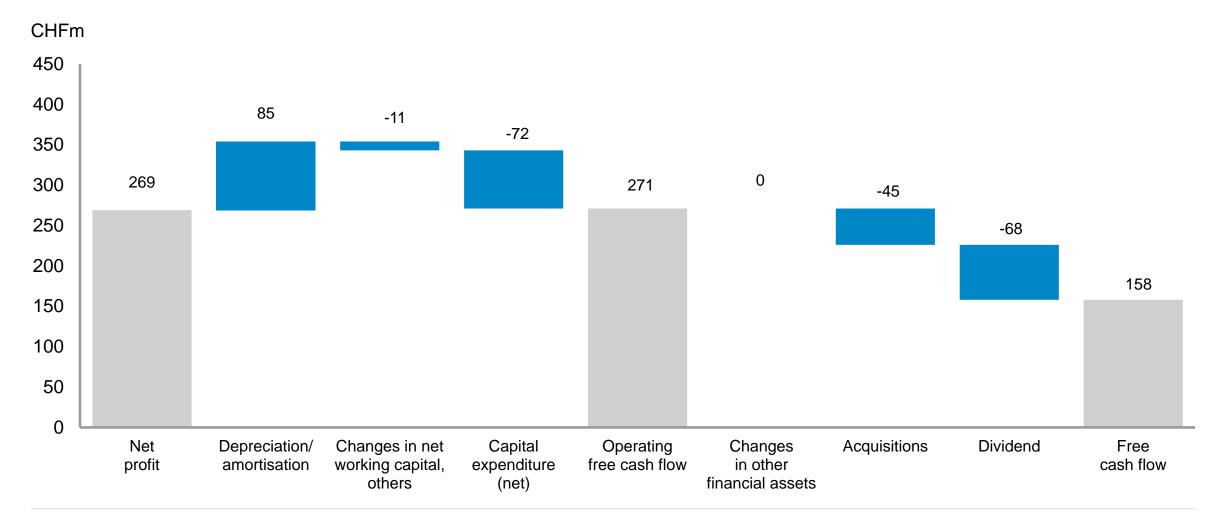
Financing and risk management





High positive free cash flow

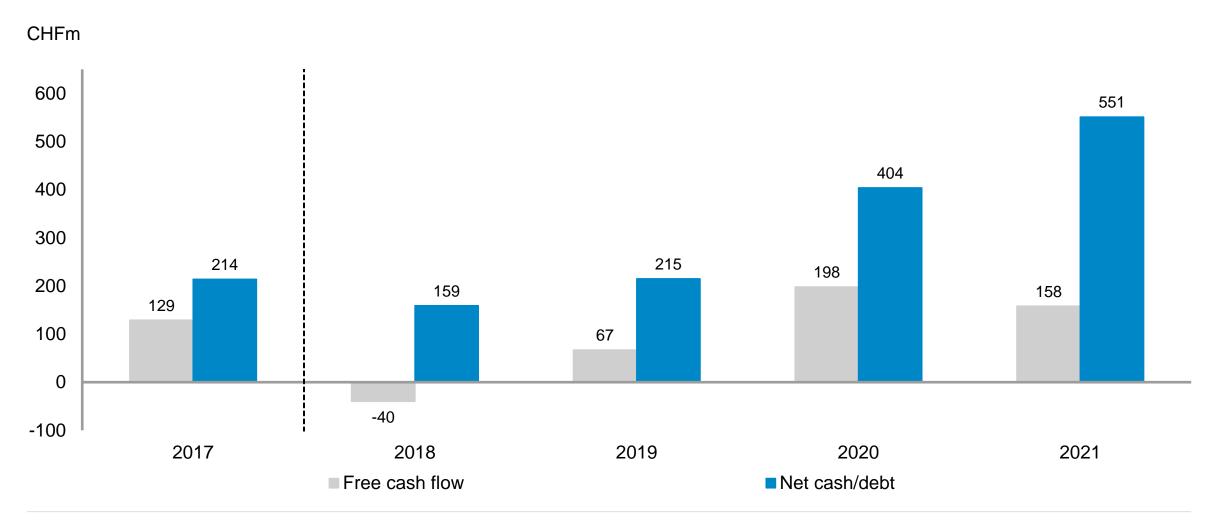
Financing and risk management





Higher net cash

Financing and risk management







Divisions: Our activities

Kuhn Group

Specialised agricultural machinery

Arable farming











Ploughing

Tillage

Seeding

Fertilisation

Spraying

Dairy and livestock farming











Hay and forage harvesting Feed storage

Bedding and feeding

Manure spreaders

Hedge cutters

A key player in the global agricultural equipment market

Strategic focus of Kuhn Group



Support modern agriculture and connect with customers

- Large machines for large farms
- Digital solutions for precision farming and customer retention
- Close to customers: new distribution centres



Complete product range under the Kuhn brand

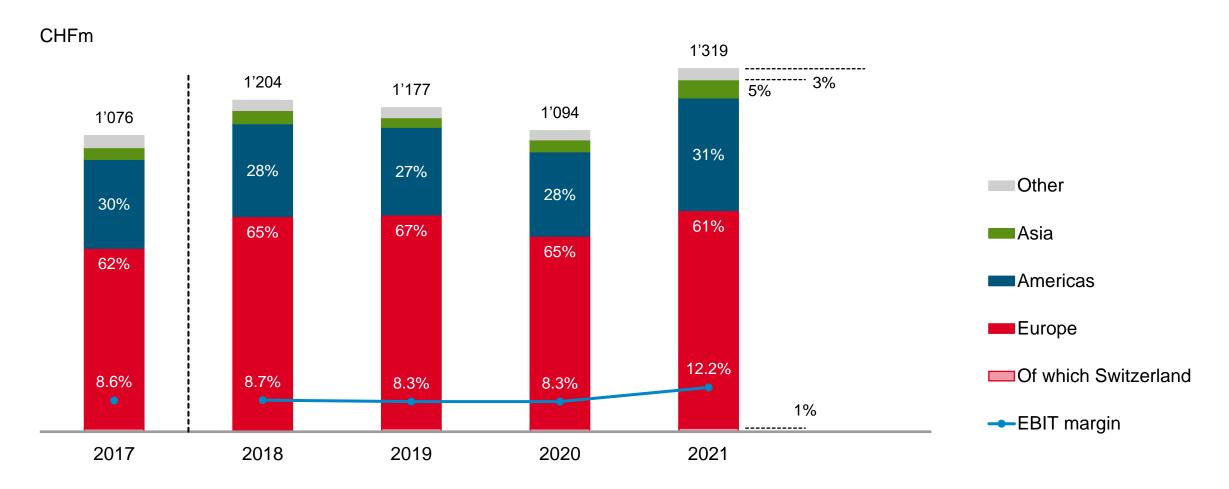
Kuhn Group

	Hay and forage			Hedge	Feed	Tillage equipment		Seeding Plan	Planting	Planting Spreaders	Sprayers	Tractors	Harvesters	
	Mowers	Tedders	Rakes	Balers	cutters	mixers	powered	non- powered	_					self-propelled
Kuhn Group														
John Deere														
CNHi														
AGCO														
Claas														
Krone														
Amazone														
Pöttinger														
Kubota / Kverneland / Great Plains														
Exel Group / Hardi														
Lemken														
Horsch														
Väderstad														
Same-Deutz-Fahr														
Maschio Gaspardo														



Net sales by region

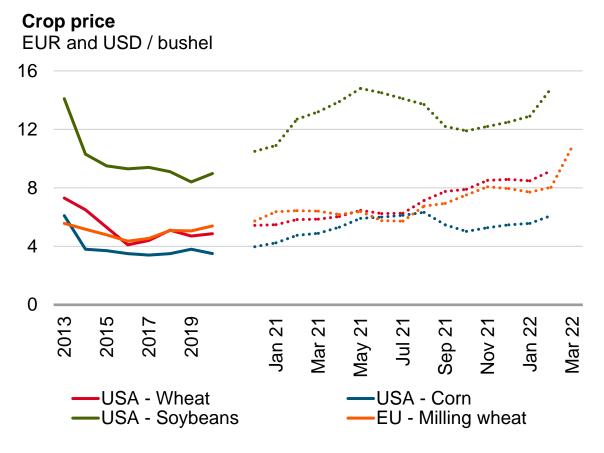
Kuhn Group

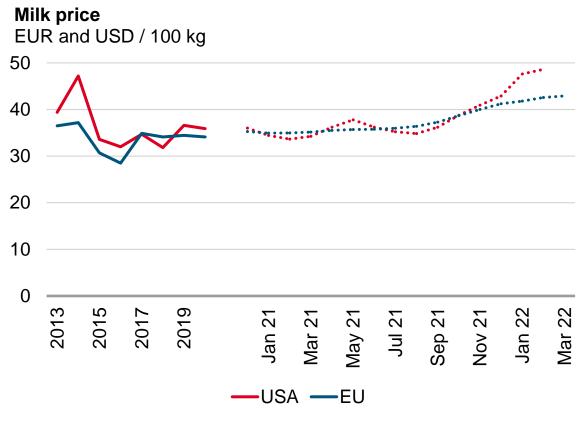




Price development soybeans, corn, wheat, milk

(average prices until March 2022, if available)



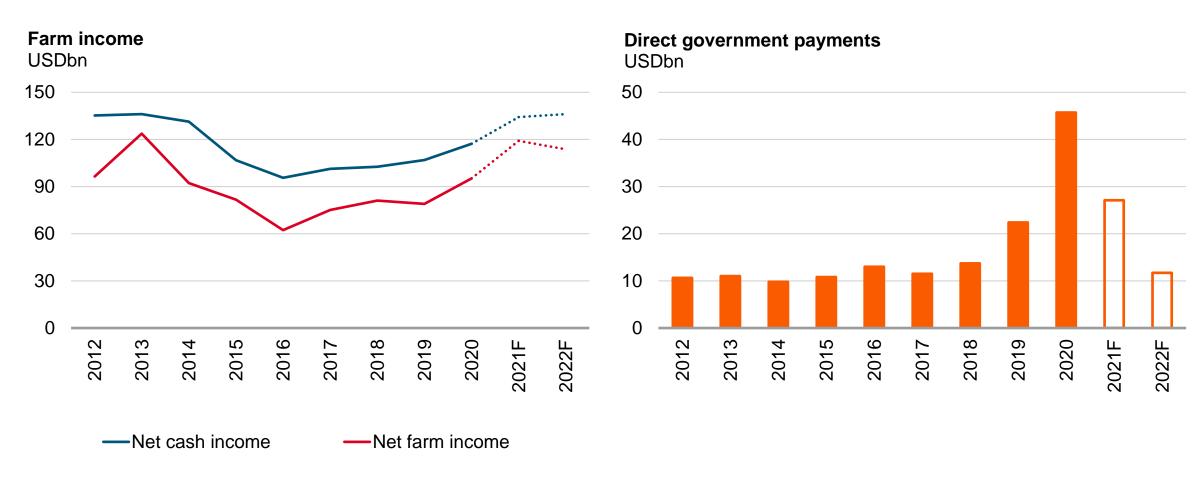


Note: EU milling wheat prices for Rouen (France) Source: USDA, European Commission Note: After Dec 2019, prices for EU without UK. EU price for March 2022 provisional Source: USDA, www.clal.it/en/?section=latte_europa_mmo



US farm income (USDA)

(as of 4 February 2022)



Source: USDA; value in nominal (current) dollars



Key figures

Kuhn Group

CHFm					Change in
First quarter	2022	2021	%	% ¹⁾	
Order intake	337	362	-7.0	-5.3	
Net sales	359	332	8.3	10.9	
Order book	8443)	614	37.3	39.9	
Number of employees at closing date	6'106	5'843	4.5		
Full year	2021	2020	%	% ¹⁾	% ²⁾
Order book	941	587	60.3	62.4	61.4
Net sales	1'319	1'094	20.5	22.1	21.4
Operating profit (EBIT) % of net sales	161 12.2%	91 8.3%	76.9		

¹⁾ Adjusted for currency effects



²⁾ Adjusted for currency and acquisition effects

³⁾ Excluding cancelled orders of CHF 50 million in connection with Russia and Ukraine

Market momentum slowing down at very high level

Kuhn Group: outlook for 2022

Demand for agricultural machines normalising compared to extremely high level of 2021

- Rising production costs and areas of drought, especially in North and South America
- Good performance in dairy and livestock sector despite higher feed costs and other expenses that put pressure on producers' margins
- Arable sector still underpinned by good crop prices
- Uncertainties and upheavals related to the war in Ukraine

Ongoing difficulties in the supply chain and logistics

For 2022: slight increase in sales, in part due to full order book; operating profit margin in double digits despite higher material and personnel costs




Bucher Municipal

Municipal vehicles and winter maintenance equipment

Compact sweepers











BUCHER



Connect









Sewer cleaning equipment



Refuse equipment



"Driven by better"

Strategic focus of Bucher Municipal



Industrialise production and strengthen service presence

- "One company one brand" for optimised sales and service
- Strong service coverage in key markets, supported by digital solution "Bucher Connect"
- Market penetration with new line of electric-powered sweepers, winter maintenance equipment and refuse collection vehicles
- Greater efficiency due to modularisation



Complete product range under one brand

Bucher Municipal

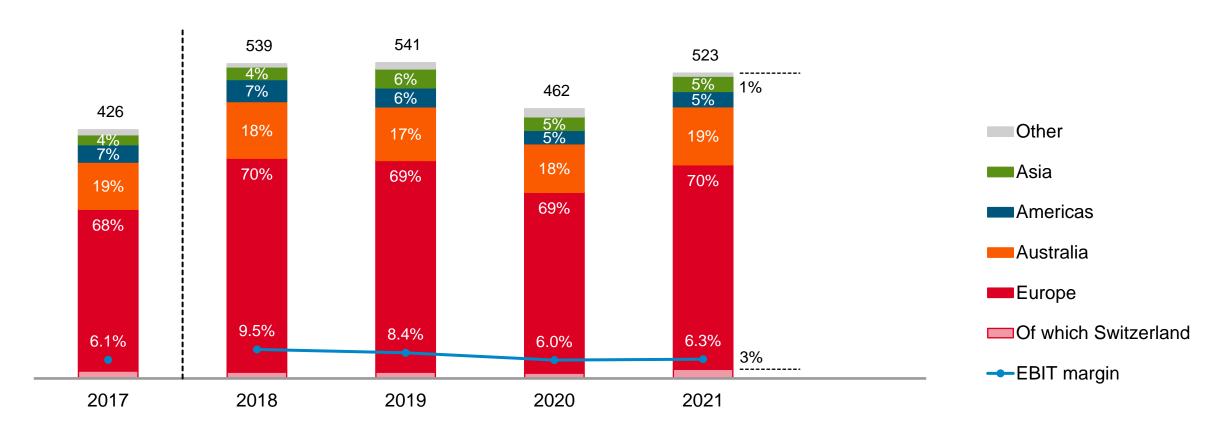
Competitors		Swe	epers		Refuse vehicles			Winter maintenance			Vacuum tankers	
	Vac	uum	Mech	nanical					Ploughs			
	Compact	Truck mounted	Compact	Truck mounted	Front	Rear	Side	Spreaders		Snow blowers	Municipal	Industry
Bucher Municipal												
Federal Signal												
Alamo												
Douglas Dynamics												
Terberg-RosRoca												
Aebi-Schmidt												
Faun												
Fayat												
Hako												
Boschung												
Cappellotto												
Kaiser												
Zoomlion												



Net sales by region

Bucher Municipal

CHFm





Key figures

Bucher Municipal

CHFm					Change in
First quarter	2022	2021	%	% ¹⁾	
Order intake	192	144	33.4	36.4	
Net sales	116	117	-1.5	1.3	
Order book	301 ³⁾	188	60.1	64.0	
Number of employees at closing date	2'350	2'333	0.7		
Full year	2021	2020	%	% ¹⁾	% ²⁾
Order book	237	157	50.6	47.9	47.9
Net sales	523	462	13.0	10.6	8.1
Operating profit (EBIT) % of net sales	33 6.3%	28 6.0%	18.5		

¹⁾ Adjusted for currency effects



²⁾ Adjusted for currency and acquisition effects

³⁾ Excluding cancelled orders of CHF 7 million in connection with Russia and Ukraine

Increase in operating profit margin

Bucher Municipal: outlook for 2022

Strong demand for municipal vehicles

- High level in important European market, but uncertainties related to the war in Ukraine; slight increase in Australia and the USA
- Electrified products, particularly in the sweeper and winter maintenance equipment businesses

Supply chain challenges continuing, in particular delays for chassis

For 2022: sales on a par with 2021; increase in operating profit margin thanks to efficiency measures implemented in the previous year



Bucher Hydraulics

Customised drive systems



Pumps/motors



Valves



Subsystems



Tailor-made customer solutions



Cylinders



Power packs



Inverters/converters

Agricultural machinery



Construction equipment



Materials handling



Industry




Other segments: Mining/tunnelling, energy technology, municipal vehicles, elevator technology, high-voltage switch gear



Investment in the future

Strategic focus of Bucher Hydraulics



Leverage electrification and broaden product offering

- Extend new AX axial piston line, particularly suitable for electric-powered machines
- Develop innovative electrohydraulic subsystems
- Ongoing expansion of product line in the lower price segment



Leading manufacturer with wide range of products

Bucher Hydraulics

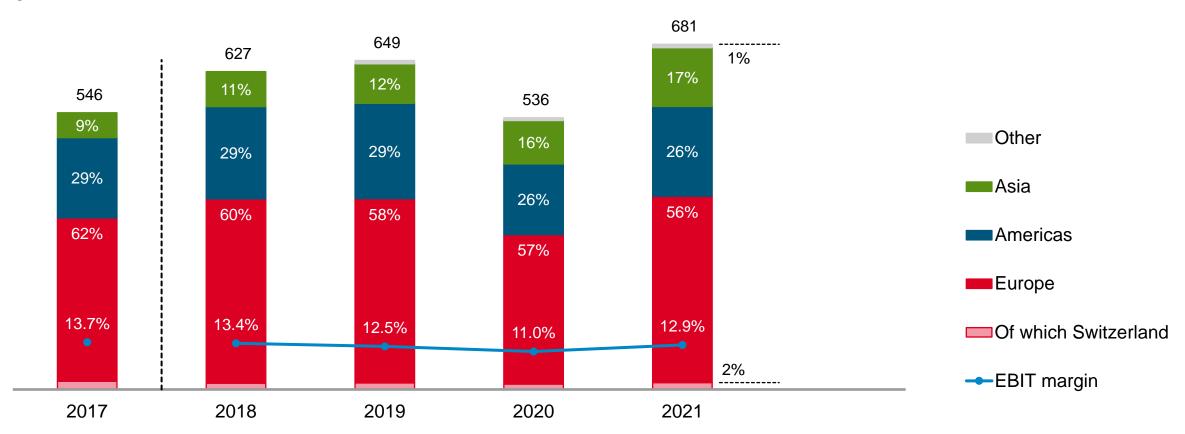
Competitors		Pumps	S		Valves				Motors and cylinders		Accessories			Power packs				
	Piston	Vane	Gear	Industrial (Cetop)	Servo	Direc- tional spool	Car- tridge	HIC	Spe- cial	Gear	Piston	Cylin- ders	Elec- tronics	Accumu- lators	Filters	Other	Com- pact	Con- trac- ting
Bucher Hydraulics																		
Parker (USA)																		
Rexroth (DE)																		
Danfoss (DK)																		
Hydac (DE)																		
HAWE (DE)																		
Dana (IT)																		
Interpump (IT)																		
Argo-Hytos (DE)																		
Moog (USA)																		
Concentric (SE)																		
Husco (USA)																		
Sun Hydraulics (USA)																		
Hydraforce (USA)																		



Net sales by region

Bucher Hydraulics

CHFm





Key figures

Bucher Hydraulics

CHFm					Change in
First quarter	2022	2021	%	% ¹⁾	%2)
Order intake	216	215	0.1	1.5	-2.3
Net sales	200	168	18.9	20.3	17.0
Order book	332	181	83.5	85.1	73.9
Number of employees at closing date	2'892	2'651	9.1		8.0
Full year	2021	2020	%	% ¹⁾	%2)
Order book	320	134	139.2	138.8	125.7
Net sales	681	536	26.9	26.8	25.0
Operating profit (EBIT) % of net sales	88 12.9%	59 11.0%	48.9		

¹⁾ Adjusted for currency effects



²⁾ Adjusted for currency and acquisition effects

Capacity utilisation remaining at a high level

Bucher Hydraulics: outlook for 2022

Demand weaker yet still at a very high level

- Normalisation of boom phase, particularly in China
- Decline in demand in all key segments

Challenges in production

- Production capacity utilisation at very high level due to strong order book
- Ongoing shortages of staff

For 2022: moderate increase in sales; operating profit margin at level similar to that of 2021



Bucher Emhart Glass

Glass container manufacturing equipment

Hot end Cold end



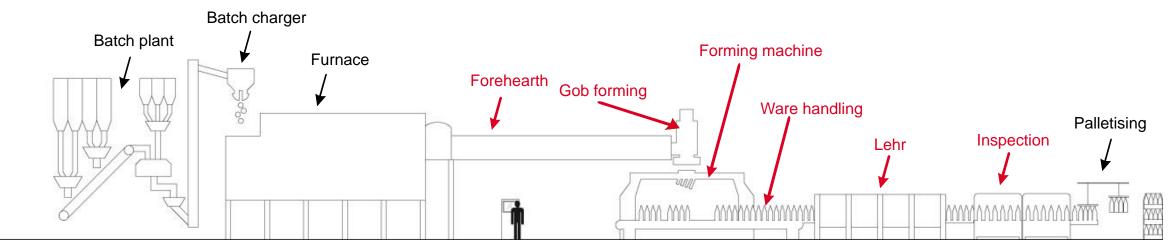




Gob forming

Glass-forming machine

Inspection




Glass container manufacturing process



Further strengthening of market position

Strategic focus of Bucher Emhart Glass



Drive customers' production efficiency

- Provide customers with "End to End" solutions and automation technologies to integrate the "hot end" to the "cold end"
- Expand services, e.g. "Training under glass"
- Develop inspection machine business



World's leading manufacturer for glass container machinery

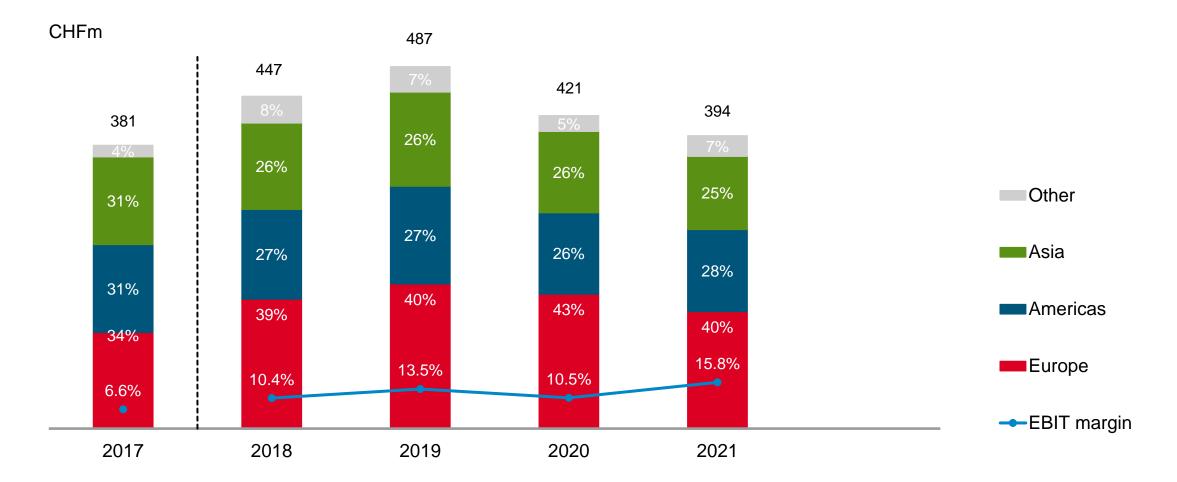
Bucher Emhart Glass

					Hot end				Cold end			
Competitors			Gob forming	IS fo	rming ma	chine						
	Furnace	Forehearth	Feeder and shear	NIS	AIS IS		Ware handling	Lehr	Inspection	Palletising	Wrapping	
Bucher Emhart Glass												
Bottero (IT)												
Heye (DE)												
Sklostroj (CZ)												
BDF (IT)												
Competitors (CN)												
Tiama (FR)												
Sorg												
Horn												



Net sales by region

Bucher Emhart Glass





Key figures

Bucher Emhart Glass

CHFm				Change in				
First quarter	2022	2021	%	% ¹⁾				
Order intake	151	101	49.3	55.5				
Net sales	102	69	47.1	52.7				
Order book	325	190	70.7	77.9				
Number of employees at closing date	1'589	1'592	-0.2					
Full year	2021	2020	%	% ¹⁾				
Order book	285	155	83.8	81.4				
Net sales	394	421	-6.4	-7.7				
Operating profit (EBIT) % of net sales	62 15.8%	44 10.5%	40.4					



¹⁾ Adjusted for currency effects

Considerable increase in sales

Bucher Emhart Glass: outlook for 2022

Persistently high demand for machines and equipment for manufacturing glass containers

- Catch-up effect still noticeable following slump in 2020, shortage of glass containers
- Trend toward greater use of glass instead of plastic containers
- Customers to modernise and expand plant, increasingly at completely new production sites
- Certain amount of uncertainty among customers due to massive rise in energy prices

Production capacity utilisation at very high level due to very strong order book

For 2022: considerable sales growth; operating profit margin lower due to change in product mix and generally increasing cost base, but still markedly higher than the long-term target of 10%



Bucher Specials

Individual businesses

Bucher Vaslin



Winemaking equipment



Bucher Unipektin





Equipment for fruit juice processing, beer filtration and drying

Bucher Landtechnik





Agricultural distributorship in Switzerland

Jetter

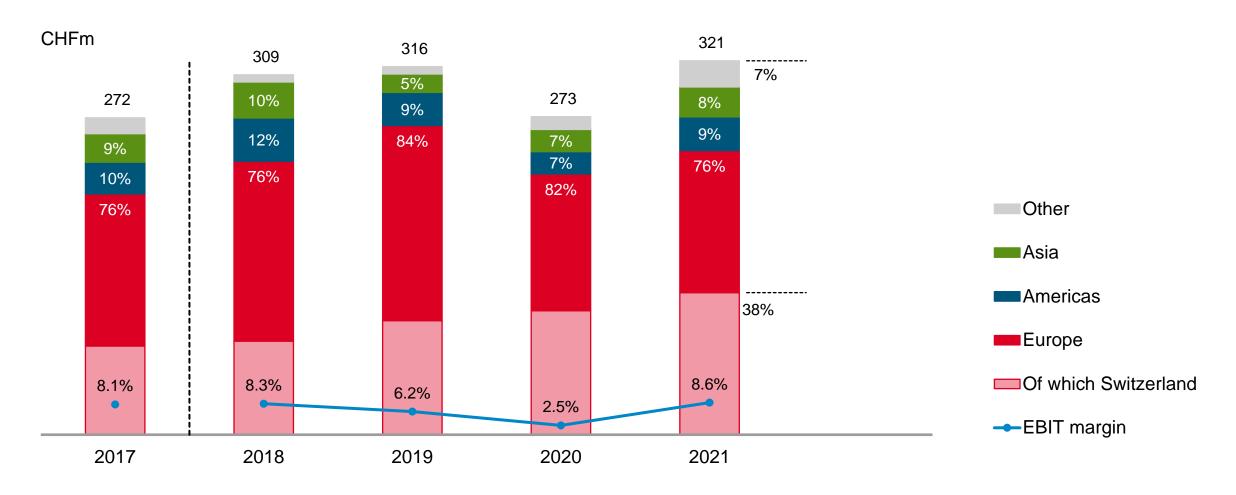






Net sales by region

Bucher Specials





Key figures

Bucher Specials

CHFm					Change in
First quarter	2022	2021	%	% ¹⁾	%2)
Order intake	102	96	5.8	8.1	5.2
Net sales	71	64	9.6	12.0	7.6
Order book	153	107	43.0	46.4	42.4
Number of employees at closing date	1'029	906	13.6		9.5
Full year	2021	2020	%	% ¹⁾	% ²⁾
Order book	121	70	72.1	71.4	69.7
Net sales	321	273	17.6	17.2	11.3
Operating profit (EBIT) % of net sales	28 8.6%	7 2.5%	298.6		

¹⁾ Adjusted for currency effects



²⁾ Adjusted for currency and acquisition effects

Solid development

Bucher Specials: outlook for 2022

Market environment still good overall

- Bucher Vaslin: moderate increase in sales, thanks in part to catch-up effects
- Bucher Unipektin: increase in sales thanks to good order book
- Bucher Landtechnik: business performance down slightly compared to very high 2021
- Jetter: pronounced increase in sales, driven strongly by dynamic trend at Bucher Emhart Glass

For 2022: slightly higher sales, in part due to the strong order book; operating profit margin on a par with 2021 since increases in material, personnel and other costs can be largely offset



Our contribution to society





Outlook and trends

Positive outlook for 2022 overall

Group: outlook for 2022

Demand weaker in the further course of the year, but still at a very high level; high utilisation of production capacities due to exceptionally strong order book, but difficulties in the supply chain, logistics and recruitment are likely to persist at least for the time being

Uncertainties and upheavals related to the war in Ukraine

- Kuhn Group: slight increase in sales, operating profit margin still in double digits
- Bucher Municipal: sales on a par with 2021, increase in operating profit margin
- Bucher Hydraulics: moderate increase in sales, operating profit margin at level similar to that of 2021
- Bucher Emhart Glass: considerable sales growth, operating profit margin lower but still well above 10%
- Bucher Specials: slightly higher sales, operating profit margin on a par with 2021

For 2022: slightly higher sales and somewhat lower, double-digit operating profit margin



Russia/Ukraine

		Locat Activities ²⁾ , Emp		_
	Share of sales ¹⁾	Russia	Ukraine	Comments
Kuhn Group	Mid single-digit (2/3 Russia)	Voronezh P/D, 50 FTEs	Kyiv D, 30 FTEs	Assembly Russia: components from Western Europe
Bucher Municipal	Low single-digit	Kaluga P/D, 90 FTEs		Production Russia: components from Western Europe; partly local/export
Bucher Hydraulics	Low single-digit			Export
Bucher Emhart Glass	Immaterial			
Bucher Specials	Low single-digit			Export
Bucher Industries	Low single-digit 2021: ~CHF 90 million	140 FTEs Assets: CHF 40m	30 FTEs Assets: CHF 10m	

 $^{^{1)}}$ % total division/Group $^{2)}$ P = Production, D = Distribution



Margin and return targets over an economic cycle

Outlook and trends

		IFRS					FER
EBIT margin %	2017	2018	2018	2019	2020	2021	Targets
Kuhn Group	8.6	8.1	8.7	8.3	8.3	12.2	12
Bucher Municipal	6.1	9.0	9.5	8.4	6.0	6.3	9
Bucher Hydraulics	13.7	13.1	13.4	12.5	11.0	12.9	12
Bucher Emhart Glass	6.6	10.1	10.4	13.5	10.5	15.8	10
Bucher Specials	8.1	7.8	8.3	6.2	2.5	8.6	10
Bucher Industries	8.6	9.1	9.5	9.2	7.4	11.1	>10
Group and divisions	2017	2018	2018	2019	2020	2021	Target
RONOA after tax	13.2	15.7	19.6	19.0	13.5	25.6	>20



Regionally divergent trends

require a geographically adapted strategy

Trends Developed countries Emerging markets 徝 Efficiency/sustainability Mechanisation/urbanisation Stricter environmental **Topics** Market access regulations Innovation Localisation Sensors, data, networking Compliance Electrification Precision farming Electrification municipal - Kuhn Group in the east Selected equipment Expansion of Bucher Municipal projects Electrohydraulic and Bucher Hydraulics in Asia system solutions

- "End to End" glass forming



Contact for investors and financial analysts

T +41 58 750 15 50 ir@bucherindustries.com bucherindustries.com