
First half 2021

BUCHER

Investor relations handout – summer 2021 Public





Contents

Bucher at a glance	3
Group: Financial review	10
Key figures	11
Performance	12
 Invested capital 	14
 Financing and risk management 	22
Divisions: Our activities	25
Kuhn Group	26
 Bucher Municipal 	34
 Bucher Hydraulics 	40
 Bucher Emhart Glass 	46
 Bucher Specials 	52
Outlook and trends	56





Bucher at a glance

The five divisions of Bucher Industries



CHF 2.7 billion sales, 12'600 employees, 7.4% EBIT margin

15%

Bucher Industries 2020



Bucher Specials

CHF 270 million sales 900 employees 9%

17%

Bucher Emhart Glass

CHF 420 million sales 1'600 employees





Bucher Hydraulics CHF 540 million sales

2'500 employees

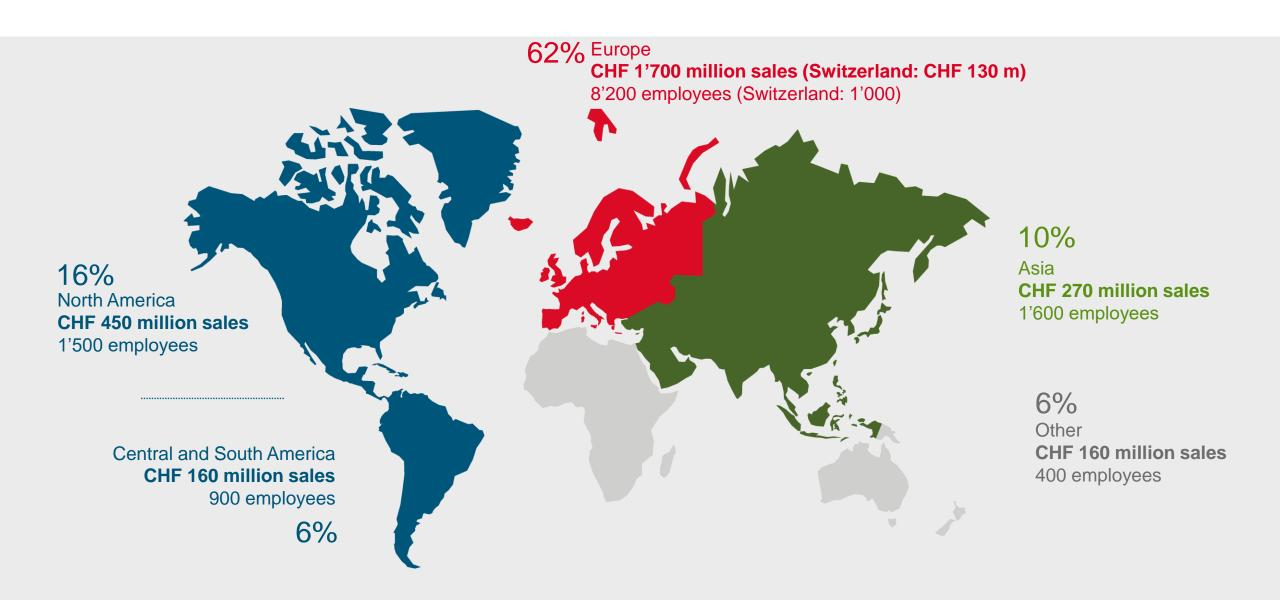
Public

Bucher Municipal CHF 460 million sales 2'300 employees





International Group



Number 1 in selected markets



Kuhn Group

World market leader in forage harvesting machinery and feed mixers



Bucher Municipal

European market leader in sweepers and winter maintenance



Bucher Hydraulics

World market leader in hydraulic power packs



Bucher Emhart Glass

World market leader in glass container manufacturing equipment



Bucher Specials

World market leader in fruit juice and winemaking equipment

Aspirations

Diversified group

in mechanical and vehicle engineering

Technological leadership

for a strong market position

Solid balance sheet

for long-term, industrial independence

Decentralised responsibility

for products, markets and results in the divisions; centrally co-ordinated

Strengthening

of divisions

Increase in enterprise value

(RONOA > WACC)



Principles

High level of independence for divisions

Leadership by

- Strategic planning
- Key financial figures
- Standardised values and prescribed governance requirements

Lean corporate center structure

With approx. 30 employees





Group: Financial review

Key figures – first half

CHFm	Jar	nuary – June			Change in	Full year
	2021	2020	%	% ¹⁾	% ²⁾	2020
Order intake	1'722	1'153	49.3	50.3	48.3	2'838
Net sales	1'608	1'357	18.5	18.7	17.9	2'741
Order book	1'209	779	55.3	56.7	53.5	1'081
Operating profit (EBITDA) in % of net sales	221 13.7%	135 10.0%	63.3			287 10.5%
Operating profit (EBIT) in % of net sales	179 11.2%	94 7.0%	89.9			204 7.4%
Profit for the period in % of net sales	138 8.6%	68 5.0%	102.5			152 5.5%
Employees at closing date ³⁾	13'404	12'412	8.0		6.8	12'598

¹⁾ Adjusted for currency effects

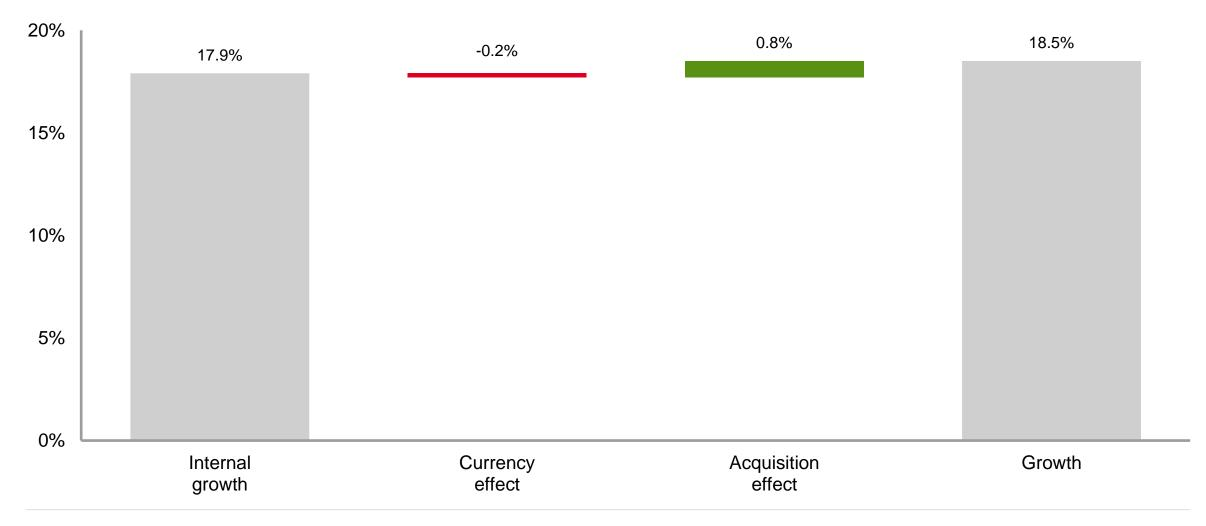


²⁾ Adjusted for currency and acquisition effects

³⁾ 13'428 employees (FTEs), of whom 24 on short-time work (June 2020: 12'811 employees, of whom 399 on short-time work)

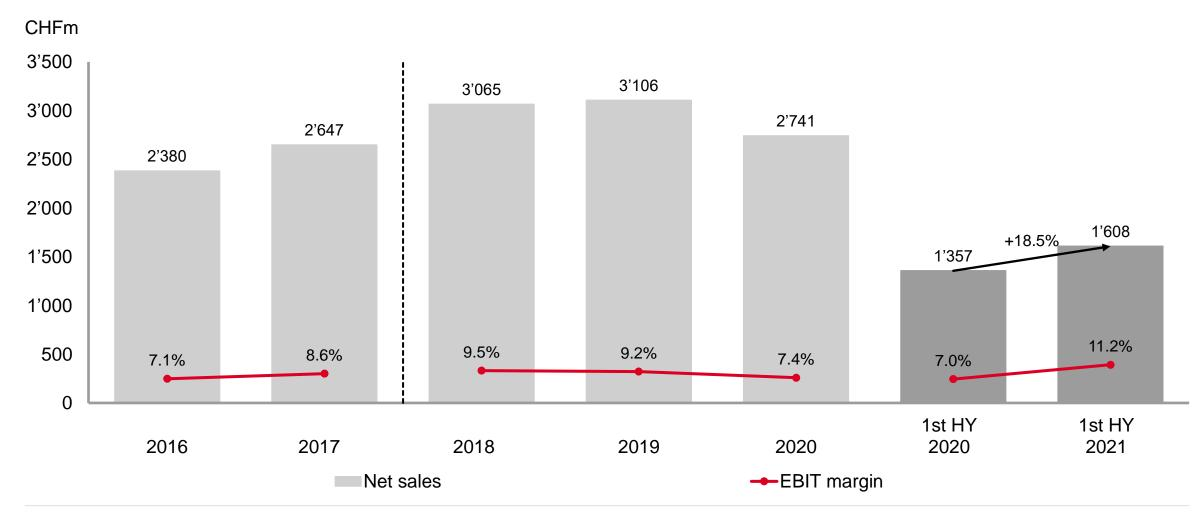
Organic increase of 18%, acquisition effect 1 percentage point

Performance: Net sales – first half



High profitability

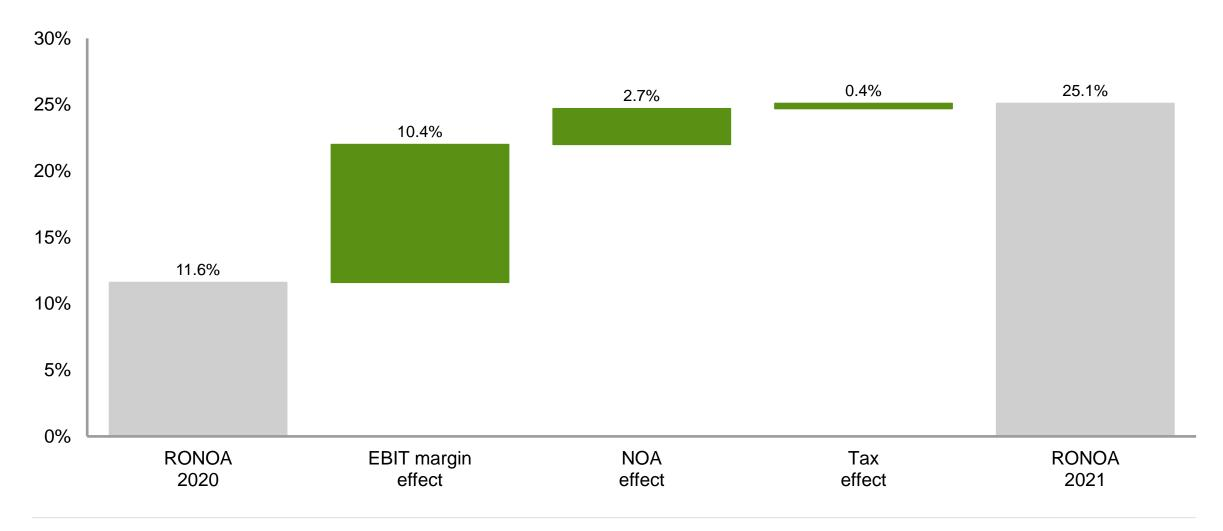
Performance: Net sales and EBIT margin – first half





High RONOA mainly due to good profitability

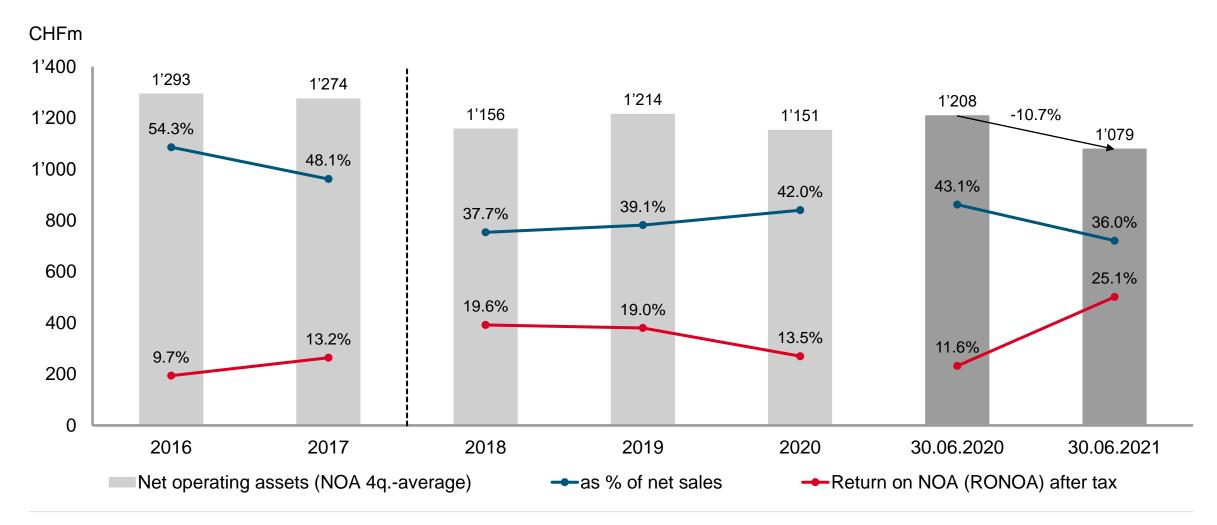
Invested capital: Return on net operating assets (RONOA) - first half





11% reduction in average net operating assets

Invested capital: Net operating assets (NOA) – first half





Acquisitions 2020

2020

Bucher Municipal

Eurovoirie, France



Bucher Specials

> Luzzysa, Spain



Bucher Municipal

> Spoutvac, Australia



Bucher Municipal

> Richards Coach Works, Australia



Asset Deal

Net sales1) CHF 16 million

Employees 35

Asset Deal

Net sales1) CHF 1 million

Employees

Net sales1) CHF 34 million²⁾

Employees 75

Net sales1) CHF 4 million

Employees

Public

¹⁾ before acquisition

²⁾ of which more than half with Bucher Municipal equipment

Acquisitions 2021

2021

Kuhn Group

Khor, Brazil



Bucher Specials

> Merk Process, Germany



Bucher Hydraulics

> Lenze Mobile Drives, Switzerland



Asset Deal (carve-out)

Net sales1) CHF 5 million

Employees 80

Net sales1) CHF 5 million

Employees 20

Net sales²⁾ CHF 15 million

Employees 30, mainly in engineering and sales



Public


¹⁾ before acquisition

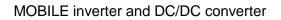
²⁾ next 12 months

Acquisition Lenze Mobile Drives

Bucher Hydraulics

Product portfolio of inverters and converters for electrical auxiliary drives in mobile platforms such as buses, trucks etc.







MOBILE single inverter

Lenze Mobile Drives, Switzerland

Net sales¹⁾: CHF 15 million

Employees: 30, primarily engineering and sales

Strategic rationale

- Electrification of vehicles
- Future offering of a) hydraulic
 b) electric c) electrohydraulic
 solutions



¹⁾ next 12 months

Selected development projects

Invested capital

Kuhn Group

Launch of the "AURA" autonomous feed mixer

Navigates independently through facilities, loads itself with feed and distributes prescribed mixed feed rations to livestock several times a day.



Bucher Municipal

First "UrBin RI 110e" electric rear loaders delivered in Australia


Ongoing expansion of electric-powered products, which are in high demand among customers.



Bucher Emhart Glass

"Smart Feeder" with "GobRadar" as the latest closed-loop control

Camera-based sensor that optically monitors the weight and shape of each individual gob during forming and adjusts feeder automatically.





Public

Key investment projects

Invested capital

Kuhn Group

"MGM Monswiller" extension near Saverne, France

The expanded facilities provide space for the safe and efficient assembly of some of the largest machinery produced by Kuhn Group.



Kuhn Group

Flagship location in the Russian agricultural region of Voronezh

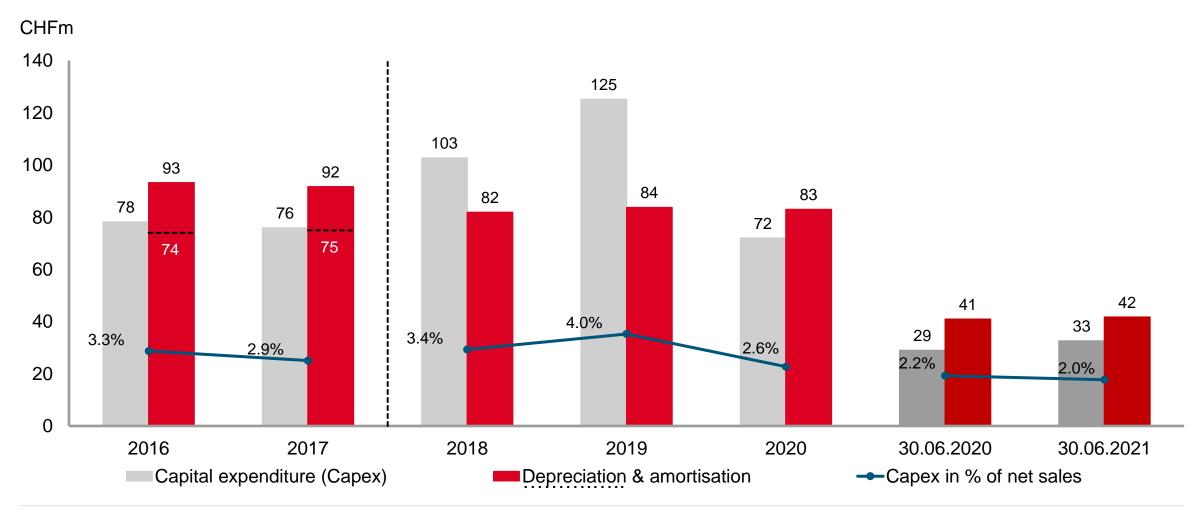
The new assembly, distribution, service and training facility is scheduled to commence operations in autumn 2021.





Investment activity on a similar level as PY

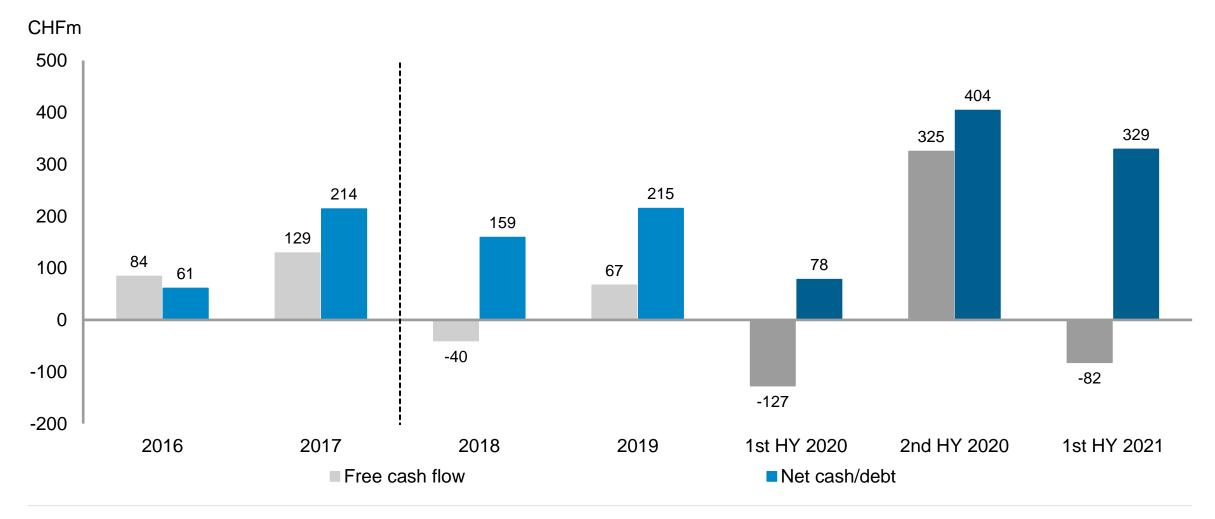
Invested capital: Capital expenditure – first half





Successful cash management

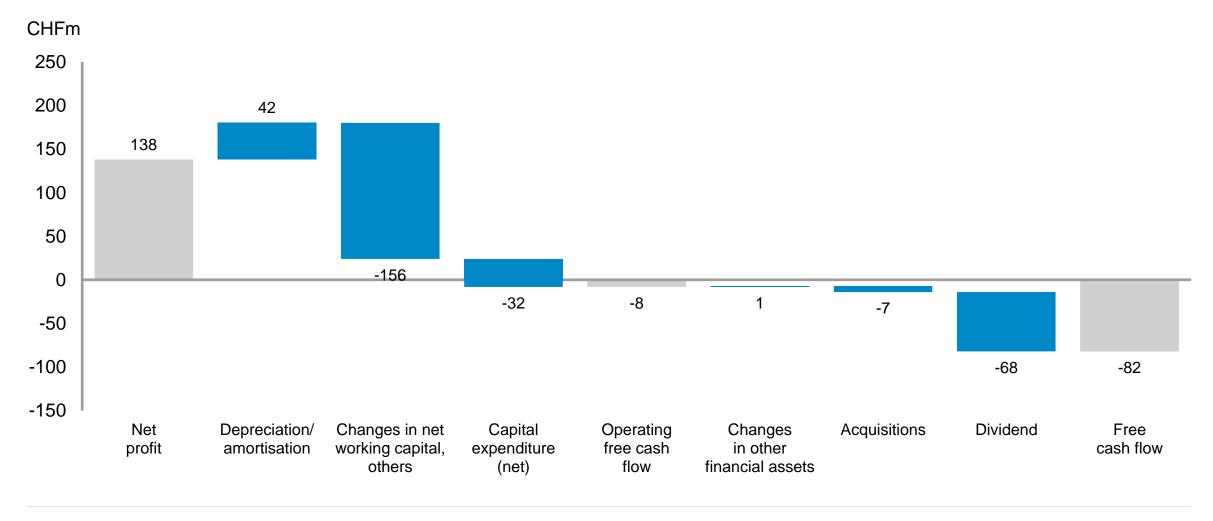
Financing and risk management – first half





Negative first half free cash flow due to seasonal factors

Financing and risk management – first half





Sustainability strategy

Objectives









Customers

- Keep customers happy
- Develop innovative products and optimal solutions
- Customer health and safety

Employees

- Be an attractive employer and offer internal career opportunities
- Develop employees by offering training
- Safeguard health and safety at work
- Foster a diverse and inclusive culture

Public

Environment

- Develop new machinery and equipment that enable customers to improve their environmental sustainability
- Reduce CO₂ emissions in production

Compliance

Do business with integrity and professionalism and conduct ourselves fairly towards customers, colleagues, business partners, competitors and authorities





Divisions: Our activities

Kuhn Group

Specialised agricultural machinery

Arable farming











Ploughing

Tillage

Seeding

Fertilisation

Spraying

Dairy and livestock farming









Landscape maintenance



Hay and forage harvesting Feed storage

Bedding and feeding

Manure spreaders

Hedge cutters

A key player in the global agricultural equipment market

Strategic focus of Kuhn Group



Support modern agriculture and connect with customers

- Large machines for large farms
- Digital solutions for precision farming and customer retention
- Close to customers: opening of new distribution centres



Complete product range under the Kuhn brand

Kuhn Group

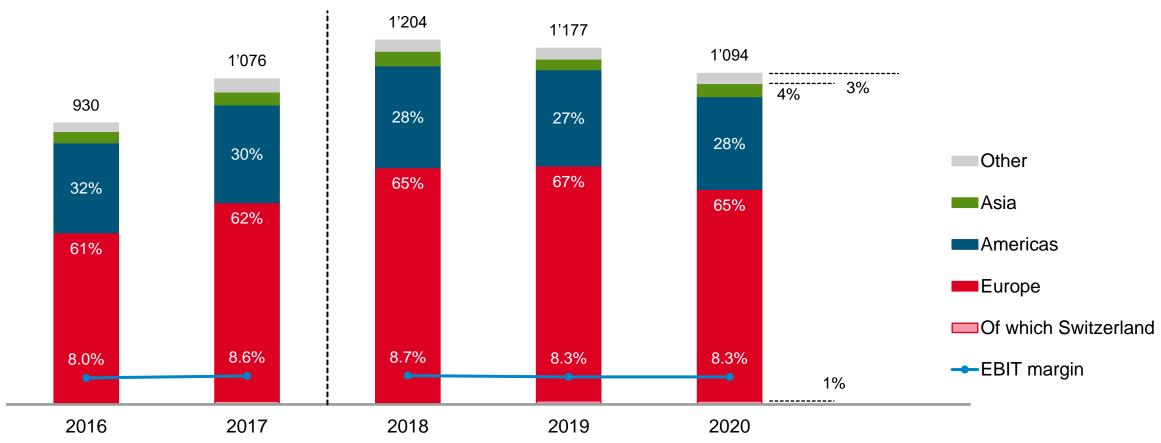
	Hay and forage			Hedge	Feed	Tillage equipment		Seeding	Planting	Spreaders	Sprayers	Tractors	Harvesters	
	Mowers	Tedders	Rakes	Balers	cutters	mixers	powered	non- powered						self-propelled
Kuhn Group														
John Deere														
CNHi														
AGCO														
Claas														
Krone														
Amazone														
Pöttinger														
Kubota / Kverneland / Great Plains														
Exel Group / Hardi														
Lemken														
Horsch														
Väderstad														
Same-Deutz-Fahr														
Maschio														



Net sales by region

Kuhn Group



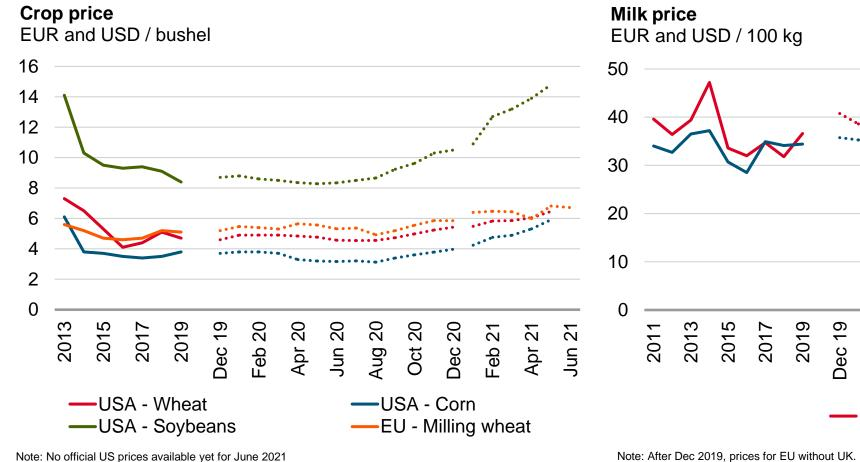


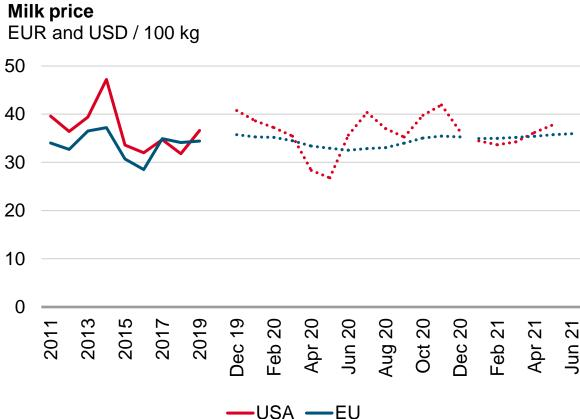


Public

Price development soybeans, corn, wheat, milk

(average prices until June 2021, if available)



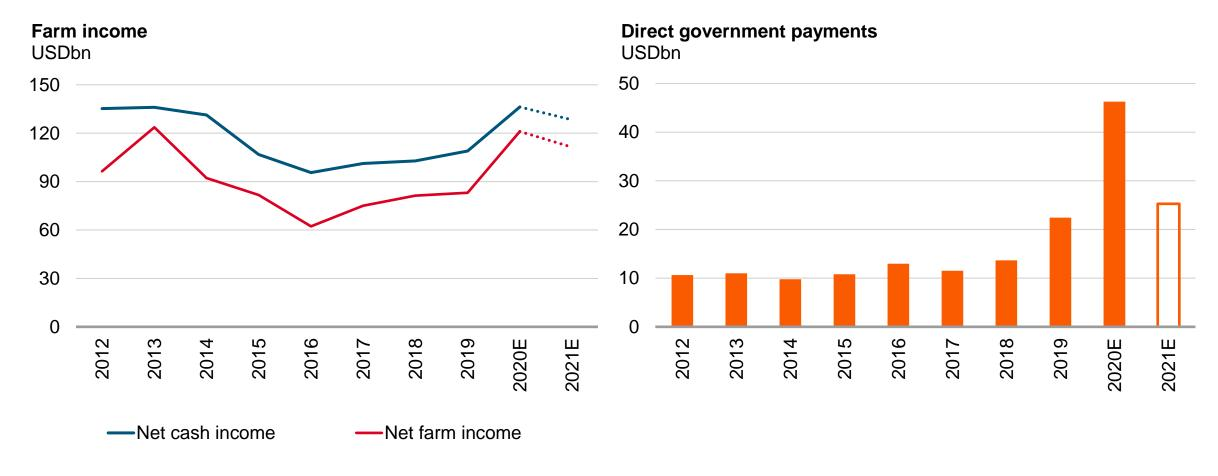


Note: After Dec 2019, prices for EU without UK. No official US prices available yet for June 2021 Source: www.clal.it/en/?section=latte europa mmo, USDA



Source: USDA, AHDB (US price received / European physical price (Hamburg))

US farm income (USDA)



Source: USDA; value in nominal (current) dollars



Key figures – first half

Kuhn Group

CHFm	Ja	nuary – June			Change in	Full year
	2021	2020	%	% ¹⁾	% ²⁾	2020
Order intake	608	427	42.4	48.1	46.8	1'290
Net sales	728	584	24.5	26.8	26.2	1'094
Order book	467	236	98.3	107.5	105.4	587
Operating profit (EBITDA) in % of net sales	108 14.9%	69 11.7%	58.1			125 11.4%
Operating profit (EBIT) in % of net sales	91 12.5%	51 8.8%	77.4			91 8.3%
Employees at closing date ³⁾	5'800	5'158	12.4		11.0	5'194



¹⁾ Adjusted for currency effects

²⁾ Adjusted for currency and acquisition effects

³⁾ 5'803 employees (FTEs), of whom 3 on short-time work (June 2020: 5'213 employees, of whom 55 on short-time work)

Positive development, but challenges increasing

Kuhn Group: Outlook for 2021

Strong demand for agricultural machinery due to high prices for agricultural products, the government support programmes for farmers in the previous year as well as overall favourable weather conditions

- North America: Marked improvement following several difficult years
- Europe: Market conditions good in the dairy and livestock industry as well as in the arable sector
- Brazil: Agricultural producers extremely eager to invest due to very good margins

Higher costs in second half of the year because of persistent challenges in production and the supply chain

For 2021: Marked rise in sales and, thanks to good capacity utilisation and price increases, considerably higher operating profit margin than in 2020



Bucher Municipal

Municipal vehicles and winter maintenance equipment

Compact sweepers



















Sewer cleaning



Refuse collection



Public

"Driven by better"

Strategic focus of Bucher Municipal



Industrialise production and build service presence

- "One company one brand" for optimised sales and service
- Market penetration with new line of electric-powered sweepers, winter maintenance equipment and refuse collection vehicles
- Greater efficiency due to modularisation
- Integration of companies acquired in China, France and Australia



Public

Complete product range under one brand

Bucher Municipal

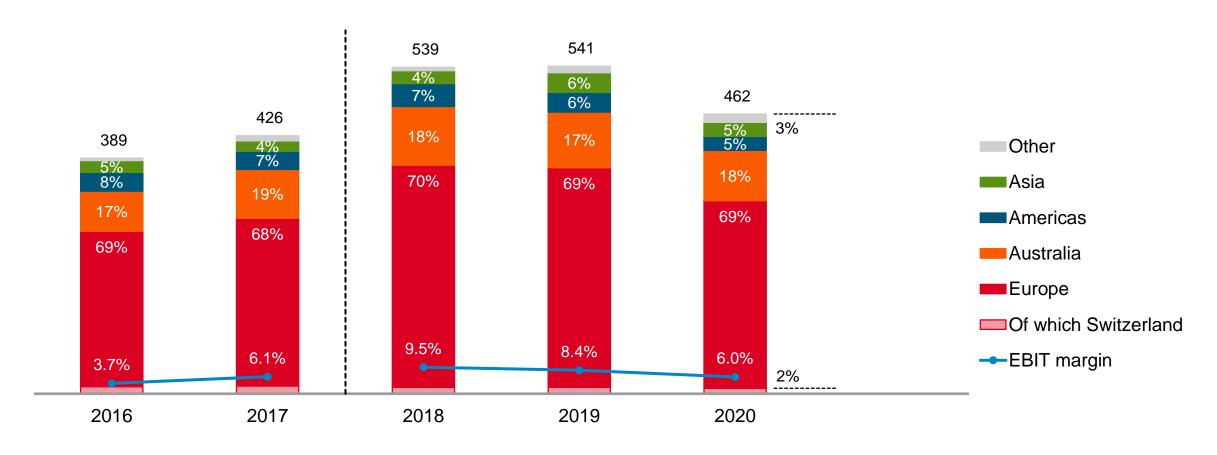
Competitors	Sweepers					Refuse vehicles			nter maintena	Vacuum tankers		
	Vac	uum	Mech	Mechanical								
	Compact	Truck mounted	Compact	Truck mounted	Front	Rear	Side	Spreaders	Ploughs	Snow blowers	Municipal	Industry
Bucher Municipal												
Federal Signal												
Alamo												
Douglas Dynamics												
Terberg-RosRoca												
Aebi-Schmidt												
Faun												
Fayat												
Hako												
Boschung												
Cappellotto												
Kaiser												
Zoomlion												



Net sales by region

Bucher Municipal

CHFm





Key figures – first half

Bucher Municipal

CHFm	J	lanuary – June			Change in	Full year
	2021	2020	%	% ¹⁾	% ²⁾	2020
Order intake	298	225	32.2	28.9	25.2	460
Net sales	256	215	19.0	15.8	12.2	462
Order book	204	165	23.6	20.3	17.3	157
Operating profit (EBITDA) in % of net sales	22 8.6%	13 5.8%	75.2			38 8.1%
Operating profit (EBIT) in % of net sales	17 6.5%	8 3.6%	112.8			28 6.0%
Employees at closing date ³⁾	2'348	2'309	1.7		-0.8	2'327



¹⁾ Adjusted for currency effects

²⁾ Adjusted for currency and acquisition effects

³⁾ June 2020: 2'314 employees, of whom 5 on short-time work

Sales growth with good demand

Bucher Municipal: Outlook for 2021

Demand developing positively

- Recovery led by key European markets
- Newly launched electrified products, particularly in the sweeper and winter maintenance equipment businesses

Full-year consolidation and integration of Spoutvac, the Australian manufacturer of sewer cleaning vehicles

Production hampered by COVID-19 measures and problems in the supply chain, in particular for chassis

For 2021: Rise in sales and in operating profit margin compared to 2020 due to better utilisation of production capacity and efficiency gains



Bucher Hydraulics

Customised drive systems







Valves



Subsystems



Tailor-made customer solutions



Motors



Cylinders



Power packs

Agricultural machinery



Construction equipment



Public

Materials handling




Industry



Other segments: Mining/tunnelling, energy technology, municipal vehicles, elevator technology, high-voltage switch gear

Investment in the future

Strategic focus of Bucher Hydraulics



Leverage electrification and broaden product offering

- Extend new AX axial piston line, particularly suitable for electric-powered machines
- Develop innovative electrohydraulic subsystems
- Ongoing expansion of product line in the lower price segment



Leading manufacturer with wide range of products

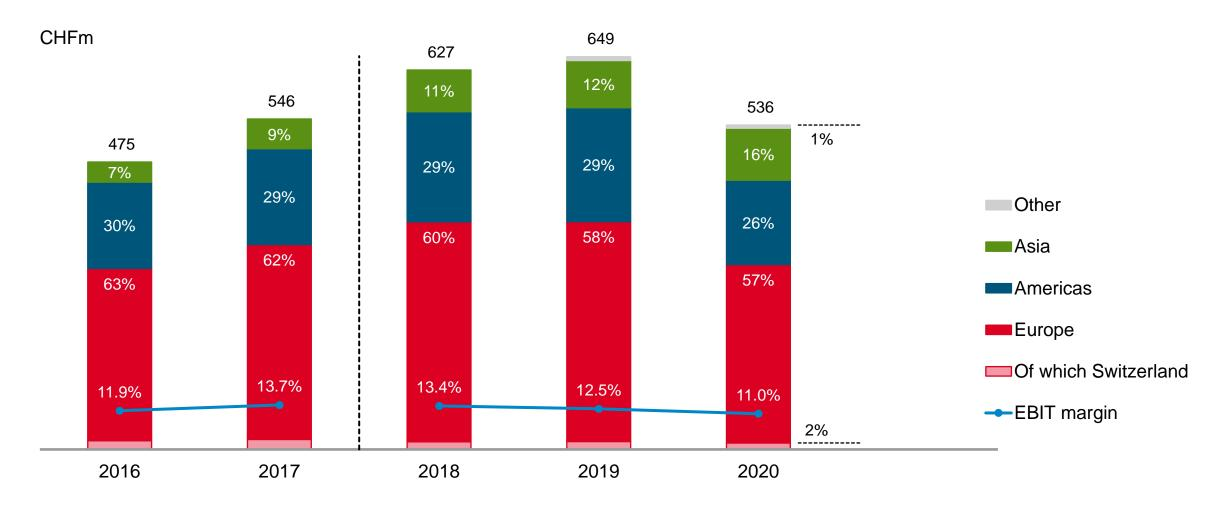
Bucher Hydraulics

Competitors	Pumps			Valves				Motors and cylinders			Accessories			Power packs				
	Piston	Vane	Gear	Industrial (Cetop)	Servo	Direc- tional spool	Car- tridge	HIC	Spe- cial	Gear			Elec- tronics	Accumu- lators	Filters	Other	Com- pact	Con- trac- ting
Bucher Hydraulics																		
Parker (USA)																		
Eaton (USA)																		
Rexroth (DE)																		
Danfoss (DK)																		
Hydac (DE)																		
HAWE (DE)																		
Dana (IT)																		
Interpump (IT)																		
Argo-Hytos (DE)																		
Moog (USA)																		
Concentric (SE)																		
Husco (USA)																		
Sun Hydraulics (USA)																		
Hydraforce (USA)																		



Net sales by region

Bucher Hydraulics





Key figures – first half

Bucher Hydraulics

CHFm	Ja	nuary – June		Change in	Full year	
	2021	2020	%	% ¹⁾	2020	
Order intake	429	259	66.0	66.5	561	
Net sales	338	268	26.3	26.8	536	
Order book	225	100	124.2	124.9	134	
Operating profit (EBITDA) in % of net sales	57 16.8%	36 13.6%	56.5		81 15.1%	
Operating profit (EBIT) in % of net sales	46 13.5%	25 9.5%	80.3		59 11.0%	
Employees at closing date ²⁾	2'689	2'278	18.0		2'537	



¹⁾ Adjusted for currency effects

²⁾ 2'691 employees (FTEs), of whom 2 on short-time work (June 2020: 2'558 employees, of whom 280 on short-time work)

Dynamic momentum in hydraulic markets continues

Bucher Hydraulics: Outlook for 2021

Very high demand in all key regions and segments

- Marked upward trend in America and Europe following China
- Strong demand in the agricultural machines, materials handling and construction machinery segments

Very high capacity utilisation; challenging to make necessary adjustments to production capacity


Focus on electrohydraulics: with acquisition of Lenze Mobile Drives in early July, division positions itself in rapidly growing market for electrohydraulic solutions

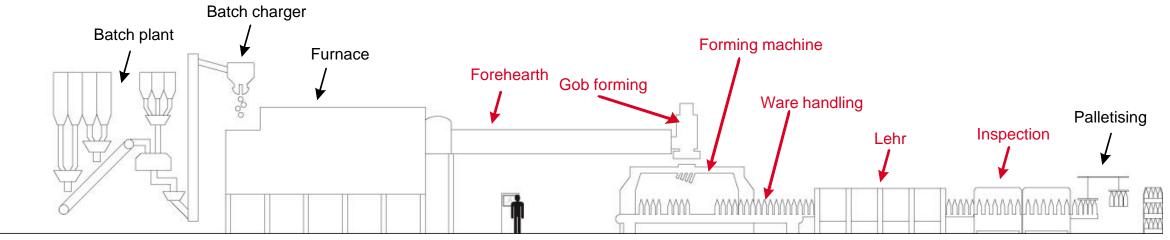
For 2021: Despite challenges in production, marked growth in sales and in operating profit margin compared to 2020



Bucher Emhart Glass

Glass container manufacturing equipment






Glass container manufacturing process

Further strengthening of market position

Strategic focus of Bucher Emhart Glass



Drive customers' production efficiency

- Provide customers with "End to End" solutions and automation technologies to integrate the "hot end" to the "cold end"
- Expand services, e.g. "Training under glass"
- Develop inspection machine business



World's leading machinery manufacturer

Bucher Emhart Glass

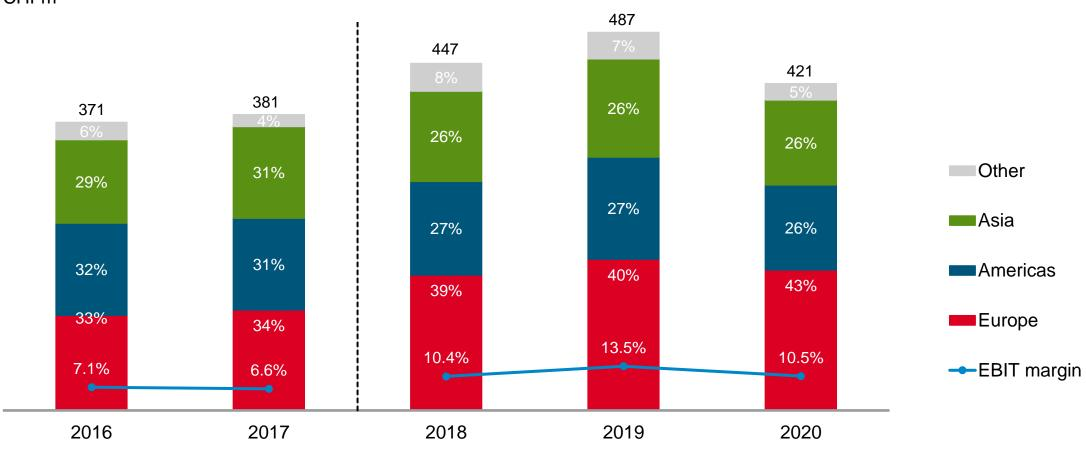
Competitors				Cold end							
			Gob forming	IS forming machine							
	Furnace	Forehearth	Feeder and shear	NIS	NIS AIS IS		Ware handling	Lehr	Inspection	Palletising	Wrapping
Bucher Emhart Glass											
Bottero (IT)											
Heye (DE)											
Sklostroj (CZ)											
BDF (IT)											
Competitors (CN)											
Tiama (FR)											
Sorg											
Horn											



Net sales by region

Bucher Emhart Glass







Key figures – first half

Bucher Emhart Glass

CHFm	J	anuary – June		Change in	Full year
	2021	2020	%	% ¹⁾	2020
Order intake	235	134	74.8	70.6	317
Net sales	172	179	-3.9	-6.2	421
Order book	221	214	3.2	0.8	155
Operating profit (EBITDA) in % of net sales	28 16.4%	20 11.0%	43.1		53 12.7%
Operating profit (EBIT) in % of net sales	24 13.7%	15 8.4%	57.0		44 10.5%
Employees at closing date	1'565	1'694	-7.6		1'611



¹⁾ Adjusted for currency effects

Further increase in demand

Bucher Emhart Glass: Outlook for 2021

Higher production capacity utilisation in the second half of the year

- Upturn in project business for glass-forming machines due to easing of restrictions in the gastronomic sector and at major public events
- Increased approval of investment projects by customers

Persistent hindrances in travel and logistics as well as in Malaysia due to new restrictions caused by COVID-19

For 2021: Slight decrease in sales due to low capacity utilisation in the first quarter; higher operating profit margin compared to 2020 thanks to the product mix, despite rising personnel and material costs during the rest of the year



Bucher Specials

Individual businesses

Bucher Vaslin



Winemaking equipment



Bucher Unipektin





Equipment for fruit juice processing, beer filtration and drying

Bucher Landtechnik





Agricultural distributorship in Switzerland

Jetter



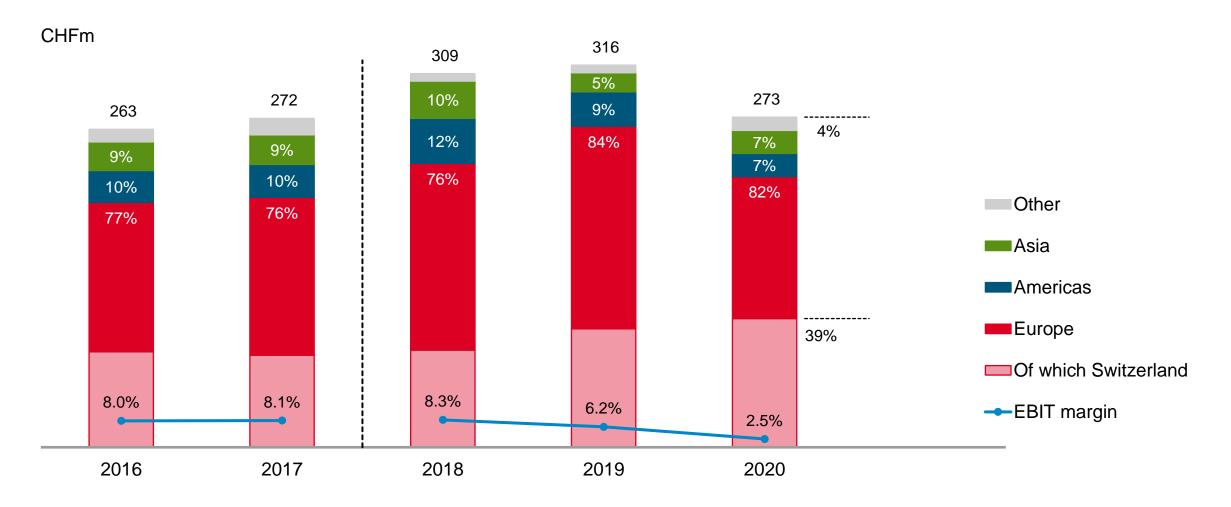




Public

Net sales by region

Bucher Specials





Key figures – first half

Bucher Specials

CHFm		January – June			Full year	
	2021	2020	%	% ¹⁾	% ²⁾	2020
Order intake	179	127	41.0	39.7	31.8	261
Net sales	149	137	8.4	7.5	7.1	273
Order book	106	72	47.8	46.3	26.0	70
Operating profit (EBITDA) in % of net sales	14 9.4%	7 5.0%	105.9			12 4.4%
Operating profit (EBIT) in % of net sales	12 7.9%	5 3.4%	154.3			7 2.5%
Employees at closing date ³⁾	941	908	3.6		2.0	868



¹⁾ Adjusted for currency effects

²⁾ Adjusted for currency and acquisition effects

³⁾ 960 employees (FTEs), of whom 19 on short-time work (June 2020: 967 employees, of whom 59 on short-time work)

Decreasing uncertainties thanks to recovery in beverage industry

Bucher Specials: Outlook for 2021

Increasing investments in project business

- Bucher Vaslin: Recovery of sales mainly in Europe and the USA
- Bucher Unipektin: Continued good after sales business, but also recovery in equipment for processing core and stone fruit as well as beer filtration
- Bucher Landtechnik: Continuation of positive development of previous year
- Jetter: Increase in sales due to recovery in glass industry

For 2021: Significant growth in sales compared with 2020 and operating profit margin in the mid-to-high single-digit range thanks to the cost-savings measures put in place





Outlook and trends

Marked increase in sales and operating profit margin

Group: Outlook for 2021

Continuation of economic recovery; however, pandemic-related uncertainties will persist; in addition, difficulties in procurement, logistics and recruitment

- Kuhn Group: Marked rise in sales and operating profit margin
- Bucher Municipal: Growth in sales and higher operating profit margin
- Bucher Hydraulics: Marked growth in sales and operating profit margin
- Bucher Emhart Glass: Slight decrease in sales and higher operating profit margin
- Bucher Specials: Marked growth in sales and operating profit margin in the mid-to-high single-digit range

For 2021: Marked increase in sales, operating profit margin and profit for the year versus 2020



Long-term earnings targets

Outlook and trends

			IFRS						FER
			Full year			Full year	Janua	ry – June	
EBIT margin in %	2016	2017	2018	2018	2019	2020	2020	2021	Targets
Kuhn Group	8.0	8.6	8.1	8.7	8.3	8.3	8.8	12.5	12
Bucher Municipal	3.7	6.1	9.0	9.5	8.4	6.0	3.6	6.5	9
Bucher Hydraulics	11.9	13.7	13.1	13.4	12.5	11.0	9.5	13.5	12
Bucher Emhart Glass	7.1	6.6	10.1	10.4	13.5	10.5	8.4	13.7	10
Bucher Specials	8.0	8.1	7.8	8.3	6.2	2.5	3.4	7.9	10
Bucher Industries	7.1	8.6	9.1	9.5	9.2	7.4	7.0	11.2	>10
Group and divisions	2016	2017	2018	2018	2019	2020	2020	2021	Target
RONOA after tax	9.7	13.2	15.7	19.6	19.0	13.5	11.6	25.1	>20



Regionally divergent trends

require a geographically adapted strategy

Trends Developed countries Emerging markets 徝 Efficiency/sustainability Mechanisation/urbanisation Stricter environmental **Topics** Market access regulations Innovation Localisation Sensors, data, networking Compliance Electrification Precision farming

Selected projects



- Electrification municipal equipment
- Electrohydraulic system solutions
- "End to End" glass forming

- Kuhn Group in the east
- Expansion of Bucher Municipal Asia
- Selected acquisitions



Contact for investors and financial analysts

T +41 58 750 15 50 ir@bucherindustries.com bucherindustries.com