# Group presentation



April 2020



## **Bucher Industries**



### The five divisions of Bucher Industries

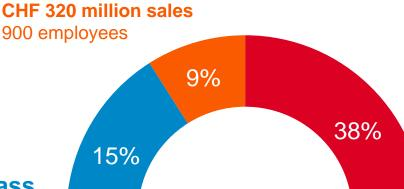


## CHF 3.1 billion sales, 13'100 employees, 9.2% EBIT margin

**Bucher Industries 2019** 



**Bucher Specials CHF 320 million sales** 



17%

Kuhn Group
CHF 1'180 million sales
5'200 employees



Bucher Emhart Glass
CHF 490 million sales
1'800 employees



**Bucher Hydraulics** 

CHF 650 million sales 2'800 employees

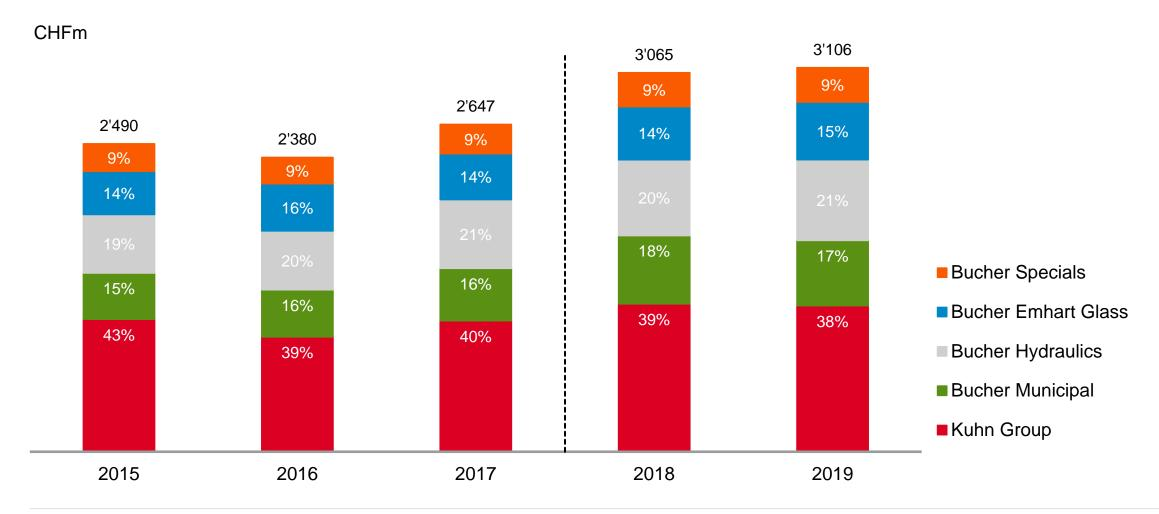






## Net sales by division

**Bucher Industries 2019** 





### Number 1 in selected markets



#### **Kuhn Group**

World market leader in forage harvesting machinery and feed mixers



#### **Bucher Municipal**

European market leader in sweepers



#### **Bucher Hydraulics**

World leader in hydraulic power packs



#### **Bucher Emhart Glass**

World market leader in glass container manufacturing equipment



#### **Bucher Specials**

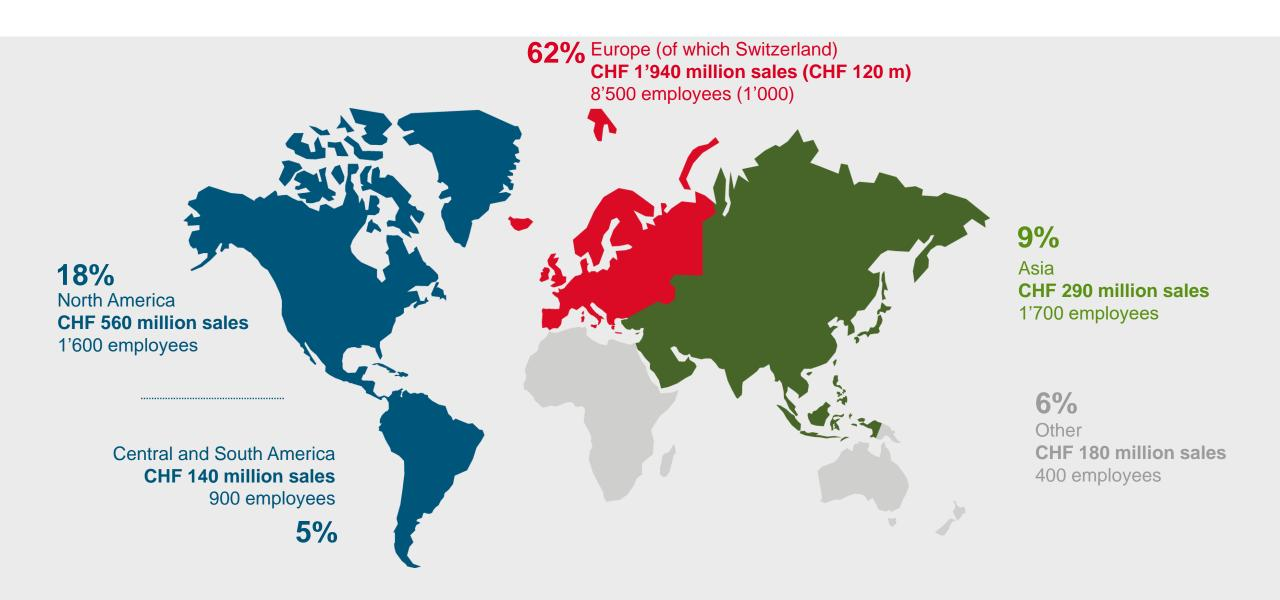
World market leader in fruit juice and winemaking equipment

## International Group

More than 40 manufacturing locations and development sites on five continents

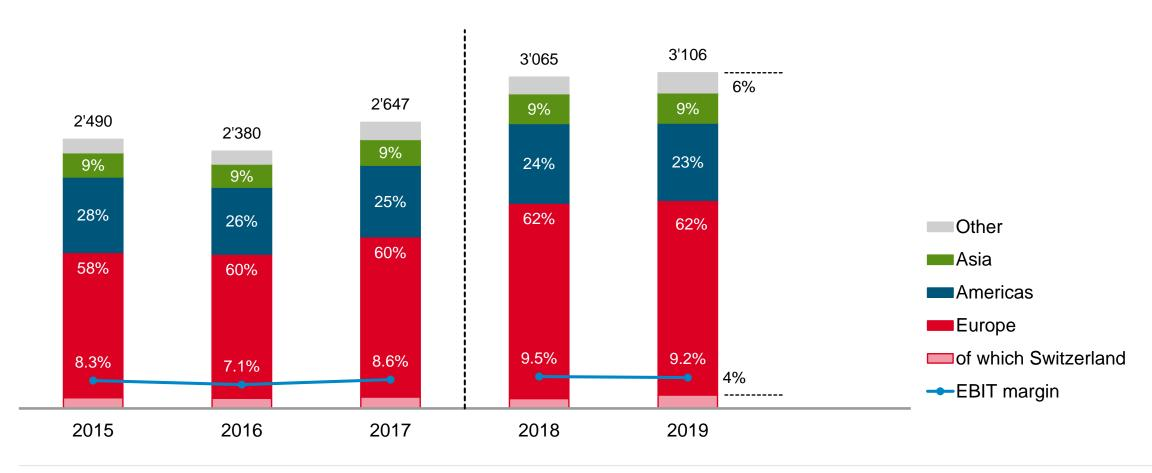


### International Group



## Net sales by region

#### CHFm





### **Aspirations**

Diversified group

in mechanical and vehicle engineering

Technological leadership

for a strong market position

Solid balance sheet

for long-term, industrial independence

Decentralised responsibility

for products, markets and results in the divisions; centrally co-ordinated

Strengthening

of divisions

Increase in enterprise value

(RONOA > WACC)



### **Principles**

#### High level of independence for divisions

- No competition for resources and responsibilities
- Exchange of experiences on specialist topics

#### Leadership by

- Strategic planning
- Key financial figures
- Standardised values and prescribed governance requirements
- Division management appointments
- Selected, operational projects

#### Lean corporate centre structure

With approx. 30 employees



### Good result despite lower demand

Group: 2019 at a glance

Slight 1% increase in sales over the excellent previous year, operating profit margin of 9.2% fell slightly short of the 2018 level

- Kuhn Group: Difficult situation in the North American market, sales and operating profit margin slightly lower than in the previous year
- Bucher Municipal: Sales at the same high level as previous year despite weaker demand
- Bucher Hydraulics: Sharp drop in demand after exceptionally dynamic previous year, slight increase in sales
- Bucher Emhart Glass: Trend toward increased use of glass containers, sales and operating profit reached record high
- Bucher Specials: Challenges for Bucher Unipektin, positive development in the other business units



## Key figures

CHFm					Change in
	2019	2018	%	% <sup>1)</sup>	%2)
Order intake	3'008	3'206	-6.2	-3.6	-5.6
Net sales	3'106	3'065	1.4	4.0	1.8
Order book	1'019	1'137	-10.4	-7.8	-7.9
Operating profit (EBITDA) as % of net sales	368 11.9%	374 12.2%	-1.6		
Operating profit (EBIT) as % of net sales	285 9.2%	292 9.5%	-2.6		
Employees at 31 December	13'107	13'054	0.4		-0.6
Average employees	13'280	12'636	5.1		2.6



Adjusted for currency effectsAdjusted for currency, acquisition and divestment effects

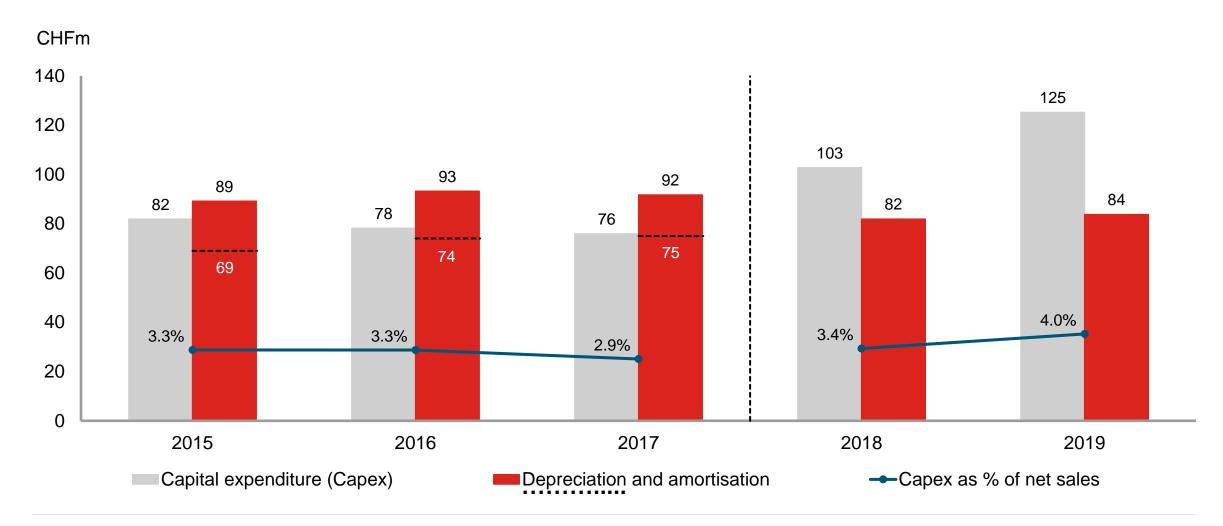
## Key figures

CHFm			Change in
	2019	2018	%
Profit for the year as % of net sales	228 7.3%	226 7.4%	0.9
Earnings per share in CHF	21.92	21.80	0.6
Capital expenditure	125	103	21.9
Operating free cash flow	163	101	61.6
Net cash/debt	215	159	34.7
Equity as % of total assets (equity ratio)	1'393 54.7%	1'296 51.0%	7.5
Net operating assets (NOA) average return (RONOA) after tax in %	1'214 19.0%	1'156 19.6%	5.1



## Capital expenditure

Invested capital: Fixed and intangible assets





### Key investment projects

Fixed and intangible assets

#### **Kuhn Group**

"MGM Monswiller" extension near Saverne, France

Doubling of production halls in response to growing need for large agricultural machinery. Expected to be completed during summer of 2020.



#### **Bucher Municipal**

Production extension in Ventspils, Latvia

Assembly line built specifically for the serial production of the new "CityCat V20e" at the compact sweeper production site.



#### **Bucher Hydraulics**

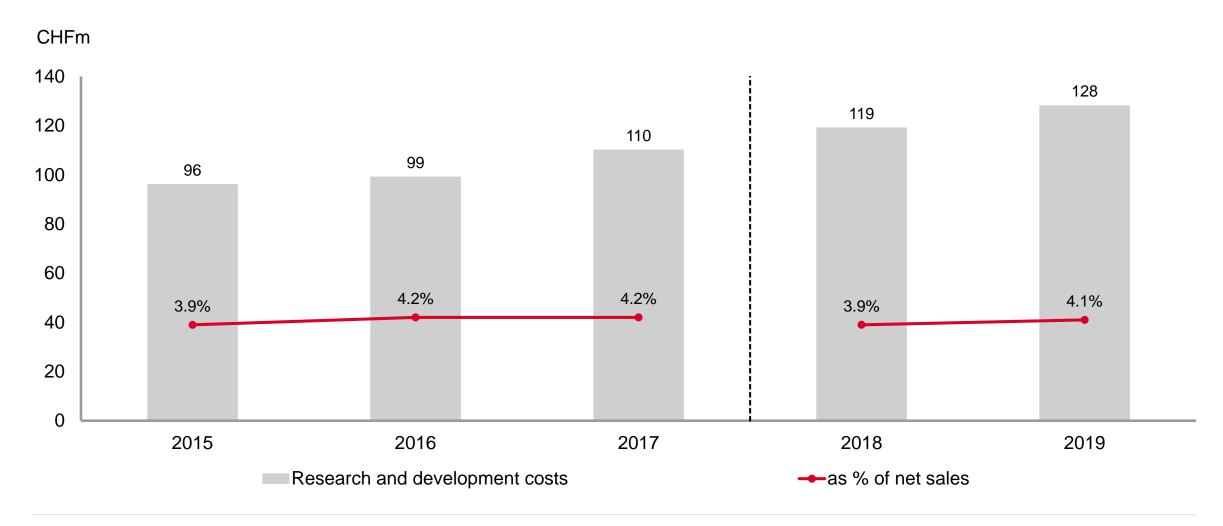
Expansion of production capacity in Gurgaon, India

Further development of a new product line for less demanding applications in the lower price segment.





## Research and development costs





### Selected development projects

#### **Bucher Municipal**

Electrification of all product groups

"CityCat V20e": Battery is based on the latest technology and has been specially developed for use in this compact sweeper.



#### **Bucher Hydraulics**

Innovative axial piston line AX pumps and AX motors

The AX series offers an exceptionally high efficiency rate in a wide range of rotational speeds as well as lowspeed, smooth, accurate movements.



#### **Bucher Vaslin**

"Maestro": Add-on to the "Bucher XPert" grape press

"Maestro" controls all four phases of a complete cycle, improves productivity and delivers extensive information about the pressing process.





### M&A transactions 2018

#### Bucher Emhart Glass

Sanjin, China



Purchase of remaining shares (37%)

Net sales<sup>1)</sup> CHF 55 million

Employees 800

#### Bucher Hydraulics

Wuxi Deli, China



Joint Venture (70%)

Nettoumsatz<sup>1)</sup> CHF 40 Mio.

Mitarbeitende 300

#### Kuhn Group

Artec, France



Purchase of remaining shares (62%)

Net sales<sup>1)</sup> CHF 20 million

Employees 60

#### Bucher Specials

Import business of Grunderco, Switzerland



**Asset Deal** 

Net sales<sup>1)</sup> CHF 20 million

Employees 30



<sup>1)</sup> before acquisition

### M&A transactions 2019 – 2020

2019

Bucher Municipal

Zynkon, China



Net sales<sup>1)</sup> CHF 14 million

Employees 110

Bucher Emhart Glass

Refractory business, USA



Asset Deal, sold to Rath Group

Net sales<sup>1)</sup> CHF 9 million

Employees

Bucher Specials

Elan Systems, Hungary



Emhart Glass

**Bucher** 

Symplex, Germany



2020

Bucher Municipal

Eurovoirie, France



Bucher Specials

> Luzzysa, Spain



Net sales<sup>1)</sup> CHF 3 million

Employees 20

Net sales<sup>1)</sup> CHF 8 million

Employees 35

Net sales<sup>1)</sup> CHF 34 million<sup>2)</sup>

Employees 75

Net sales<sup>1)</sup> CHF 4 million

Employees 20

Colour coding:

Acquisition

Divestment

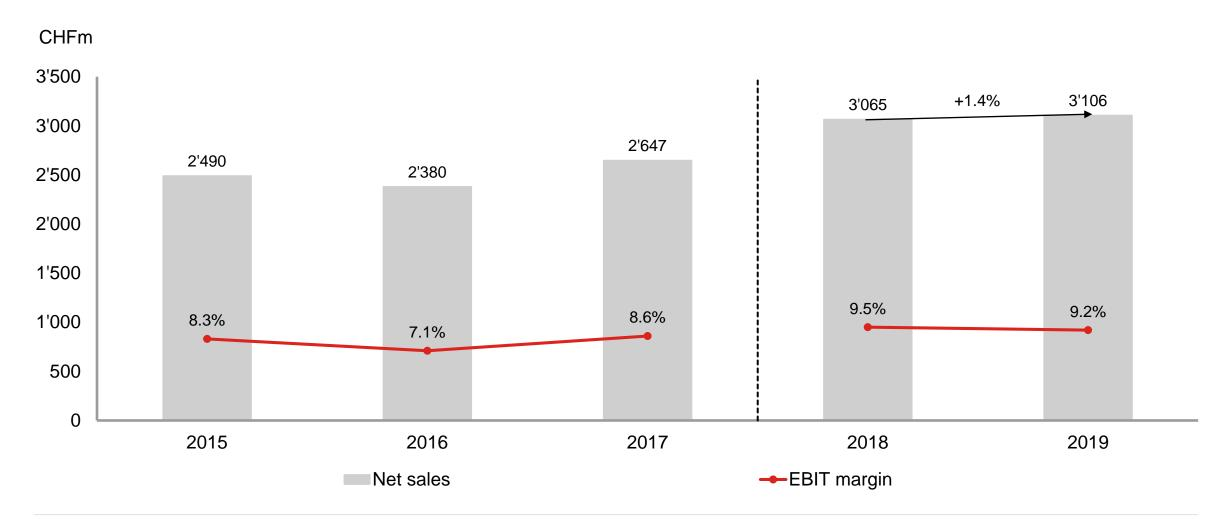


<sup>1)</sup> before acquisition/divestment

<sup>2)</sup> of which more than half with Bucher Municipal equipment

### Record sales despite weaker demand

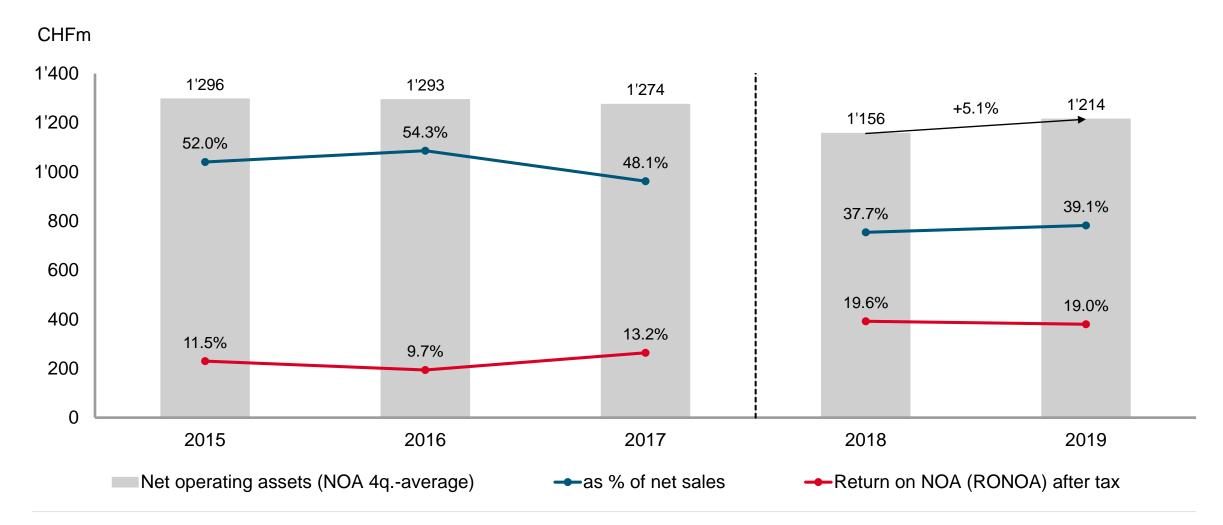
Performance: Net sales and EBIT margin





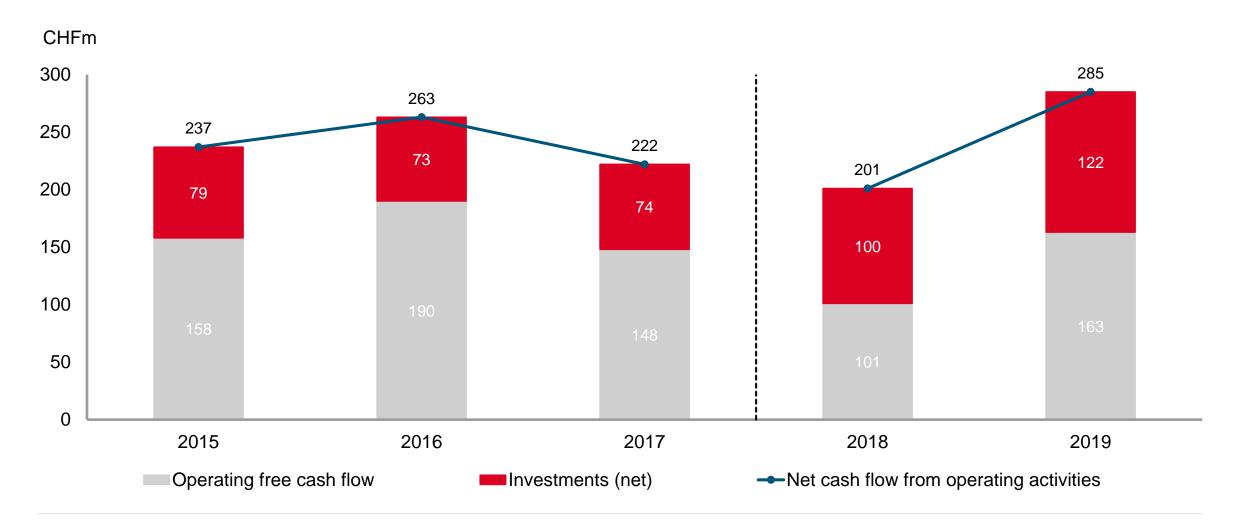
### Increase in NOA in percentage of sales

Invested capital: Net operating assets (NOA)



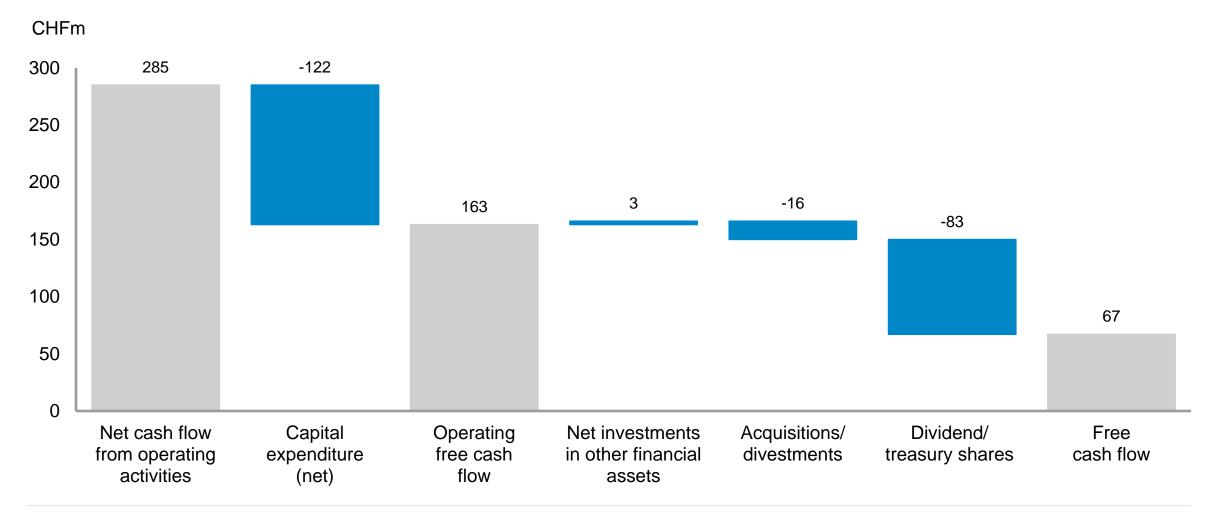


### Cash flow and investments



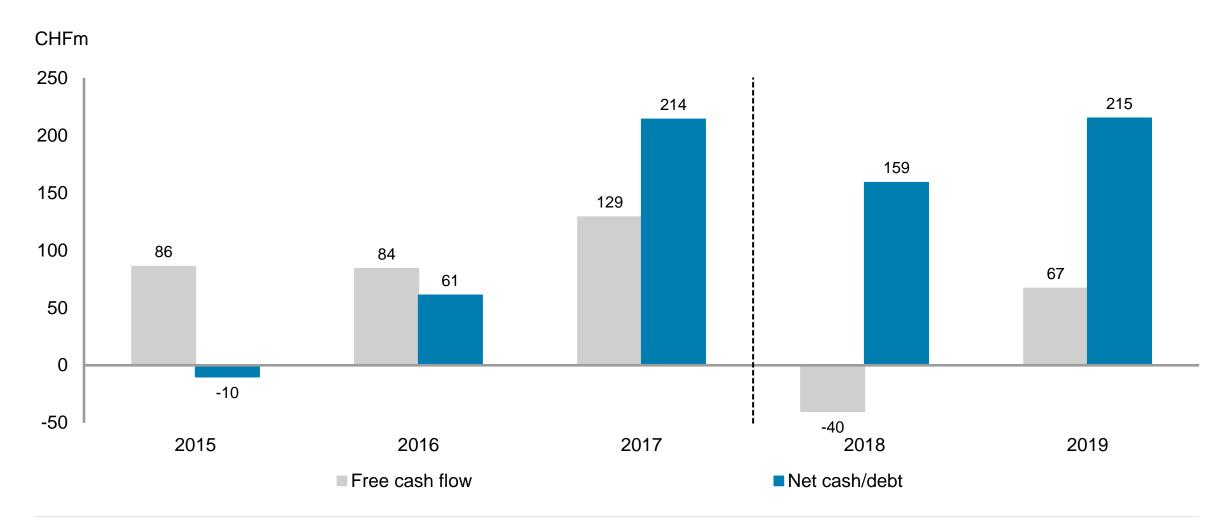


### Positive free cash flow with brisk investment activity



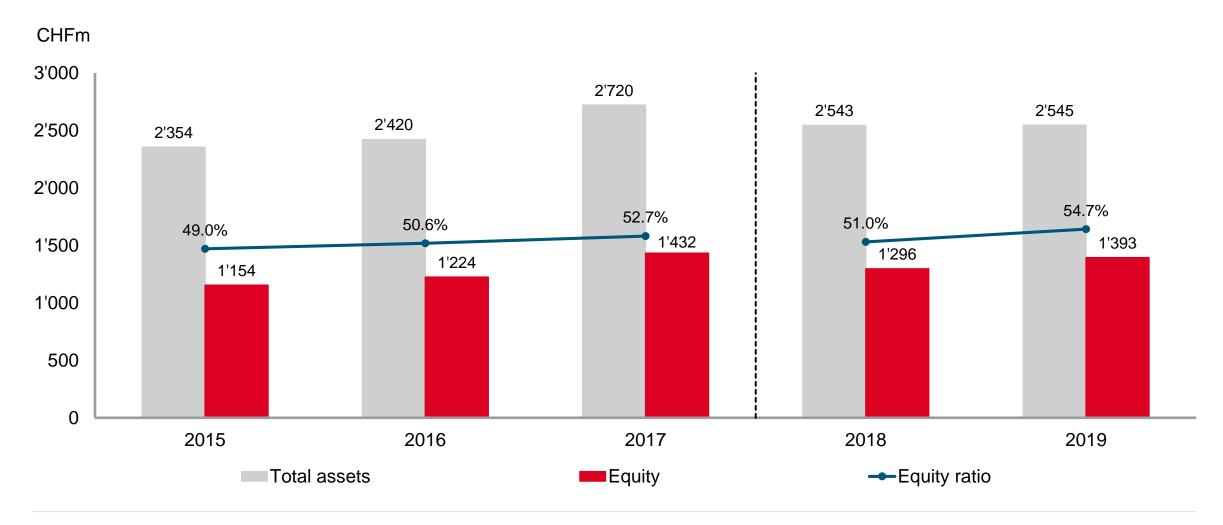


## High net cash thanks to positive free cash flow





### Solid balance sheet with an equity ratio of 55%





## Operating profit by division

CHFm	EBIT	EBIT margin	EBIT	EBIT margin
	2019	2019	2018	2018
Kuhn Group	98	8.3%	104	8.7%
Bucher Municipal	46	8.4%	51	9.5%
Bucher Hydraulics	81	12.5%	84	13.4%
Bucher Emhart Glass	66	13.5%	47	10.4%
Bucher Specials	20	6.2%	26	8.3%
Other/consolidation	-26		-20	
Bucher Industries	285	9.2%	292	9.5%





Divisions

### Kuhn Group

### Specialised agricultural machinery

#### **Arable farming**











Ploughing

Tillage

Seeding

Fertilisation

Spraying

#### **Dairy and livestock farming**









Landscape maintenance



Hay and forage harvesting

Feed storage

Bedding and feeding

Manure spreaders

Hedge cutters



### Difficult situation in the North American market

Kuhn Group: 2019 at a glance

#### Markets heterogeneous but increasingly challenging overall

- USA: Further deterioration in the situation for agricultural producers, farms undergoing consolidation at an increased pace
- Europe: Demand for machinery for the dairy and livestock sector satisfactory
- Brazil: Good performance

Order intake down by 6% and sales by 2%

#### Operating profit margin slightly below previous year at 8.3%

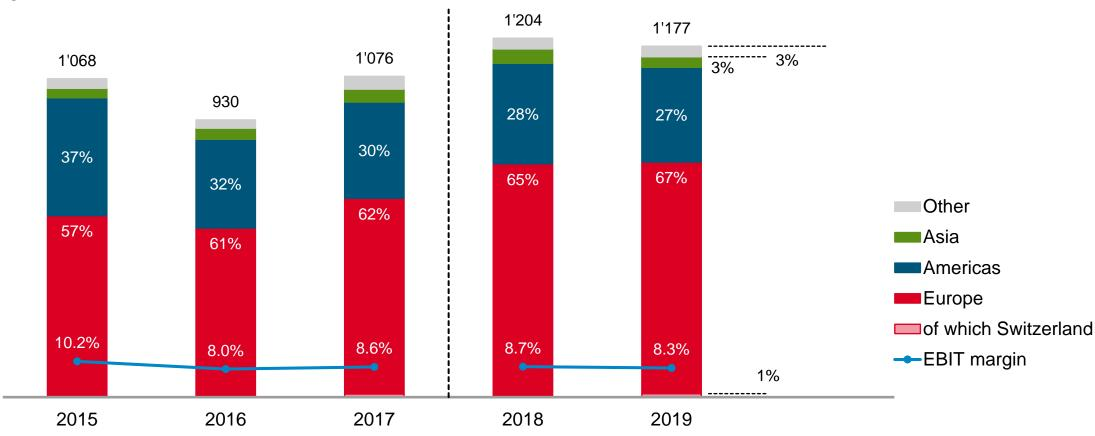
- Difficult situation in the North American market
- Efficiency gains in Europe and Brazil and higher prices in Europe



## Net sales by region

### Kuhn Group

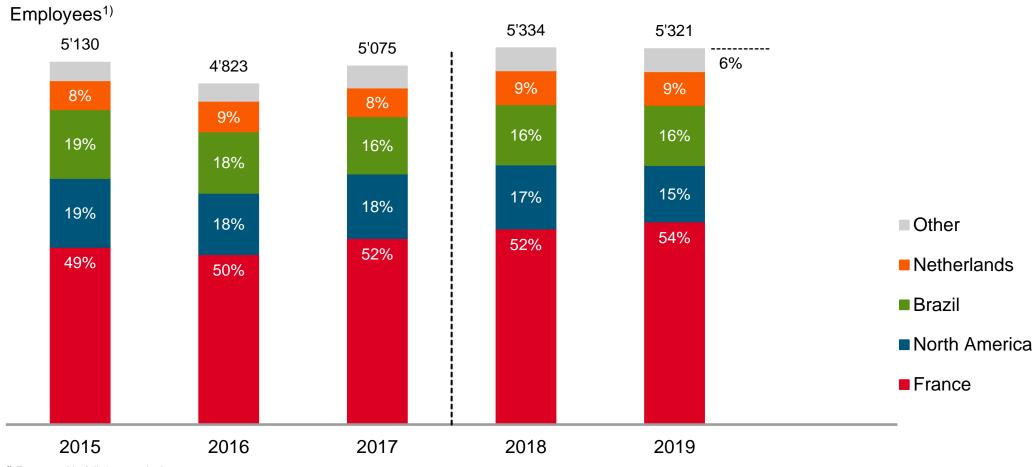






## Number of employees by region

### Kuhn Group



<sup>1)</sup> Expressed in full-time equivalents; average



## World market for agricultural machinery

### Kuhn Group

#### Market served by Kuhn Group

	70
arm tractors	28

ume:	Farm tractors	44%	28
market volume: A estimate)	Harvesting machinery	44	16
	Hay and silage making machinery		7
al machi ' billion (	Tillage	26%	8
World agricultural machinery Around EUR 107 billion (VDN	Seeding, planting, fertilising and spraying machinery	26	11
World a	Other agricultural machinery and attachments and parts		30

Source: Freedonia – VDMA 2018/2019

0/2

## Complete product range under one brand

### Kuhn Group

	Hay and forage				Hedge	Feed	Tillage e	Tillage equipment		Seeders		Sprayers	Tractors	Harvesters
	Mowers	Tedders	Rakes	Balers	cutters	mixers	driven	non-driven	drilling	precision	Spreaders	. ,		self-propelled
Kuhn Group														
John Deere							_							
CNH														
AGCO														
Claas														
Krone														
Amazone														
Pöttinger														
Kubota/KVE/ Great Plains														
Exel / Hardi														
Lemken														
Horsch														
Väderstad														
SDF														
Maschio														



### Market position

Kuhn Group



## World's leading manufacturer of specialised and tractor-related agricultural equipment

- Comprehensive range of agricultural machinery
- World market leader in hay and forage harvesting machinery and feed mixers
- Leader in tillage, fertilisation and planting and seeding equipment
- Strong market positions in Europe and in North and South America
- Extensive network of independent dealers and distributors
- Products and services marketed worldwide under the Kuhn brand



## **Bucher Municipal**

Municipal vehicles and winter maintenance equipment

#### **Compact sweepers**





Truck mounted sweepers





Winter equipment





Sewer cleaning



**Refuse collection** 



# Good capacity utilisation despite weaker demand

Bucher Municipal: 2019 at a glance

Order intake down by 6% compared to very strong previous year

Decline in all product groups except winter maintenance equipment

#### Sales maintained exceptionally high level of previous year

- Strong order book at start of the reporting period
- Good capacity utilisation and ability to deliver

#### Operating profit margin fell short of previous year at 8.4%

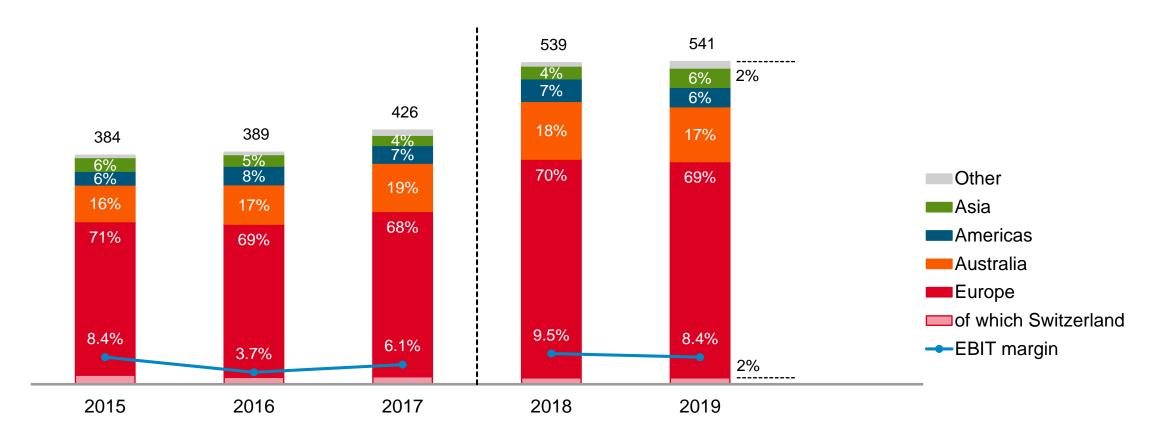
- Consolidation of Zynkon
- Integration costs
- Higher expenditure for research and development



# Net sales by region

#### **Bucher Municipal**

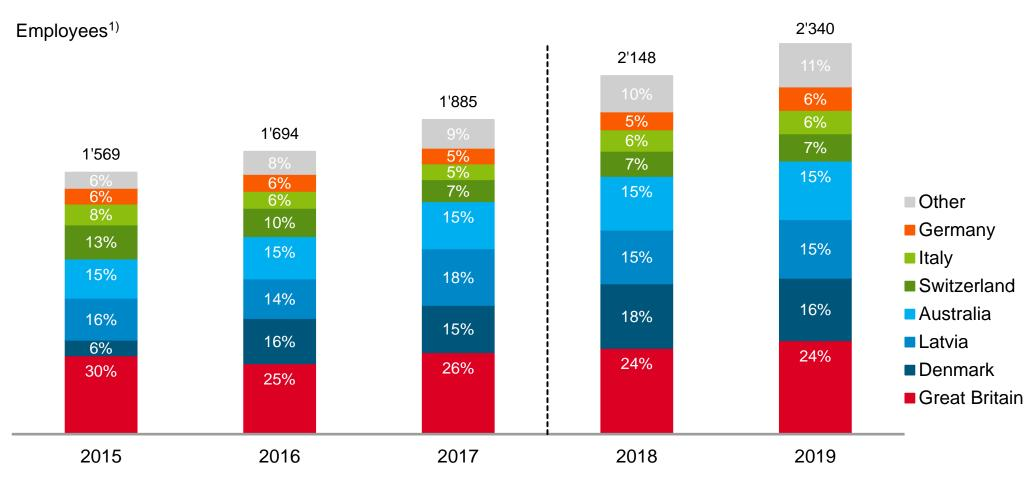
CHFm





# Number of employees by region

#### **Bucher Municipal**



<sup>1)</sup> Expressed in full-time equivalents; average



# Complete product range under one brand

#### **Bucher Municipal**

Competitors		Swe	epers		Refuse vehicles			Wir	nter maintena	Vacuum tankers		
	Vac	uum	Mechanical									
	Compact	Truck mounted	Compact	Truck mounted	Front	Rear	Side	Spreaders	Ploughs	Snow blowers	Municipal	Industry
Bucher Municipal												
Federal Signal												
Alamo												
Douglas Dynamics												
Terberg-RosRoca												
Aebi-Schmidt												
Faun												
Fayat												
Hako												
Boschung												
Cappellotto												
Kaiser												
Zoomlion												



## Market position

#### **Bucher Municipal**



Leading supplier of municipal vehicles for use in cleaning and clearance work in public and private traffic areas

- Comprehensive product range for the municipal vehicles market
- European market leader in sweepers and winter maintenance
- Market leader in sweepers in Great Britain
- Market leader in refuse collection vehicles and sweepers in Australia
- Market leader in sewer cleaning in Scandinavia and Great Britain



# **Bucher Hydraulics**

#### Customised drive systems







Valves



Subsystems



Tailor-made customer solutions



Motors



Cylinders



Power packs

#### **Agricultural machinery**



**Construction equipment** 



**Materials handling** 



Industry



Other segments: Mining/tunnelling, energy technology, municipal vehicles, elevator technology, high-voltage switch gear



# Slight increase in sales despite strongly declining demand

Bucher Hydraulics: 2019 at a glance

#### Order intake down by 20%

- Decline in most markets and segments
- Very dynamic previous year influenced by early orders placed to avoid bottlenecks
- Corresponds overall to the trend in the hydraulics market

#### Sales up by 4%

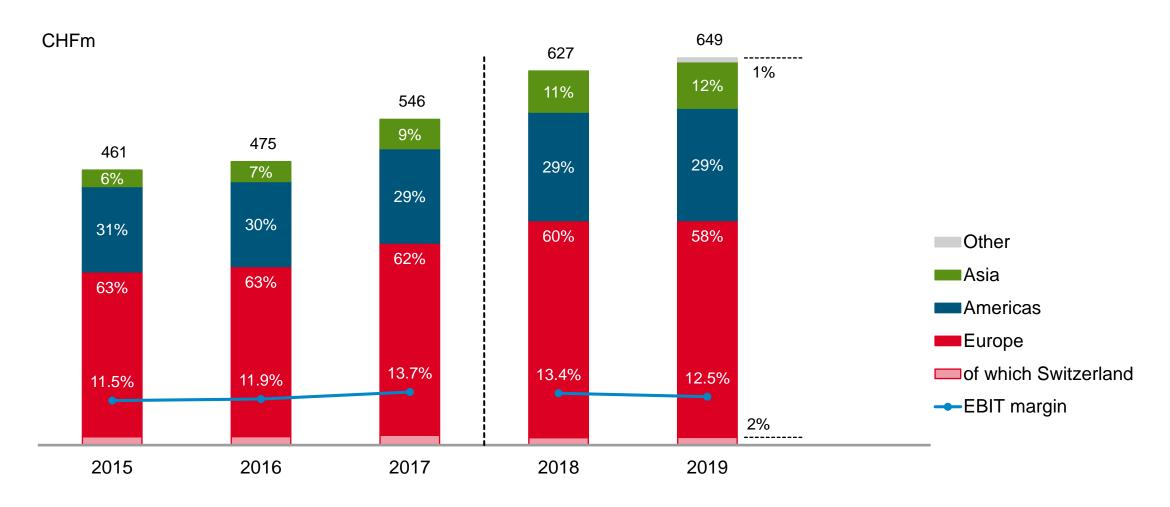
- Strong order book at start of the reporting period
- Full-year consolidation of Bucher Hydraulics Wuxi

#### Operating profit margin of 12.5% down from the previous year

- Expenditure related to product development and capacity expansion
- Integration of Bucher Hydraulics Wuxi
- Higher material prices

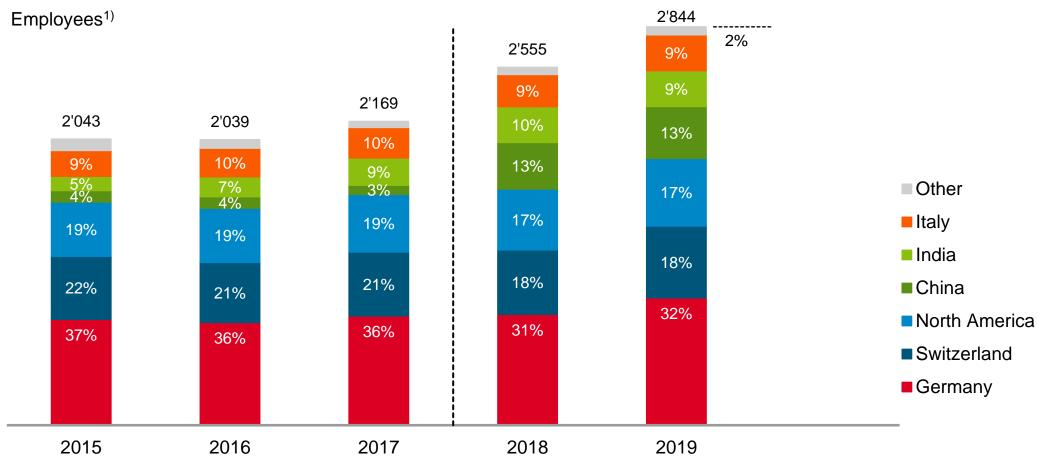


# Net sales by region





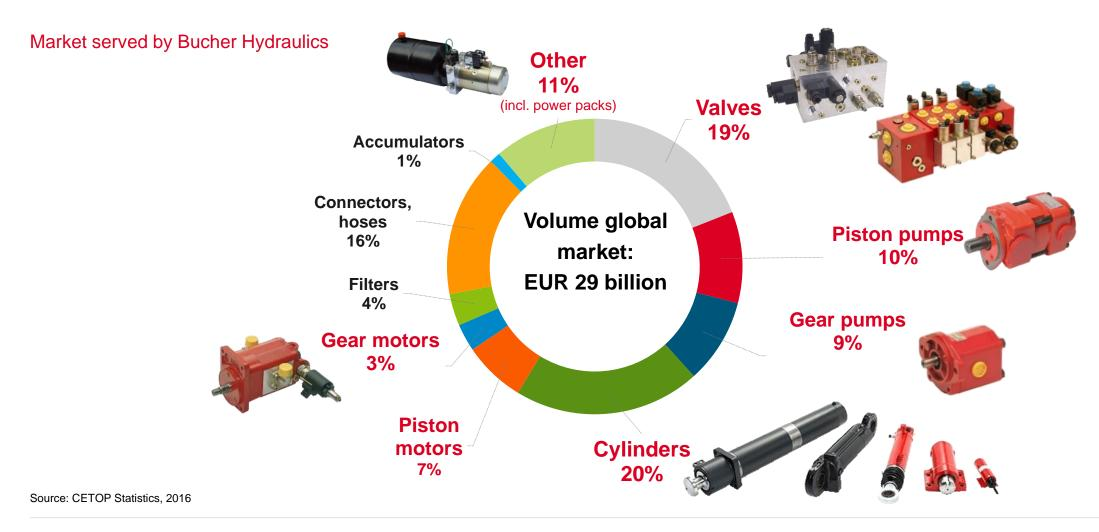
# Number of employees by region



<sup>1)</sup> Expressed in full-time equivalents; average



## World hydraulics component market





# Complete product range under one brand

	Pumps			Valves					Motors & cylinders			Accessories			Power packs			
Competitors	Piston	Vane	Gear	Industrial (Cetop)	Servo	Direc- tional spool	Car- tridge	HIC	Spe- cial	Gear	Piston	Cylin- ders	Elec- tronics	Accumu- lators	Filters	Other	Com- pact	Con- trac- ting
<b>Bucher Hydraulics</b>																		
Parker (USA)																		
Eaton (USA)																		
Rexroth (DE)																		
Danfoss (DK)																		
Hydac (DE)																		
HAWE (DE)																		
Dana (IT)																		
Interpump (IT)																		
Argo-Hytos (DE)																		
Moog (USA)																		
Concentric (SE)																		
Husco (USA)																		
Sun Hydraulics (USA)																		
Hydraforce (USA)																		



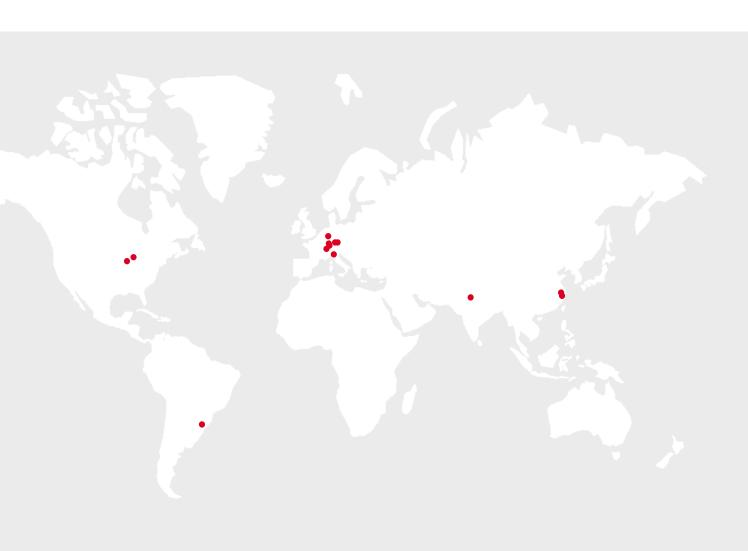
# Market position

#### **Bucher Hydraulics**



# Leading international manufacturer of modern hydraulic systems

- European market leader in mobile and elevator hydraulics
- World leader in manufacturing hydraulic power packs
- Strong presence in the USA
- Expansion in India and China
- Concentration on customer-specific drive solutions



### **Bucher Emhart Glass**

Glass container manufacturing equipment

#### Hot End Cold End



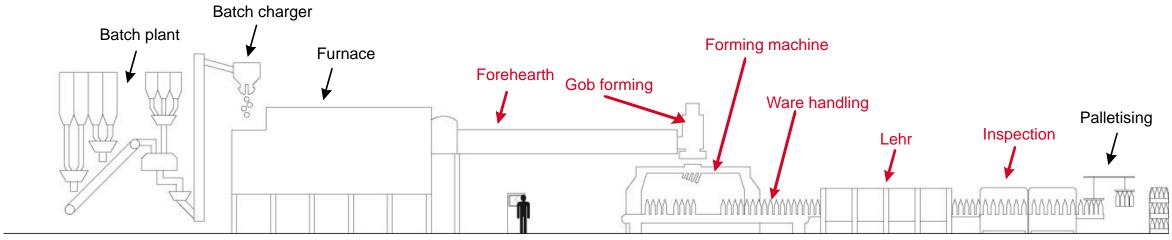




Gob forming

Glass-forming machine

Inspection



Glass container manufacturing process



# Record business volumes and operating profit

Bucher Emhart Glass: 2019 at a glance

Continuing trend toward use of glass instead of plastic containers

Momentum eased at a very high level towards the end of 2019

Order intake up by 5% and sales by 9%

Order book still well above the already high level of the previous year

#### Operating profit margin at record high of 13.5%

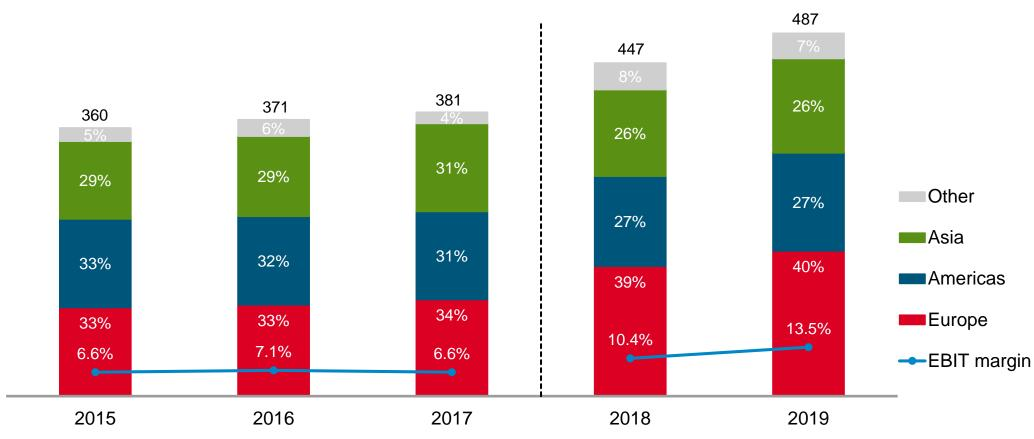
- Production capacity fully utilised
- Technologically sophisticated project business
- Efficiency gains in China
- Positive one-time effects



# Net sales by region

#### **Bucher Emhart Glass**

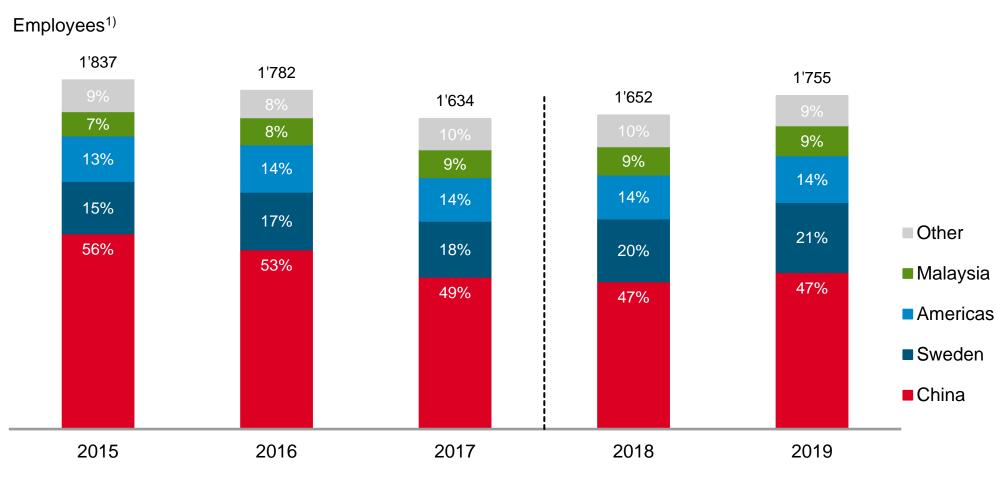
CHFm





# Number of employees by region

#### **Bucher Emhart Glass**



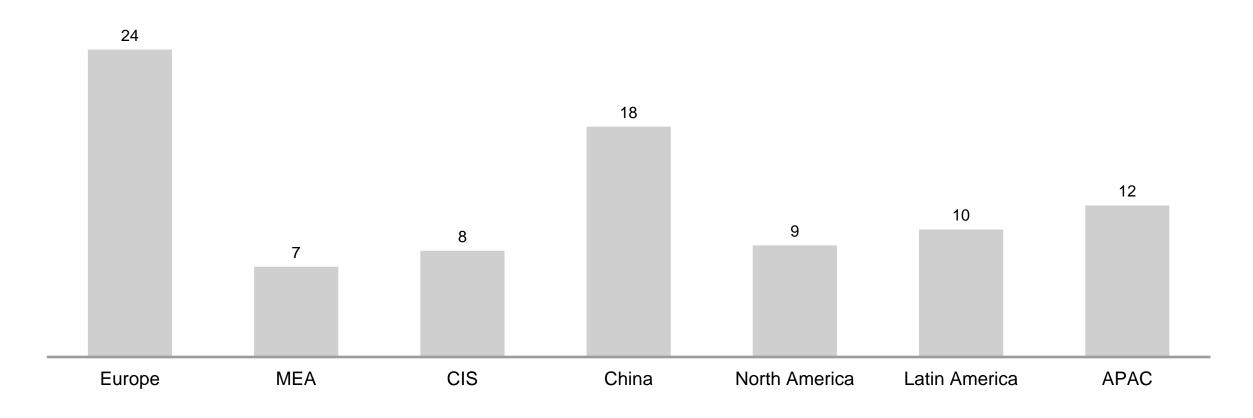
<sup>1)</sup> Expressed in full-time equivalents; average



# Capacity for production of glass containers

#### **Bucher Emhart Glass**

Global capacity 2019: 88 million tons





# World's leading machinery manufacturer

#### **Bucher Emhart Glass**

Competitors			Cold end									
				IS forming machine								
	Refractory	Forehearth	Feeder & shear	NIS	IIS BIS AIS IS		IS	Ware handling	Lehr	Inspection	Palletising	Wrapping
Bucher Emhart Glass												
Bottero (IT)												
Heye (DE)												
Sklostroj (CZ)												
BDF (IT)												
Competitors (CN)												
Tiama (FR)												
PSR (UK)												



# Market position

**Bucher Emhart Glass** 



World's leading supplier of machinery, equipment and services for glass container manufacturing

- World market leader for glass-forming machinery and services
- Solid market position in inspection machines

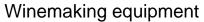


# **Bucher Specials**

#### Individual businesses

#### **Bucher Vaslin**





#### **Bucher Unipektin**





Equipment for fruit juice processing, beer filtration and drying

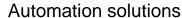
#### **Bucher Landtechnik**



Agricultural distributorship in Switzerland

#### **Jetter**







## Acquisition-driven sales growth

Bucher Specials: 2019 at a glance

#### Order intake up by 8% and sales by 2%

- Bucher Vaslin: Momentum slowed over the course of the year, good sales trend overall
- Bucher Unipektin: Challenging business environment, renewed rise in demand during second half-year
- Bucher Landtechnik: Growth in a stagnating market, supported by newly acquired products
- Jetter: Sales growth, high demand from glass container industry

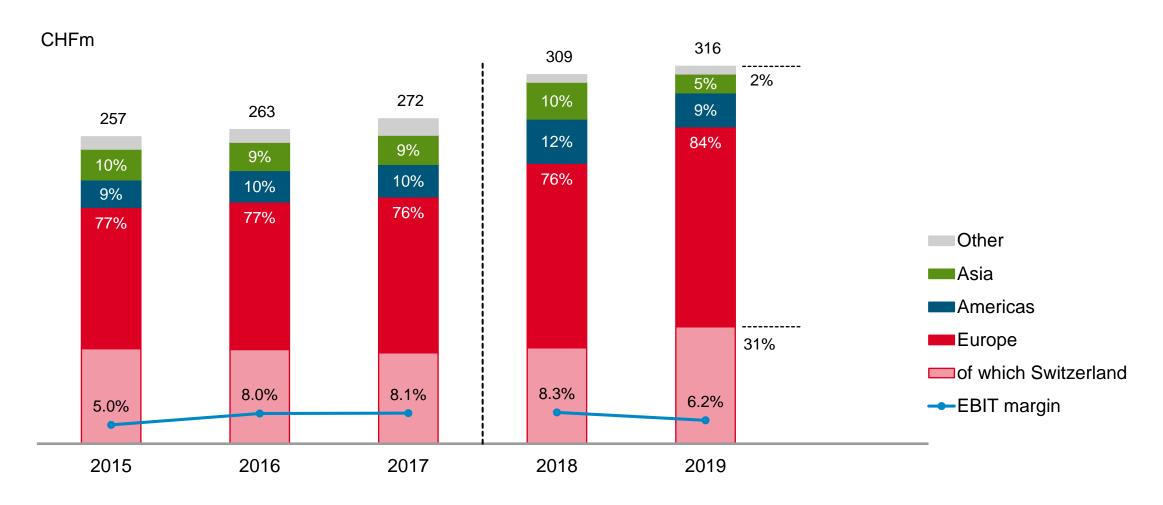
#### Operating profit margin of 6.2% significantly below the previous year's level

- Challenging environment for Bucher Unipektin
- Acquisition-related integration costs
- Higher expenditure for development of new products and solutions



# Net sales by region

#### **Bucher Specials**

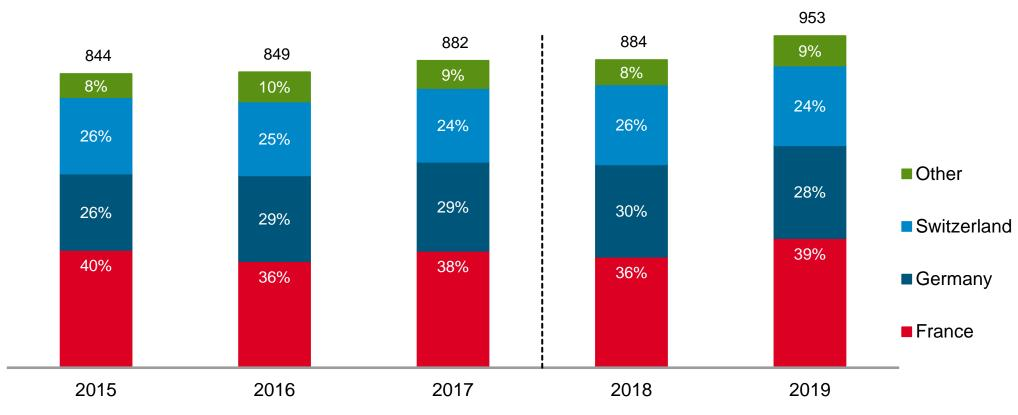




# Number of employees by region

#### **Bucher Specials**

Employees<sup>1)</sup>



<sup>1)</sup> Expressed in full-time equivalents; average



### **Bucher Vaslin**

#### World market leader in wine production

Competitors	Reception	Crushing	Pressing	Fermentation	Filtration	Filling
Bucher Vaslin						
Diemme (IT)						
Della/Toffola (IT)						
Pellenc/Pera (FR)						
Willmes (DE)						
Gai (IT)						



# **Bucher Unipektin**

World market leader in fruit juice production

Competitors	Reception	Milling	Mash heating	Dejuicing	Pasteurisation	Filtration	Adsorption	Evaporation
Bucher Unipektin								
Flottweg (DE)								
Bauer & Partners (PL)								
GEA Group (DE)								
Alfa Laval (SE)								
Schmidt-Bretten (DE)								
Bellmer (DE)								
Kaimi (CN)								



### **Bucher Landtechnik**

#### Market leader in Switzerland

Competitors	Mowers	Hay ar Tedders	nd forage Rakes	Balers	Hedge cutters	Feed mixers	Tillage e driven	equipment non-driven	See drilling	eders precision	Spreaders	Sprayers	Tractors	Harvesters self-propelled	Wheel- loaders
Bucher Landtechnik	Kuhn	Kuhn	Kuhn	Kuhn	Kuhn	Kuhn	Kuhn	Kuhn	Kuhn	Kuhn		Kuhn	CNH	CNH	Weide- mann, Merlo
Matra (John Deere)															
GVS (AGCO)	Krone	Krone	Krone	Krone			Rabe	Rabe	Rabe	Rabe			Fendt / MF/ Valtra	Fendt / MF / Krone	Bichon
Serco (Claas)															InTrac
Ott Landmaschinen	Kv	Kv	Kv	Kv		Kv	Amazone Kv	Amazone Kv	Amazone Kv	Amazone Kv	Amazone Rauch / Kv	Amazone Kv			
Pöttinger CH															

Kv: Kverneland

CNH: Case New Holland MF: Massey Ferguson



### **Jetter**

### Market position in Europe

Competitors	Field	l level	Control level	Diagnostic level	Enterprise level
Industrial automation	Sensors	Actuators (amplifiers, motors, field devices)	Control systems	HMI's and Visualisation	Enterprise and manu- facturing control (MES)
Jetter					
Siemens (DE)					
Schneider (FR)					
Beckhoff (DE)					
B&R (AT)					
Mobile automation	Sensors	Actuators (amplifiers, motors, field devices)	Control systems	HMI's and Visualisation	Enterprise and manu- facturing control (MES)
Jetter		Cooperation with Bucher Hydraulics			
ifm (DE)					
Müller Elektronik (DE)					
Moba (DE)					



# Market position

**Bucher Specials** 



# World market leader in fruit juice and wine production equipment

- Bucher Vaslin: world market leader in wine production equipment
- Bucher Unipektin: world market leader in fruit juice processing equipment





Outlook

# Regionally divergent trends

require a geographically adapted strategy

#### **Trends**



#### **Developed countries**

Efficiency / sustainability

#### **Emerging markets**

Mechanisation / urbanisation

#### **Topics**



- Stricter environmental regulations
- Innovation
- Sensors, data, networking
- Electrification

- Market access
- Localisation
- Compliance

# Selected projects



- Precision farming
- "CityCat V20e"
- AX hydraulic pumps and motors
- "End to End" glass forming

- Kuhn Group in the east
- Expansion of Bucher Municipal Asia
- Selected acquisitions

# Group: Outlook for 2020

- Strong uncertainties due to COVID-19-crisis
- Increasingly negative impact on demand for the products and services of Bucher Industries
- Expectation of a very difficult further course of the financial year
- Measures for safeguarding liquidity and profitability

For 2020: Expectation of a strong decrease in sales. Flexible cost structure should lead to operating profit margin in the low to mid-single-digit range and a continued positive profit for the year, though markedly lower than in 2019.





#### Contact for media

Phone +41 43 815 80 40 media@bucherindustries.com www.bucherindustries.com

Contact for investors and financial analysts

Phone +41 815 80 50 ir@bucherindustries.com www.bucherindustries.com