

Group presentation

October 2019



Public

Bucher Industries



The five divisions of Bucher Industries



Bucher Industries 2018 CHF 3.1 billion sales, 13 100 employees, 9.1% EBIT margin

Bucher Specials CHF 310 million sales

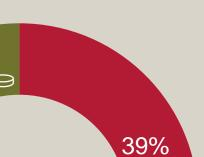
900 employees



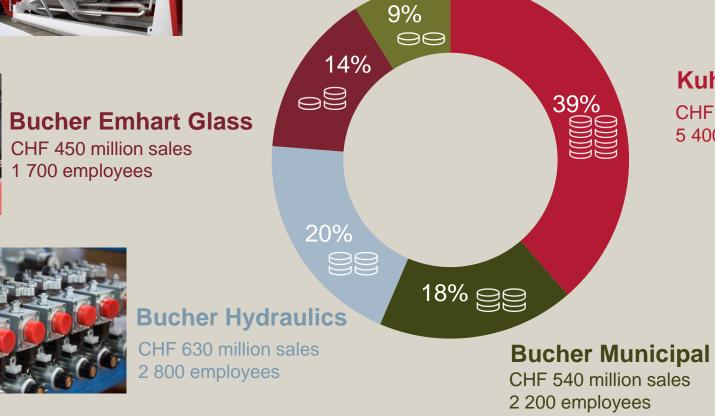
BUCHER

Kuhn Group

CHF 1 200 million sales 5 400 employees

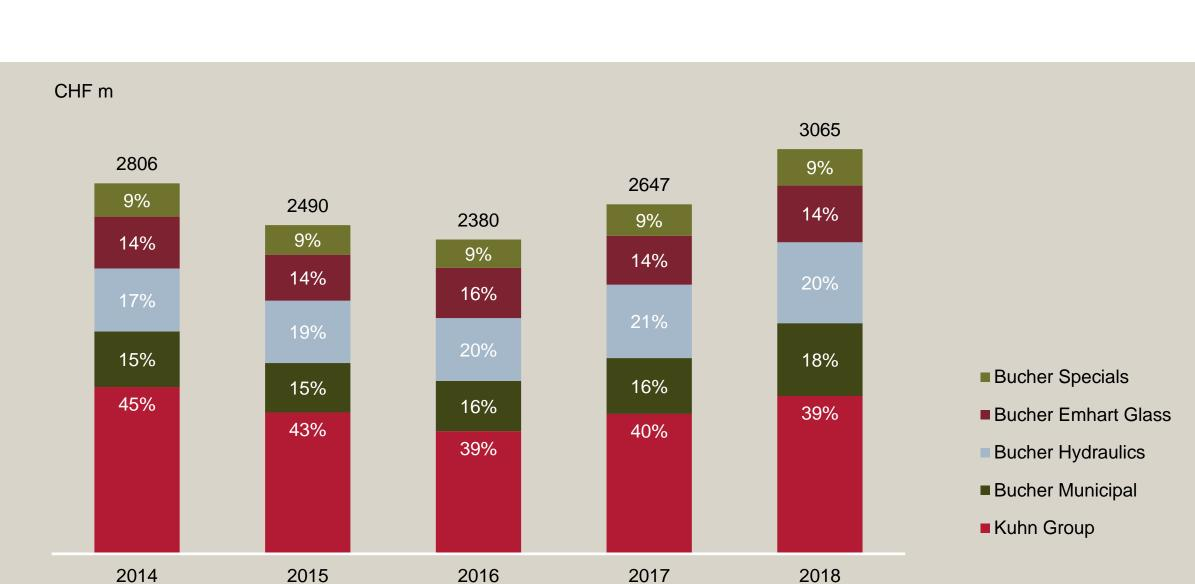




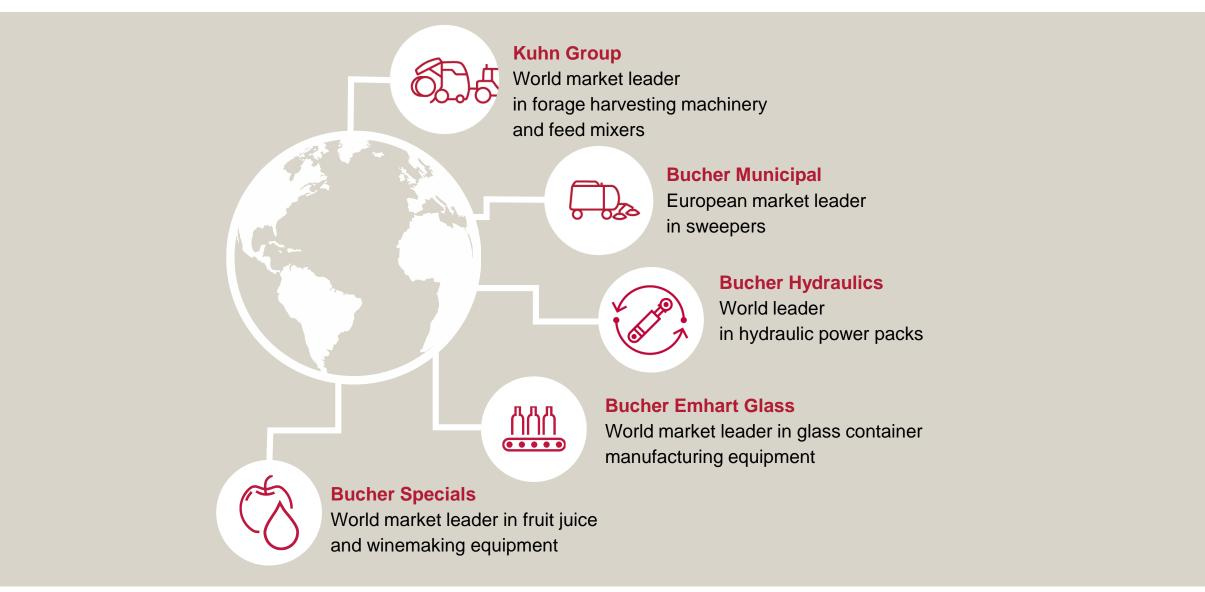




Net sales by division



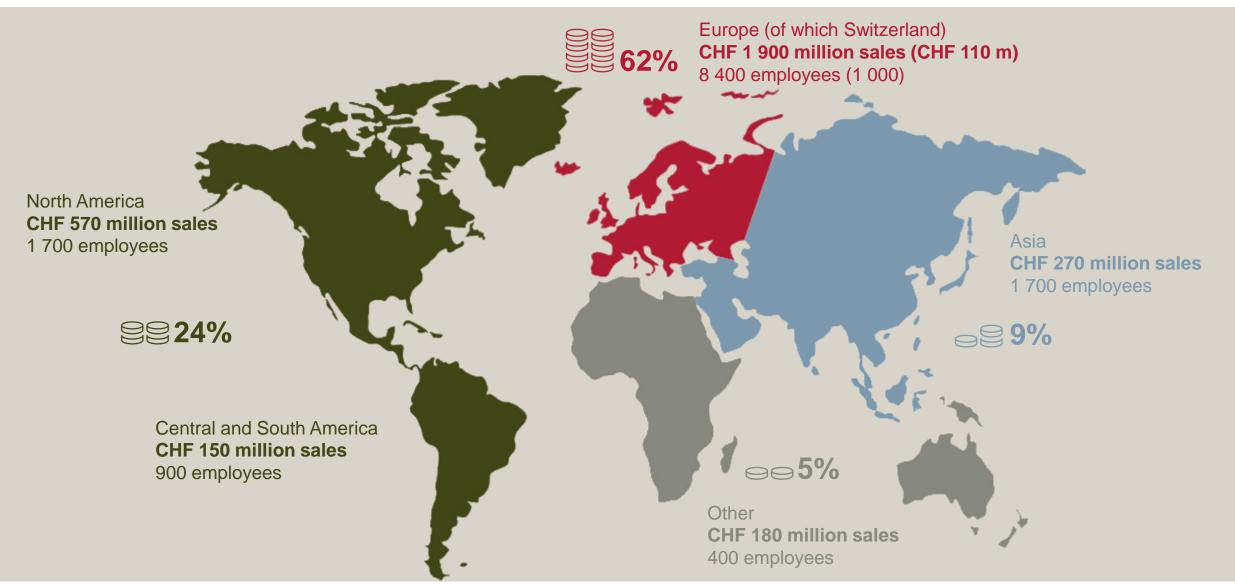
Number 1 in selected markets



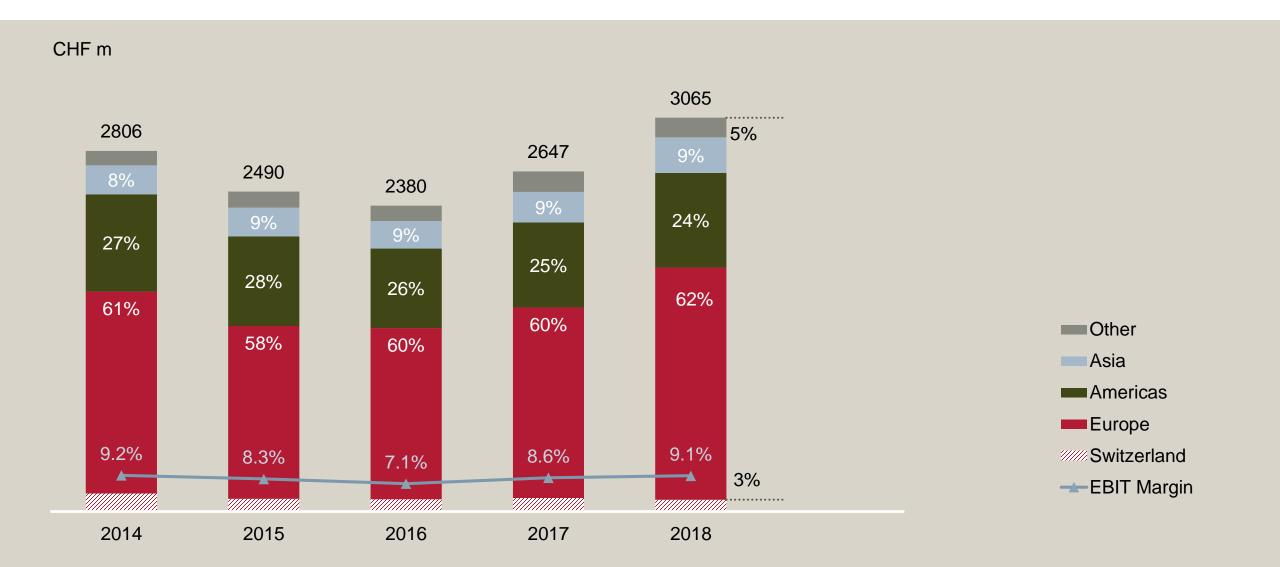
More than 40 manufacturing locations and development sites on five continents



International Group



Net sales by region



Aspirations

BUCHER

Diversified group

in mechanical and vehicle engineering

Decentralised responsibility

for products, markets and results in the divisions; centrally co-ordinated

Technological leadership

for a strong market position

Solid balance sheet

for long-term, industrial independence

Strengthening of divisions

Increase in enterprise value (RONOA > WACC)

Principles

BUCHER

High level of independence for divisions

- No competition for resources and responsibilities
- Exchange of experiences on specialist topics

Leadership by

- Strategic planning
- Key financial figures
- Standardised values and prescribed governance requirements
- Division management appointments
- Selected, operational projects

Lean corporate centre structure

• With approx. 30 employees

Group in retrospect, 2018

Successful 2018 financial year, with double-digit percentage sales growth in all divisions

- Kuhn Group: differences in regional development, robust demand in the European dairy and livestock sector leading to pleasing increase in sales
- Bucher Municipal: sales increased by more than a quarter thanks to broad-based demand for municipal vehicles in Europe and Australia
- Bucher Hydraulics: robust demand for hydraulic components, mainly from construction equipment, materials handling and other mobile applications segments
- Bucher Emhart Glass: strong expansion of glass container production capacity globally, continuing high capacity utilisation
- Bucher Specials: all business units contributing to sales growth, major projects at Bucher Unipektin

Group sales increased by 16% over the prior-year level, exceeding CHF 3 billion in sales for the first time.

Key figures

BUCHER

CHF million			Change in				
	2018	2017	%	% ¹⁾	% ²⁾		
Order intake	3 206	2 871	11.7	10.1	9.3		
Net sales	3 065	2 647	15.8	14.2	13.4		
Order book	1 137	960	18.4	15.9	14.2		
Operating profit (EBITDA) as % of net sales	373 12.2%		17.2				
Operating profit (EBIT) as % of net sales	278 9.1%		22.6				
Employees at 31 December	13 054	12 108	7.8		4.6		
Average employees during year	12 636	11 707	7.9		6.8		

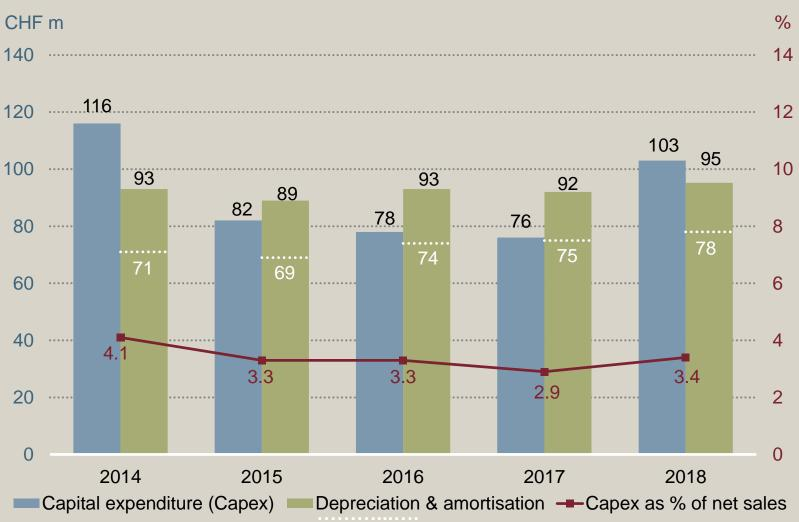
¹⁾ Adjusted for currency effects

²⁾ Adjusted for currency and acquisition effects

Key figures

CHF million			Change in
	2018	2017	%
Profit/(loss) for the year as % of net sales	215 7.0%	168 6.3%	28.4
Earnings per share in CHF	20.77	16.81	23.6
Capital expenditure	103	76	34.8
Operating free cash flow	101	148	-32.1
Net cash/debt	159	214	-25.6
Equity as % of total assets (equity ratio)	1 490 53.7%	1 432 52.7%	4.0
Net operating assets (NOA) average as % of return after tax (RONOA)	1 373 15.7%	1 274 13.2%	7.8

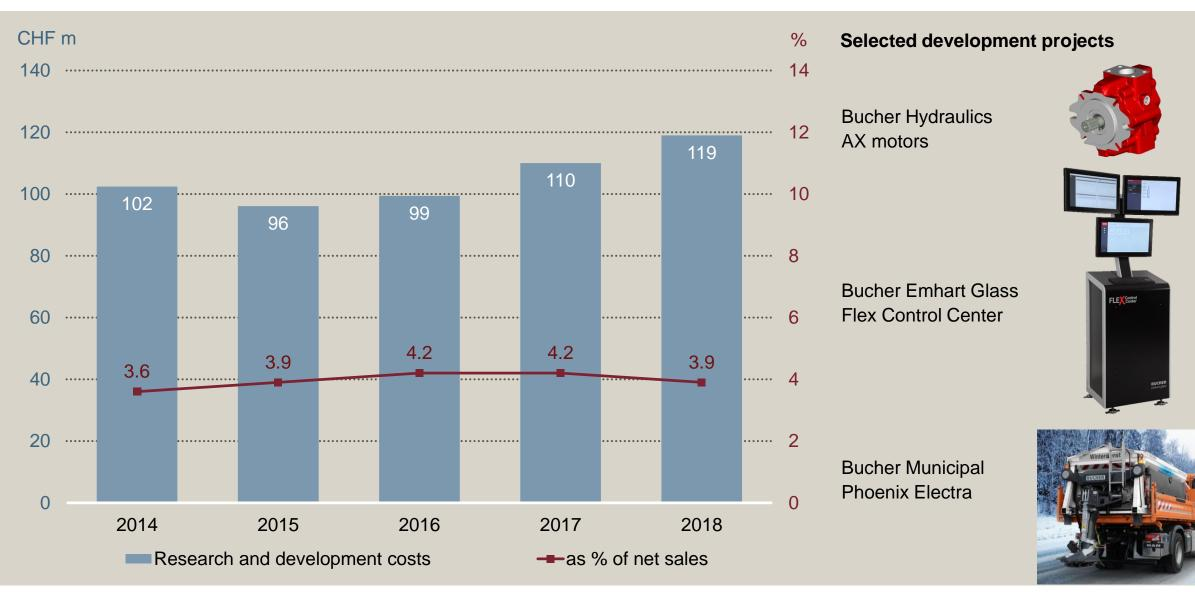
Investments in the future Fixed and intangible assets



- % Key investment projects
 - Kuhn Group completion of new logistics centre in Saverne, France
 - Bucher Municipal additional production hall in Ventspils, Latvia
 - Bucher Hydraulics expansion of productions sites in India and Italy

Comment: Investments in property, plant and equipment and intangible assets

Investments in the future Research and development costs

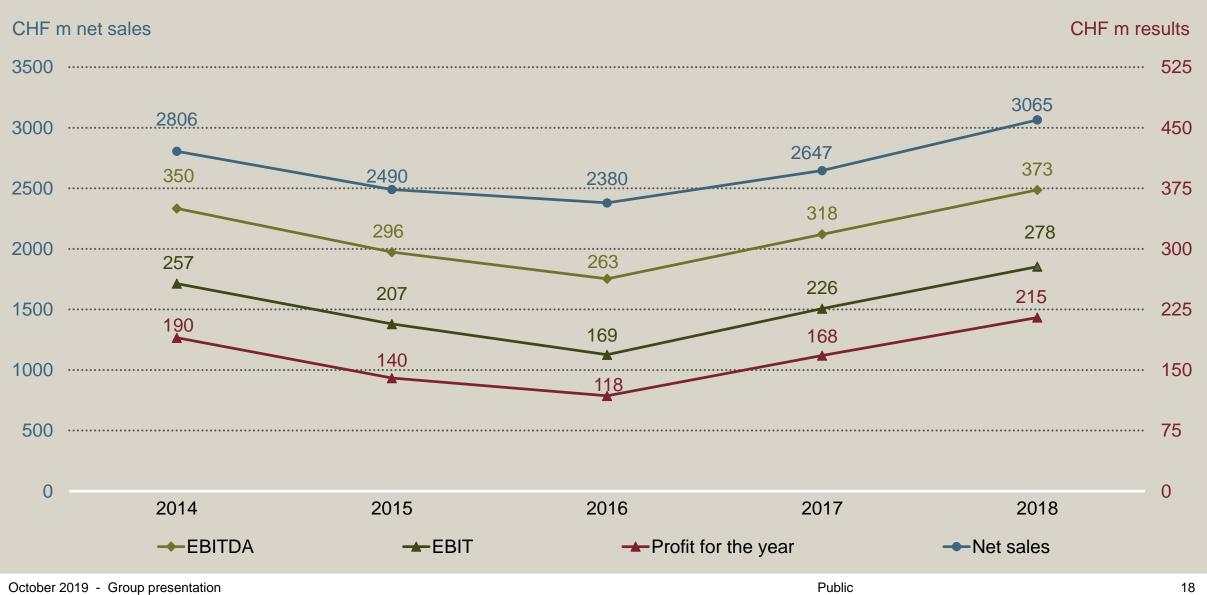


M&A transactions 2018 – 2019

2018				2019			
Bucher Emhart Glass	Bucher Hydraulics	Kuhn Group	Bucher Specials	Bucher Municipal	Bucher Emhart Glass	Bucher Specials	Bucher Emhart Glass
Sanjin, China	Wuxi Deli, China	Artec, France	Import business of Grunderco, Switzerland	Zynkon, China	Refractory business, USA	Elan Systems, Hungary	Symplex, Germany
Purchase of remaining shares (37%)	Joint Venture (70%)	Purchase of remaining shares (62%)	Asset deal		Asset deal, sold to RATH Group		
Net sales ¹⁾ CHF 55 million	Net sales ¹⁾ CHF 40 million	Net sales ¹⁾ CHF 20 million	Net sales ¹⁾ CHF 20 million	Net sales ¹⁾ CHF 14 million	Net sales ¹⁾ CHF 9 million	Net sales ¹⁾ CHF 3 million	Net sales ¹⁾ CHF 8 million
Employees 800	Employees 300	Employees 60	Employees 30	Employees 110	Employees 50	Employees 20	Employees 35
¹⁾ Before acquisition/dis	posal					Colour coding Acquisition	Disposal

October 2019 - Group presentation

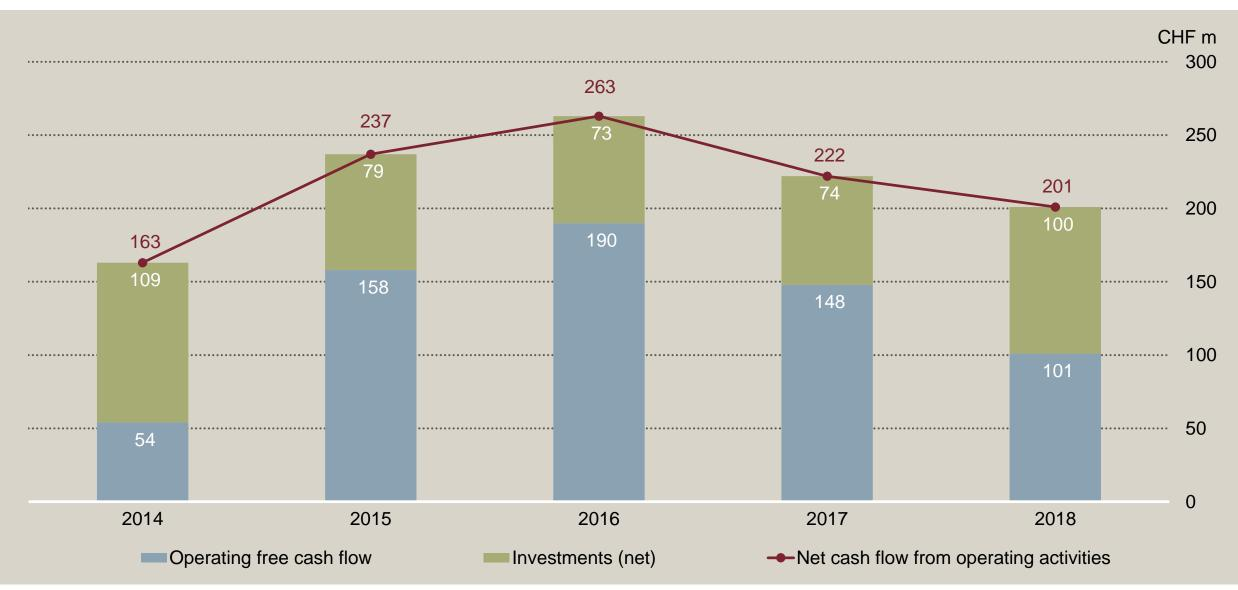
Net sales and results



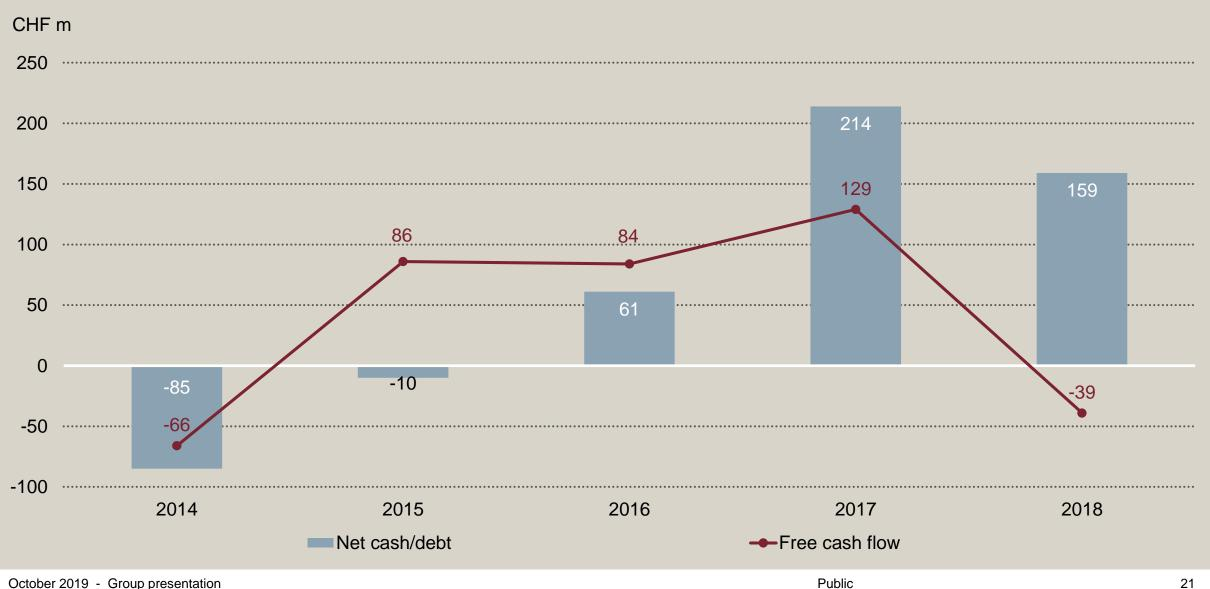
Net operating assets (NOA) and RONOA after tax



Cash flow and investments



Net cash/debt and free cash flow



October 2019 - Group presentation

Total assets and equity



Results by division

CHF million	EBIT	EBIT margin	EBIT	EBIT margin
	2018	2018	2017	2017
Kuhn Group	98	8.1%	93	8.6%
Bucher Municipal	49	9.0%	26	6.1%
Bucher Hydraulics	82	13.1%	75	13.7%
Bucher Emhart Glass	45	10.1%	25	6.6%
Bucher Specials	24	7.8%	22	8.1%
Other/consolidation	-20		-15	
Bucher Industries	278	9.1%	226	8.6%



Divisions

October 2019 - Group presentation

Kuhn Group Specialised agricultural machinery

Arable farming



Ploughing

Tillage

Seeding

Dairy and livestock farming

Fertilisation

Spraying

BUCHER

Landscape maintenance



Hay and forage harvesting

Feed storage

Bedding and feeding

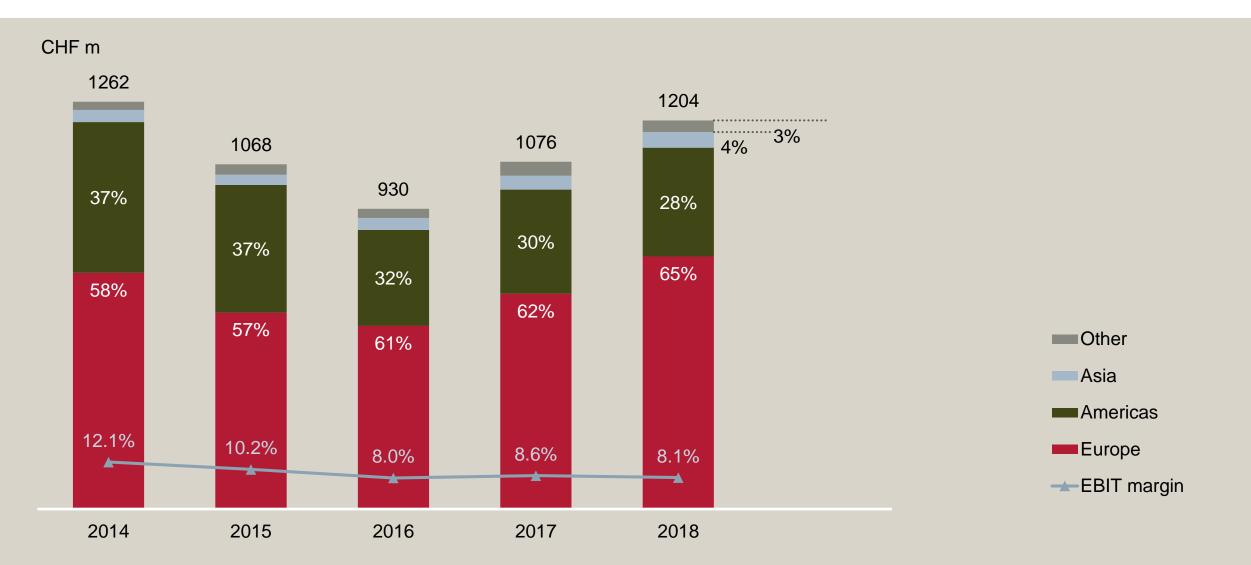
Manure spreaders

Hedge cutters

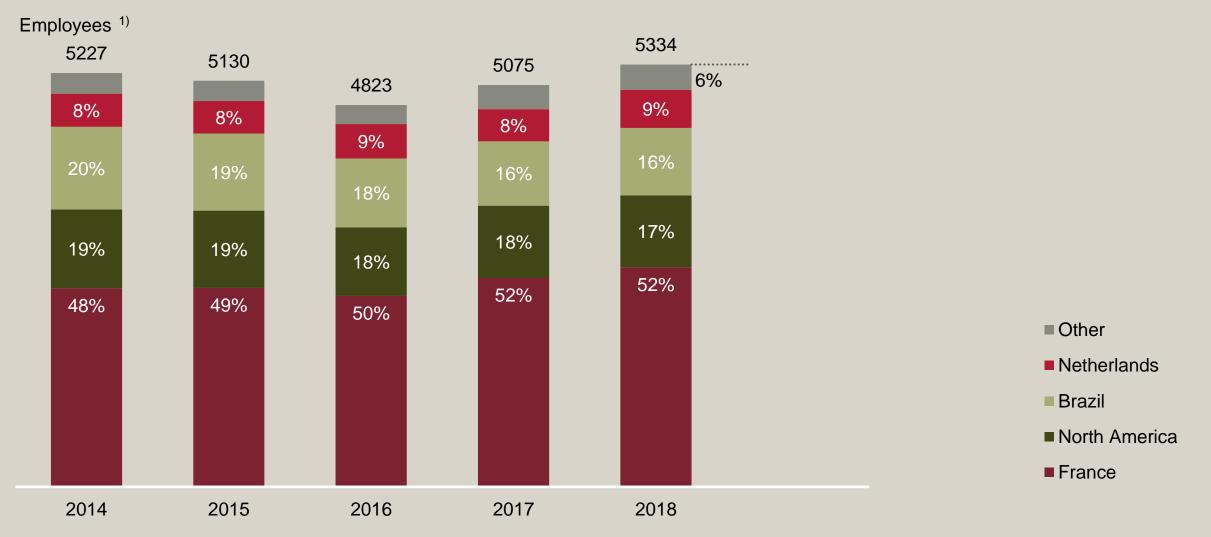
Kuhn Group 2018 in brief

- Moderate market growth overall, but with regional variations
 - Europe: solid trend in dairy and livestock sector with stable prices; long-lasting drought in Northern European regions has adverse effects on production of cereals and grass in the second half of the year; pleasing upturn in important French market
 - North America: persistently challenging market environment due to farmers' low incomes, high production costs and Chinese tariffs on US agricultural products
 - Brazil: market recovery in the second half of the year
- Overall continuing low prices and cautious business trend in arable sector
- Order intake up by 6% and sales by a gratifying 12%
- EBIT margin slightly down from previous year at 8.1%
 - Challenges in supply chain and in expansion of workforce
 - Low sales levels at American production sites
 - Higher prices, especially for steel

Kuhn Group Net sales by region

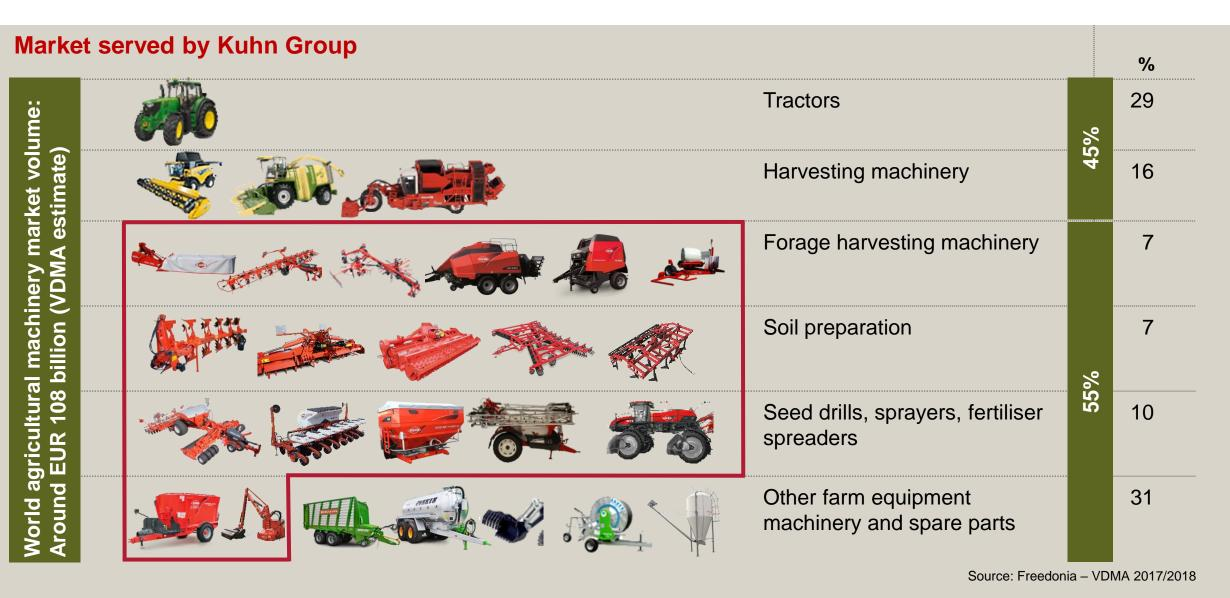


Kuhn Group Number of employees by region



¹⁾ Expressed in full-time equivalents; average during year

Kuhn Group World market for acricultural machinery



Kuhn Group Complete product range under one brand

Competitors	Mowers	Hay and Tedders	d forage Rakes	Balers	Hedge cutters	Feed mixers	Tillage e driven	quipment non-driven	See drilling	ders precision	Spreaders	Sprayers	Tractors	Harvesters self-propelled
Kuhn Group														
John Deere														
CNH														
AGCO														
Claas														
Krone														
Amazone														
Pöttinger														
Kubota/KVE/Great Plains														
Exel / Hardi														
Lemken														
Horsch														
Väderstad														
Sulky														
SDF														
Maschio														

Kuhn Group Market position

BUCHER

Kuhn Group

World's leading manufacturer of specialised and tractor-related agricultural equipment



- Comprehensive range of agricultural machinery
- World market leader in hay and forage harvesting machinery and feed mixers
- Leader in tillage, fertilisation and planting and seeding equipment
- Strong market positions in Europe and in North and South America
- Extensive network of independent dealers and distributors
- Products and services marketed worldwide under the Kuhn brand

Bucher Municipal Municipal vehicles and winter maintenance equipment

Ploughs

Sweeper equipment



Truck mounted sweepers



Public

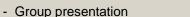
Refuse collection

BUCHER





Spreaders



Compact sweepers

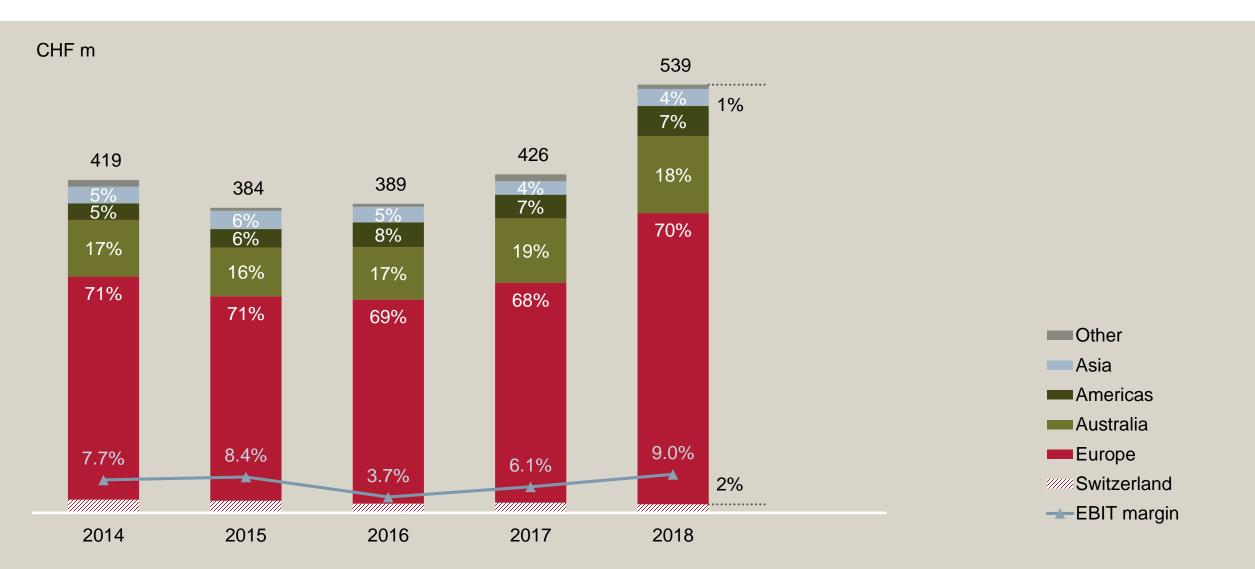
Winter equipment

32

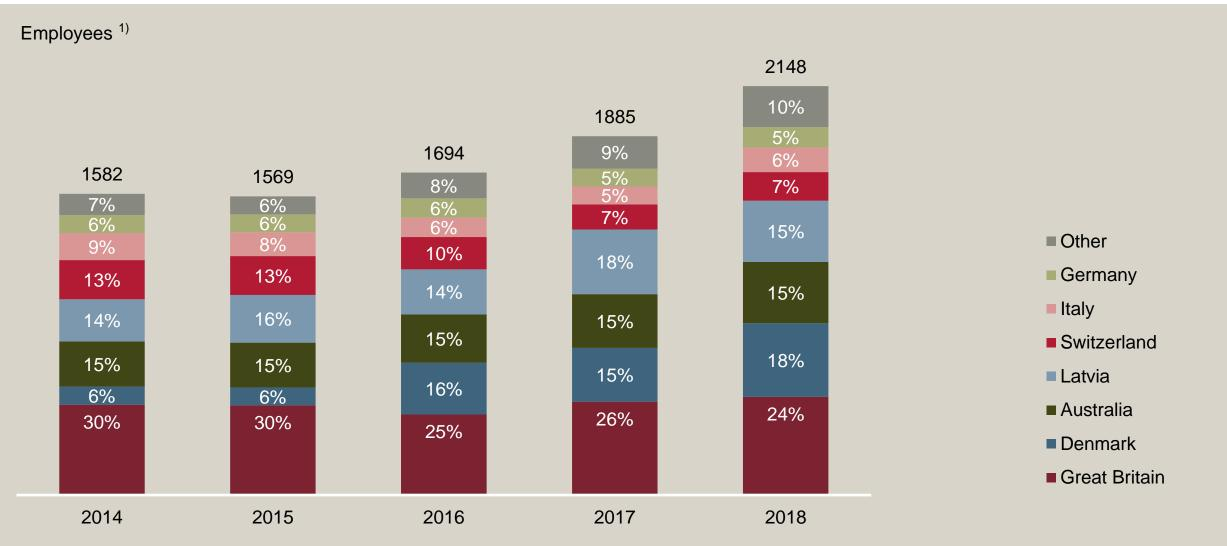
Bucher Municipal 2018 in brief

- Strong demand for municipal vehicles in the main markets of Europe and Australia
 - Significant demand for sewer cleaning vehicles throughout the year
 - Marked upturn in winter maintenance equipment due to the long winter of 2017/2018
 - Growth in sweeper and refuse collection vehicles tapering off at a high level from midyear on
- Order intake up by 14%
- Exceptionally high sales increase of 27%
 - All business units operating at close to full capacity and contributing to positive development
- Operating profit margin of 9.0%
 - Very high capacity utilisation
 - Optimised organisation for sweeper production

Bucher Municipal Net sales by region



Bucher Municipal Number of employees by region



¹⁾ Expressed in full-time equivalents; average during year

October 2019 - Group presentation

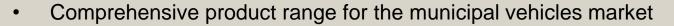
Bucher Municipal Complete product range

Competitors	Sweepers					Refuse vehicles			Winter maintenance			Vacuum tankers	
	Vac	uum	Mechanical										
	Compact	Truck mounted	Compact	Truck mounted	Front	Rear	Side	Spreaders	Ploughs	Snow Blowers	Municipal	Industry	
Bucher Municipal													
Federal Signal													
Alamo													
Douglas Dynamics													
Terberg-RosRoca													
Aebi-Schmidt													
Faun													
Fayat													
Hako													
Boschung			<u>.</u>										
Cappellotto													
Kaiser													
Zoomlion													

Bucher Municipal Market position

Bucher Municipal

Leading supplier of municipal vehicles for use in cleaning and clearance work in public and private traffic areas



- European market leader in sweepers and winter maintenance
- Market leader in sweepers in Great Britain

.

- Market leader in refuse collection vehicles and sweepers in Australia
- Market leader in sewer cleaning in Scandinavia and Great Britain

Bucher Hydraulics Customised drive systems

BUCHER









Agricultural machineryConstruction equipmentMaterials handlingIndustryOther segments: mining/tunnelling, energy technology, municipal vehicles, elevator technology, high-voltage switch gear



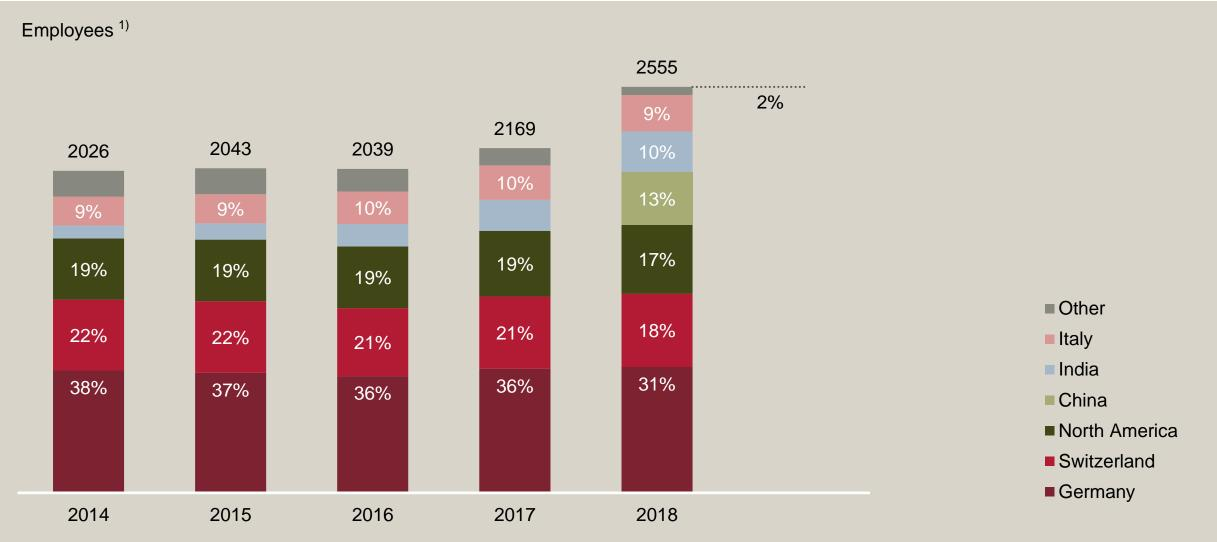
Bucher Hydraulics 2018 in brief

- Extremely dynamic market, demand mainly from construction equipment, materials handling and other mobile applications segments
- New Bucher Hydraulics Wuxi joint venture in China focusing on hydraulic power packs
- Order intake up by 21%
- Sales increase by 15%
 - Consolidation of Bucher Hydraulics Wuxi contributes three percentage points
- Very high capacity utilisation in most production sites
- Operating profit margin of 13.1% slightly below high prior-year level
 - Consolidation of Bucher Hydraulics Wuxi
 - Additional costs due to very high capacity utilisation
 - Increases in materials and personnel costs

Bucher Hydraulics Net sales by region

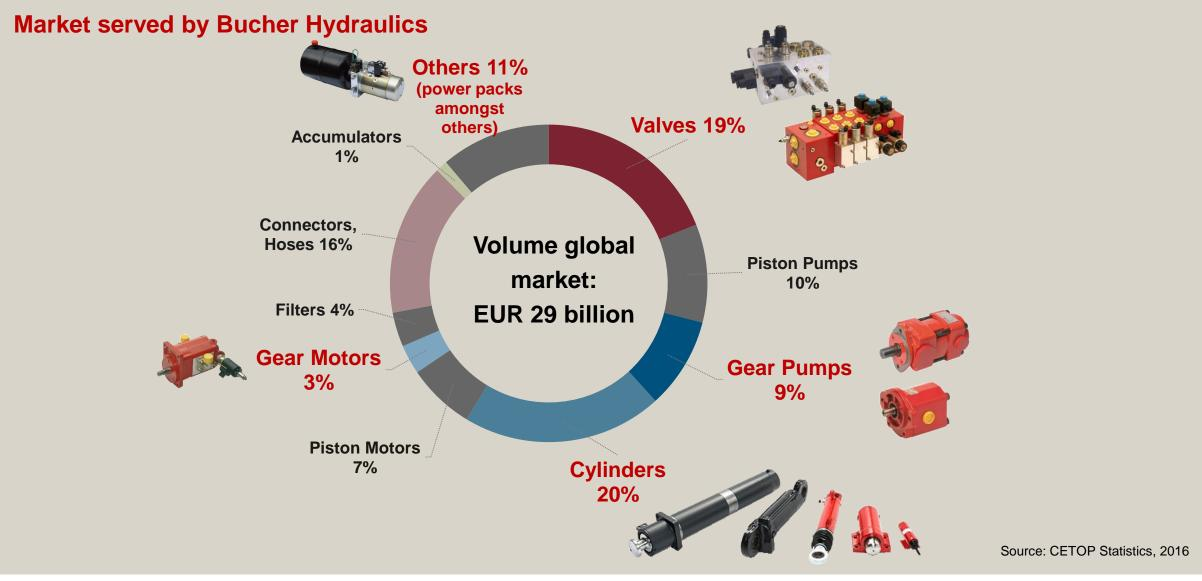


Bucher Hydraulics Number of employees by region



¹⁾ Expressed in full-time equivalents; average during year

Bucher Hydraulics World hydraulics component market



Bucher Hydraulics Complete product range

Competitors		Pumps	5		Valves					Motors & cylinders			Accessories				Power packs	
	Piston	Vane	Gear	Industrial (Cetop)	Servo	Direc- tional spool	Car- tridge	HIC	Spe- cial	Gear	Piston	Cylin- ders	Elec- tronics	Accumu-Fil lators	ters (Other	Com- pact	Con- trac- ting
Bucher Hydraulics																		
Parker (USA)																		
Eaton (USA)																		
Rexroth (DE)																		
Danfoss (DK)																		
Hydac (DE)																		
HAWE (DE)									¢									
Dana (IT)																		
Interpump (IT)																		
Argo-Hytos (DE)						1												
Moog (USA)																		
Concentric (SE)																		
Husco (USA)																		
Sun Hydraulics (USA)																		
Hydraforce (USA)																		

Bucher Hydraulics Market position

Bucher Hydraulics

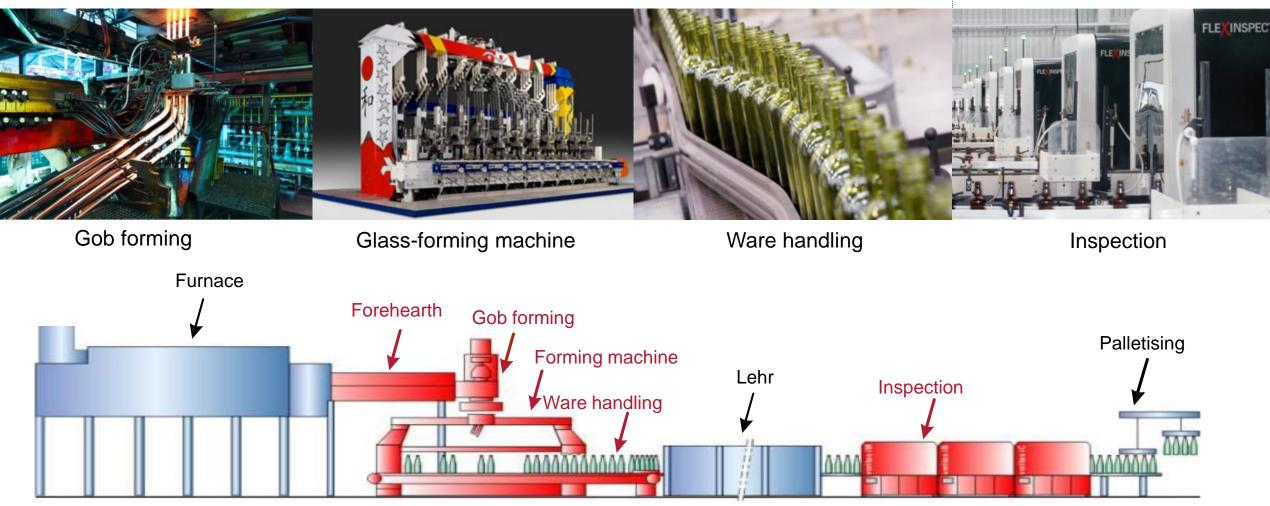
Leading international manufacturer of modern hydraulic systems



- European market leader in mobile and elevator hydraulics
- Word leader in hydraulic power packs
- Strong presence in the USA
- Growth in Brazil, India and China
- Concentration on customer-specific drive solutions

Bucher Emhart Glass Glass container manufacturing equipment

Hot End



Glass container manufacturing process

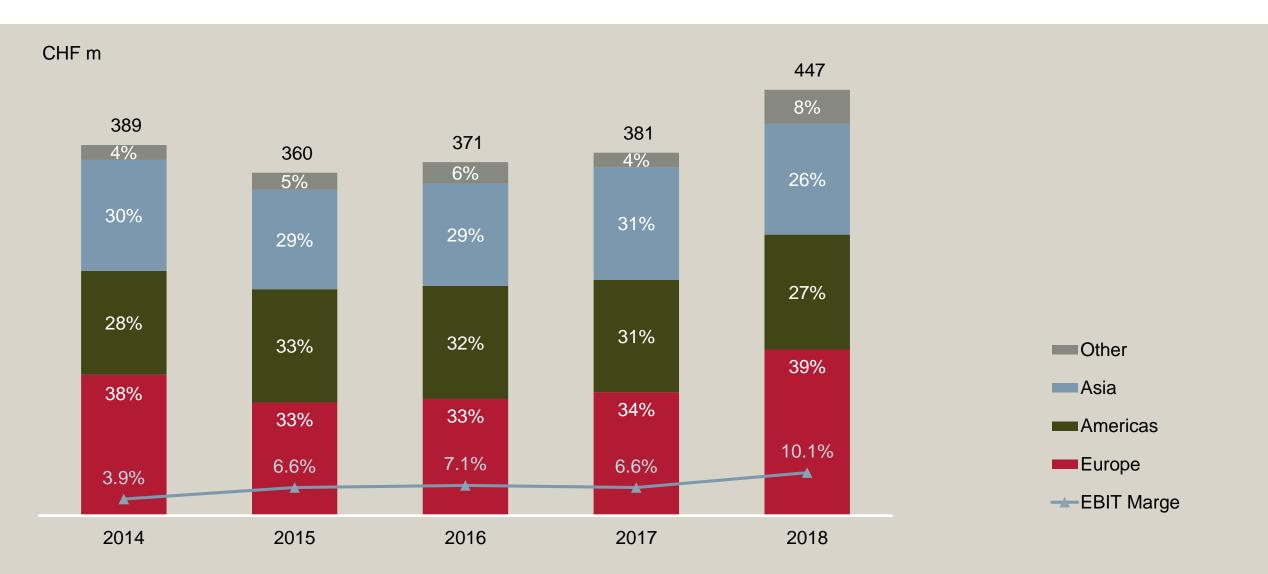
BUCHER

Cold End

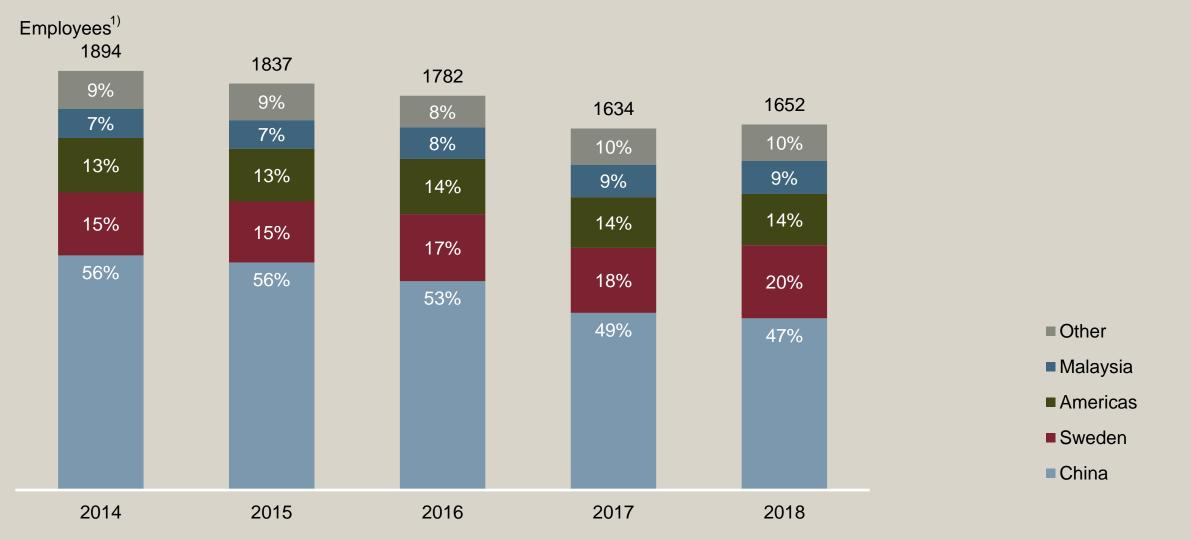
Bucher Emhart Glass 2018 in brief

- Strong demand for glass containers
 - Growing demand for glass containers due to higher consumption caused by strong economy
 - Current trend in society towards use of recyclable glass rather than plastics
 - Glass container production capacity expanding globally
- Order intake up by 11%
- Significant increase in sales of 17%
 - Above-average increase in sales for Sanjin
 - Good co-operation with O-I
 - Inspection machinery business continues to recover
- Very pleasing operating profit margin of 10.1%
 - Very good capacity utilisation
 - Optimisation programmes and improvement at Sanjin

Bucher Emhart Glass Net sales by region

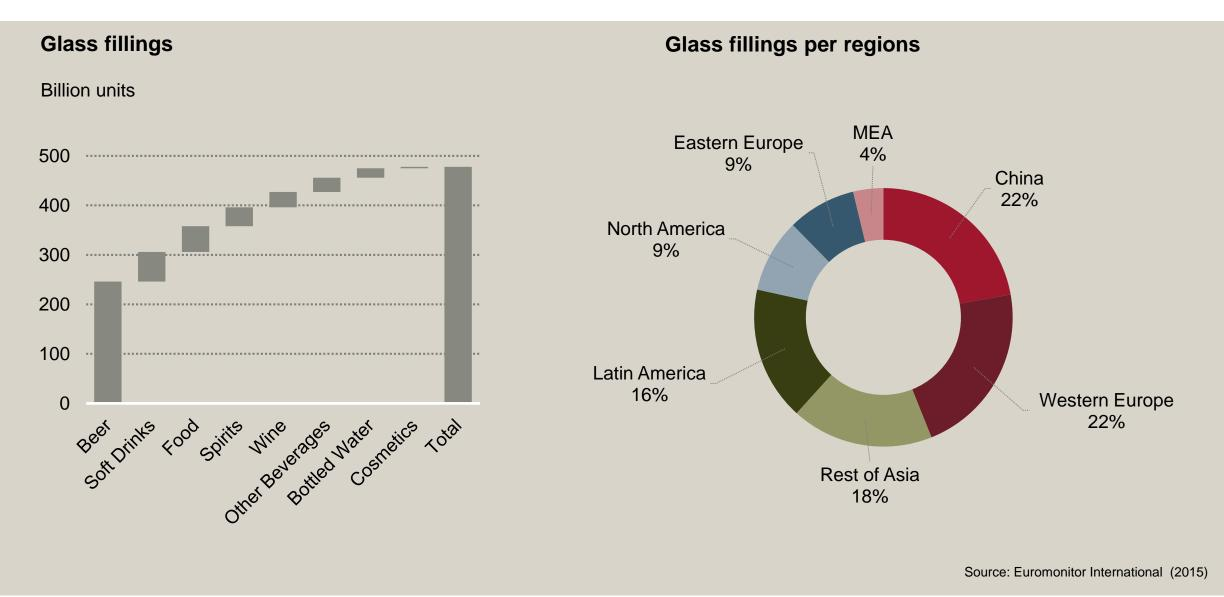


Bucher Emhart Glass Number of employees by region



¹⁾ Expressed in full-time equivalents; average during year

Bucher Emhart Glass Glass fillings per capita



Bucher Emhart Glass World's leading machinery manufacturer

				Cold End								
Competitors				I	S forming	g machine	e					
	Refractory	Forehearth	Feeder & shear	NIS	BIS	AIS	IS	Ware handling	Lehr	Inspection	Palletising	Wrapping
Bucher Emhart Glass												
Bottero (IT)												
Heye (DE)												
Sklostroj (CZ)												
BDF (IT)												
Mitbewerber (CN)												
Tiama (FR)												
PSR (UK)												

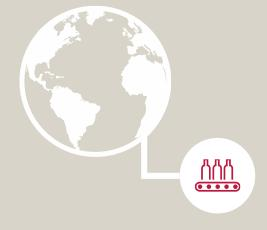
Bucher Emhart Glass Market position

٠



Bucher Emhart Glass

World's leading supplier of machinery, equipment and services for glass container manufacturers



- World market leader for glass-forming machinery and servicing
- Solid market position in inspection machines
- Global partnership with O-I (USA), the world's biggest manufacturer of glass containers

Bucher Specials Individual businesses

BUCHER

Bucher Vaslin



Winemaking equipment

Bucher Unipektin



Fruit juice processing systems, beer filtration, drying equipment

Bucher Landtechnik



Agricultural distributorship in Switzerland

Jetter

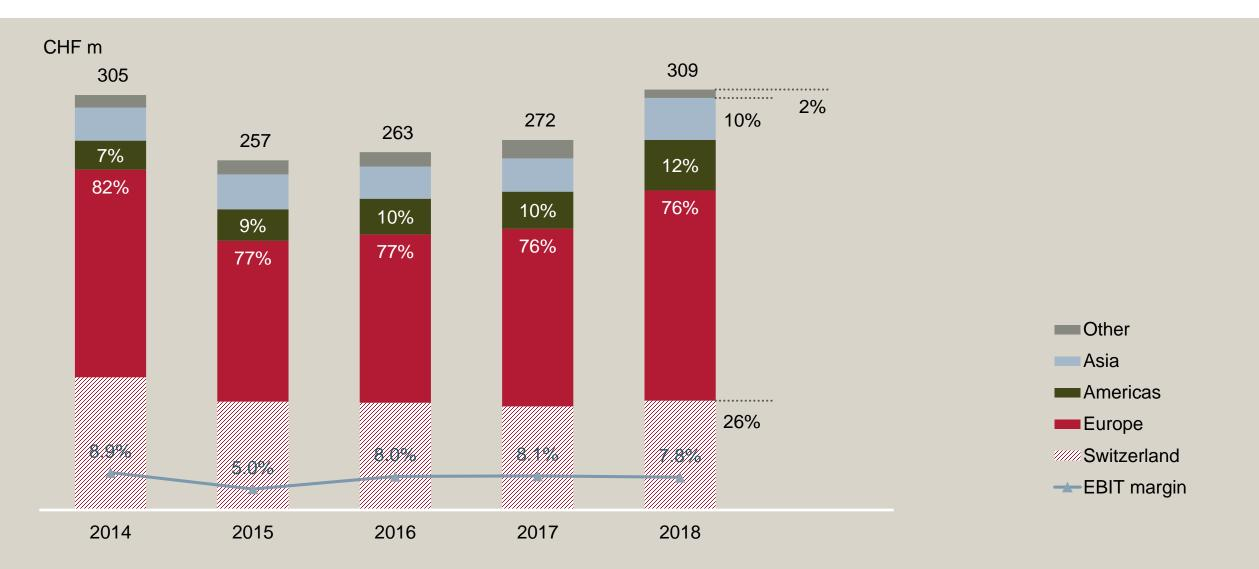


Automation solutions

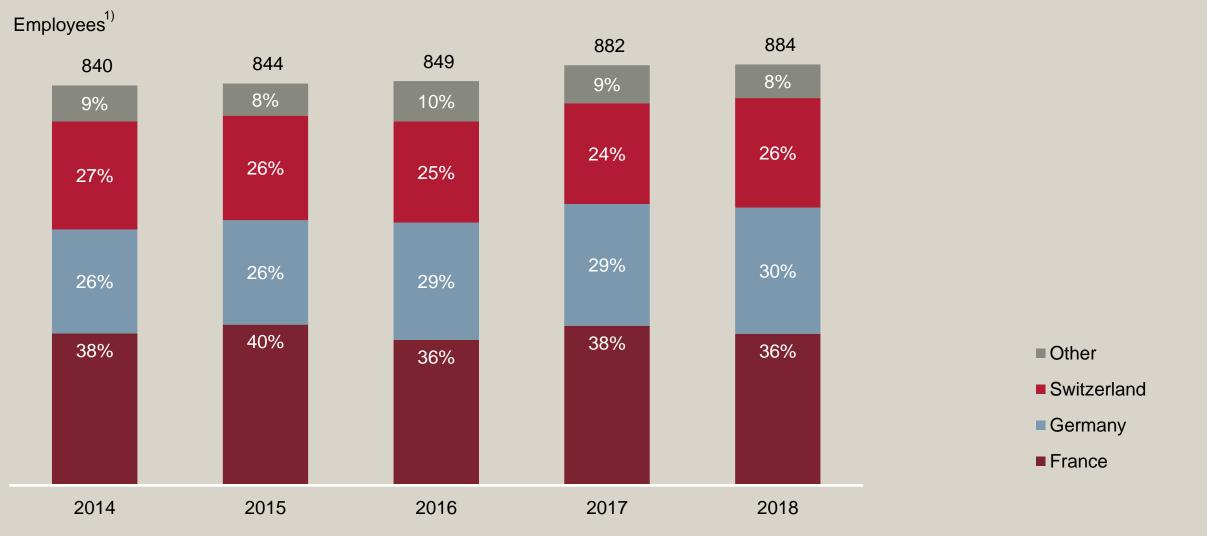
Bucher Specials 2018 in brief

- Market trends positive overall
- Order intake up by 9%
- Encouraging 14% increase in sales, with positive contributions from all business units
 - Bucher Vaslin: wine production equipment business more positive than expected
 - Bucher Unipektin: good financial year thanks to high order book at start of year, despite adverse developments in main markets
 - Bucher Landtechnik: expansion of product range increases sales despite reluctance of Swiss farmers to invest
 - Jetter: further increase in demand for automation solutions, growth in order intake and sales
- Operating profit margin slightly down from previous year at 7.8%
 - Takeover of Grunderco import business brings acquisition and integration costs

Bucher Specials Net sales by region



Bucher Specials Number of employees by region



¹⁾ Expressed in full-time equivalents; average during year

Bucher Vaslin World market leader in wine production

Competitors	Reception	Crushing	Pressing	Fermentation	Filtration	Filling
Bucher Vaslin						
Diemme (IT)						
Della/Toffola (IT)						
Pellenc/Pera (FR)						
Willmes (DE)						
Gai (IT)						



Bucher Unipektin World market leader in fruit juice production

Competitors	Reception	Milling	Mash heating	Dejuicing	Pasteurisation	Filtration	Adsorption	Evaporation
Bucher Unipektin								
Flottweg (DE)								
Bauer & Partners (PL)								
GEA Group (DE)								
Alfa Laval (SE)								
Schmidt-Bretten (DE)								
Bellmer (DE)								
Kaimi (CN)								

Bucher Landtechnik Market leader in Switzerland

Competitors	Mowers	Hay an Tedders	d forage Rakes	Balers	Hedge cutters	Feed mixers		quipment non-driven		eders precision	Spreaders	Sprayers	Tractors	Harvesters self -propelled	Wheel- loaders
Bucher Landtechnik	Kuhn	Kuhn	Kuhn	Kuhn	Kuhn	Kuhn	Kuhn	Kuhn	Kuhn	Kuhn		Kuhn	СИН	СИН	Weide- Mann, Merlo
Matra (John Deere)															
GVS (AGCO)	Krone	Krone	Krone	Krone			Rabe	Rabe	Rabe	Rabe			Fendt / MF/ Valtra	Fendt / MF / Krone	Bichon
Serco (Claas)															InTrac
Ott Landmaschinen	Kv	Kv	Kv	Kv		Κv	Amazone Kv	Amazone Kv	Amazone Kv	Amazone Kv	Amazone Rauch / Kv	Amazone Kv			
Pöttinger CH															

Jetter Market position in Europe

Competitors		Field level	Control level	Diagnostic level	Enterprise level
Industrial automation	Sensors	Actuators (amplifiers, motors, field devices)	Control systems	HMI's and Visualisation	Enterprise- and manu- facturing control (MES)
Jetter					
Siemens (DE)					
Schneider (FR)					
Beckhoff (DE)					
B&R (AT)					
Mobile automation	Sensors	Actuators (amplifiers, motors, field devices)	Control systems	HMI's and Visualisation	Enterprise- and manu- facturing control (MES)
Jetter		Cooperation with Bucher Hydraulics			
ifm (DE)					
Müller Elektronik (DE)					
Moba (DE)					

Bucher Specials Market position

BUCHER

Bucher Specials

World market leader in fruit juice and wine production equipment



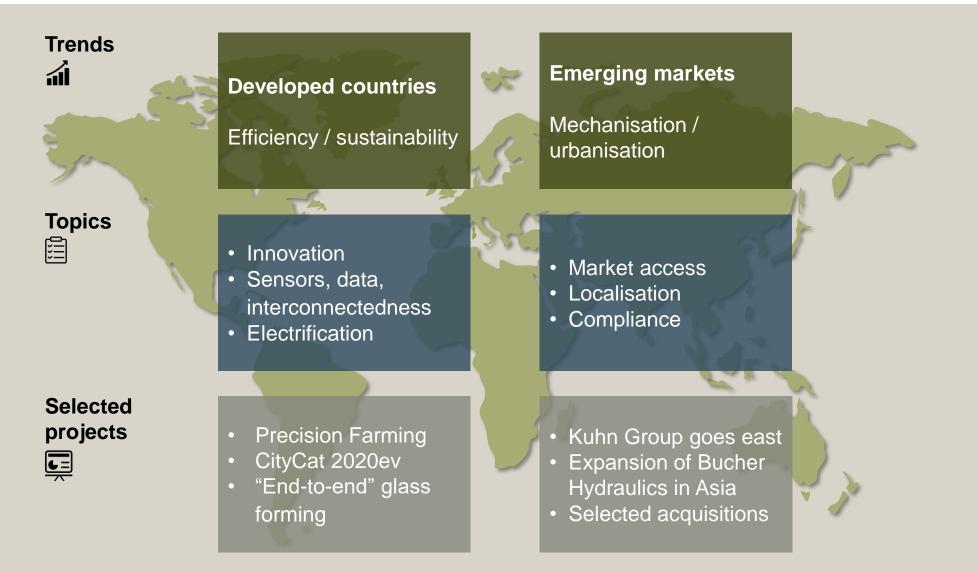
- Bucher Vaslin: world market leader in wine production equipment
- **Bucher Unipektin:** world market leader in fruit and vegetable juice processing equipment



Outlook

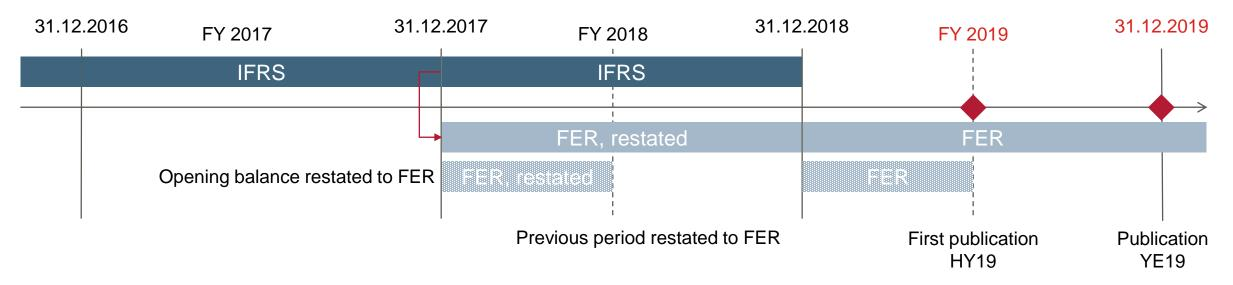
October 2019 - Group presentation

Regionally varying trends demand a strategy adapted to geographical areas



BUCHER

Change to Swiss GAAP FER (FER): the interim report was prepared for the first time in accordance with the accounting standards of FER instead of IFRS. For the purpose of comparability, the prior-year figures were restated accordingly.



Major deviations (IFRS/FER)

- · Goodwill and other intangible assets from acquisitions are offset with equity
- Elimination of amortisation from acquisitions has a positive impact on the income statement
- Pension benefit obligations: the economic impact is recognised (currently no liabilities from Swiss pension plans)
- Deferred taxes on the above
- ⇒ Bucher Industries will continue to guarantee transparent reporting that gives a true and fair view of the financial position and performance

BU	CHI	ER

CHF million	IFRS audited	FER restated	IFRS/FER effects	FER Targets
Bucher Industries	2018	2018	enecia	
Net operating assets (NOA) average as % of return after tax (RONOA)	1 373 15.7%	1 156 19.6%	-217 3.9%	>20%
Equity	1 490		-194	
EBIT margin	9.1%	9.5%	0.4%	>10%
Divisions, EBIT margin				
Kuhn Group	8.1%	8.7%	0.6%	12%
Bucher Municipal	9.0%	9.5%	0.5%	9%
Bucher Hydraulics	13.1%	13.4%	0.3%	12%
Bucher Emhart Glass	10.1%	10.4%	0.3%	10%
Bucher Specials	7.8%	8.3%	0.5%	10%

Kuhn Group Outlook for 2019

- Increasingly challenging market trends
 - Extremely difficult situation for farmers and uncertainties in the USA made worse by very unfavourable weather conditions
 - European dairy and livestock sector satisfactory at a stable level
 - Trade conflicts and Brexit
 - Consequences of drought in Europe and Australia
- Consolidation of Artec impacts sales positively
- Introduction of new products for large farms and contractors as well as digital solutions
- Expansion of presence in Russia and China
- For 2019: due to the difficult situation in North America, sales and operating profit margin are expected to be slightly lower than in 2018.

Bucher Municipal Outlook for 2019

- Demand for municipal vehicles still high but weaker
- Uncertainties in the important European market, especially relating to Brexit
- Stronger integration
 - Optimisation of sales and improved service organisation
 - Harmonisation of brand
- Further development of electric sweepers
- Integration of Chinese sewer cleaning vehicle business (Zynkon)
- For 2019: sales are expected to decline slightly from their record high in 2018, which was characterised by an exceptionally high capacity utilisation, with the operating profit margin likely to be lower.

Bucher Hydraulics Outlook for 2019

- Normalisation of demand
 - Decline at high level in virtually all markets, especially significant in North America
 - High levels in 2018 influenced by safety orders
- Very strong order book at the start of the year
- Capacity expansions, while keeping cost structure as flexible as possible
 - Expansion in India and Italy
 - Investments in machinery
 - Cost-cutting measures
- Introduction of an innovative hydraulic piston engine
- For 2019: sales are expected to increase slightly from their 2018 level, with operating profit margin lower.

Bucher Emhart Glass Outlook for 2019

- Continued encouraging market development on a very high level
 - Excess demand for glass containers despite major investment activity in 2018
 - Expansion and renewal projects at glass container manufacturers worldwide
- Capacity utilisation at a pleasing level
- Sanjin to be further developed
- Strengthening the core business and driving forward the "end-to-end" strategy
 - Sale of the refractory business
 - Integration of Symplex
- For 2019: sales and operating profit margin expected to be significantly higher than in 2018; additional gain in the high single-digit millions from the sale of the refractory business.

Bucher Specials Outlook for 2019

- Bucher Vaslin: positive development in the Northern Hemisphere thanks to the very good grape harvest in 2018
- Bucher Unipektin: political uncertainties and customers' financing difficulties continue to have a negative impact; additional burden due to this year's below-average apple harvest in Europe
- Bucher Landtechnik: pleasing business development thanks to inclusion of new brands in the portfolio, compensating for the cautious spending due to ongoing uncertainties about Swiss agricultural policy
- Jetter: positive trend in mobile and industrial automation technology, integration of Elan Systems
- For 2019: slight increase in sales compared with 2018 and lower year-on-year operating profit margin expected, due to difficult environment for Bucher Unipektin and integration costs related to acquisitions.

Group outlook for 2019

- Kuhn Group: market trend increasingly challenging, market environment in North America very difficult, stable in Europe; sales and operating profit margin expected to be slightly lower than in 2018
- Bucher Municipal: varying market trends, Brexit is a cause of uncertainty; slight decline in sales and lower operating profit margin expected
- Bucher Hydraulics: demand down but on a high level; slight increase in sales and lower operating profit margin expected
- Bucher Emhart Glass: demand for glass container manufacturing equipment remains high; sales and operating profit margin expected to rise significantly compared to 2018, plus gain from divestment
- Bucher Specials: diverging market developments; slight increase in sales compared with 2018 and lower year-on-year operating profit margin expected

Overall, the Group expects sales to match the good level of 2018; operating profit and profit for the year not quite at last year's good level.



Media enquiries Tel. +41 43 815 80 40 media@bucherindustries.com

Contact for investors and financial analysts Tel. +41 43 815 80 50 ir@bucherindustries.com

www.bucherindustries.com



Public