

# **Group presentation**


March 2019

Public

#### The world of Bucher Industries

# Systems engineering for beverage industry Mobile mechanisation

#### The world of Bucher Industries – five divisions



# Bucher Industries 2018 CHF 3.1 billion sales, 13 100 employees, 9.1% EBIT margin



**Bucher Specials** CHF 310 million sales 900 employees



#### **Bucher Emhart Glass**

CHF 450 million sales 1 700 employees



#### **Bucher Hydraulics** CHF 630 million sales 2 800 employees

**Bucher Municipal** CHF 540 million sales 2 200 employees



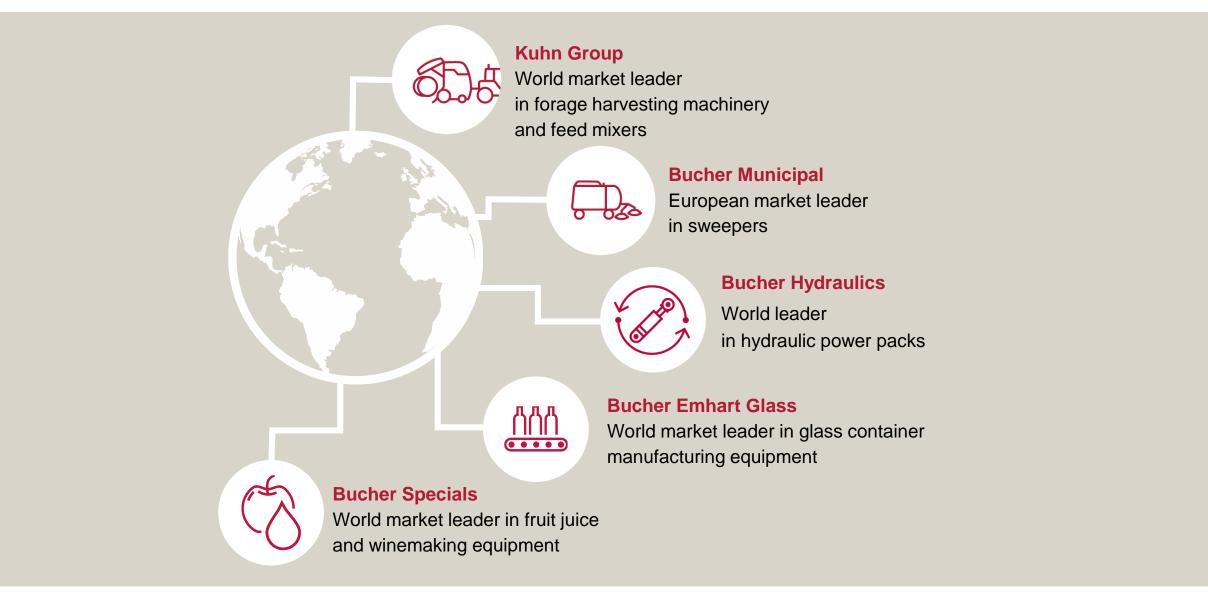
#### Kuhn Group

CHF 1 200 million sales 5 400 employees



CHF m 3065 2806 9% 2647 9% 2490 14% 2380 9% 9% 14% 9% 14% 14% 20% 16% 21% 19% 20% 15% 18% Bucher Specials 16% 15% 45% 16% 39% Bucher Emhart Glass 43% 40% 39% Bucher Hydraulics Bucher Municipal Kuhn Group 2014 2015 2016 2017 2018

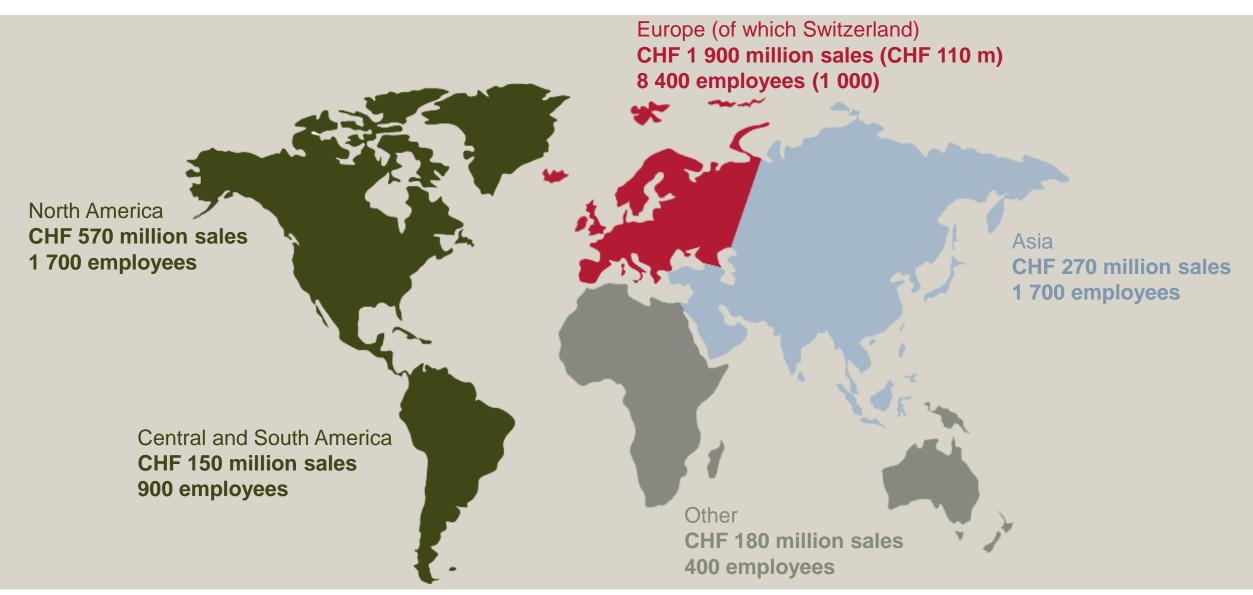
#### Number 1 in selected markets



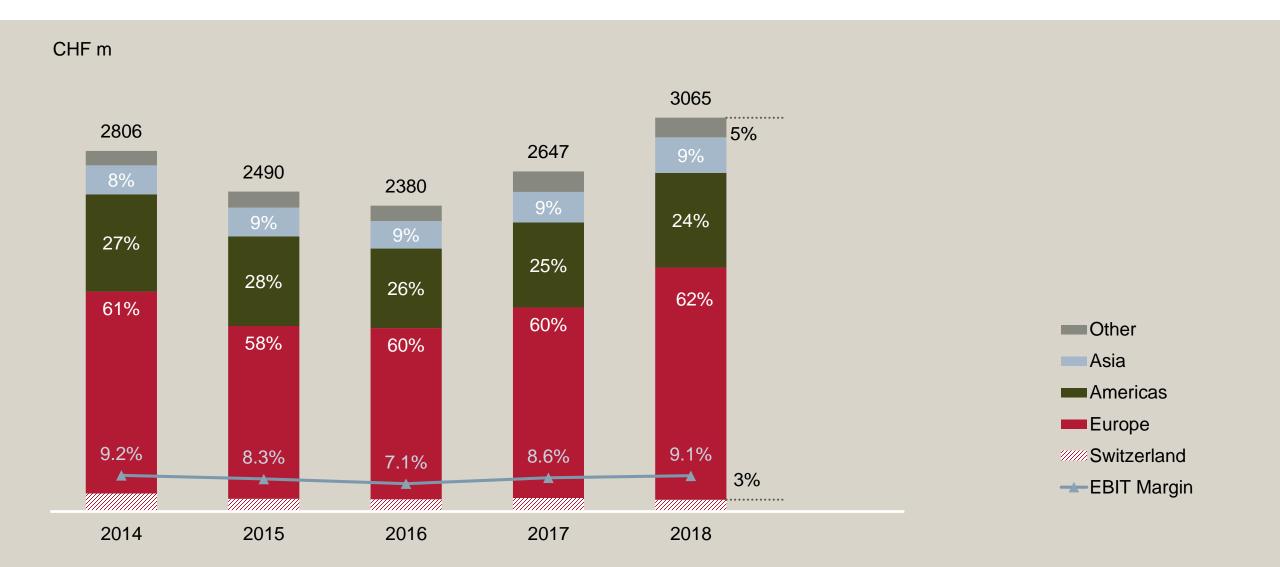
# More than 40 manufacturing locations and development sites on five continents



#### **International Group**



#### Net sales by region



#### **Aspirations**

**BUCHER** 

#### **Diversified group**

in mechanical and vehicle engineering

#### **Decentralised responsibility**

for products, markets and results in the divisions; centrally co-ordinated

#### **Technological leadership**

for a strong market position

Solid balance sheet

for long-term, industrial independence

Strengthening of divisions

Increase in enterprise value (RONOA > WACC)

#### **Principles**

#### **BUCHER**

#### High level of independence for divisions

- No competition for resources and responsibilities
- Exchange of experiences on specialist topics

#### Leadership by

- Strategic planning
- Key financial figures
- Standardised values and prescribed governance requirements
- Division management appointments
- Selected, operational projects

#### Lean corporate centre structure

• With approx. 30 employees

#### Group in retrospect, 2018

#### Successful 2018 financial year, with double-digit percentage sales growth in all divisions

- Kuhn Group: differences in regional development, robust demand in the European dairy and livestock sector leading to pleasing increase in sales
- Bucher Municipal: sales increased by more than a quarter thanks to broad-based demand for municipal vehicles in Europe and Australia
- Bucher Hydraulics: robust demand for hydraulic components, mainly from construction equipment, materials handling and other mobile applications segments
- Bucher Emhart Glass: strong expansion of glass container production capacity globally, continuing high capacity utilisation
- Bucher Specials: all business units contributing to sales growth, major projects at Bucher Unipektin

Group sales increased by 16% over the prior-year level, exceeding CHF 3 billion in sales for the first time.

# Key figures

**BUCHER** 

CHF million			Change in				
	2018	2017	%	% <sup>1)</sup>	% <sup>2)</sup>		
Order intake	3 206	2 871	11.7	10.1	9.3		
Net sales	3 065	2 647	15.8	14.2	13.4		
Order book	1 137	960	18.4	15.9	14.2		
Operating profit (EBITDA) as % of net sales	373 12.2%		17.2				
Operating profit (EBIT) as % of net sales	278 9.1%						
Employees at 31 December	13 054	12 108	7.8		4.6		
Average employees during year	12 636	11 707	7.9		6.8		

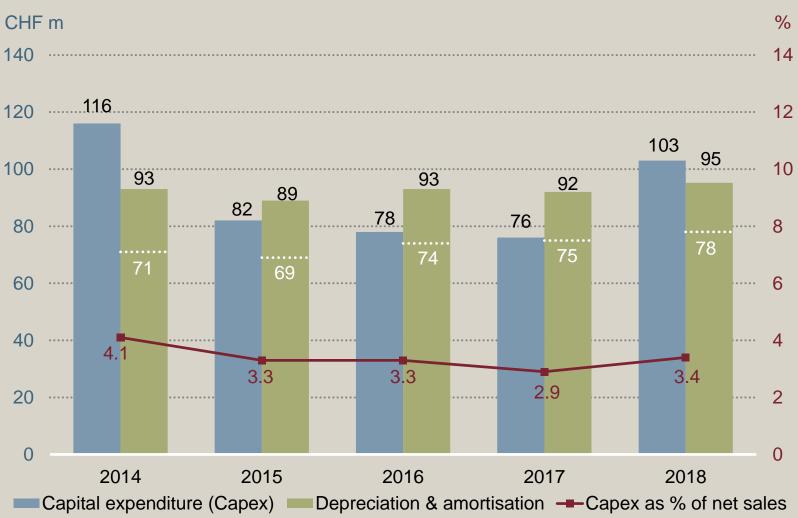
<sup>1)</sup> Adjusted for currency effects

<sup>2)</sup> Adjusted for currency and acquisition effects

# Key figures

CHF million			Change in
	2018	2017	%
Profit/(loss) for the year as % of net sales	215 7.0%	168 6.3%	28.4
Earnings per share in CHF	20.77	16.81	23.6
Capital expenditure	103	76	34.8
Operating free cash flow	101	148	-32.1
Net cash/debt	159	214	-25.6
Equity as % of total assets (equity ratio)	1 490 53.7%	1 432 52.7%	4.0
Net operating assets (NOA) average as % of return after tax (RONOA)	1 373 15.7%	1 274 13.2%	7.8

#### Investments in the future Fixed and intangible assets

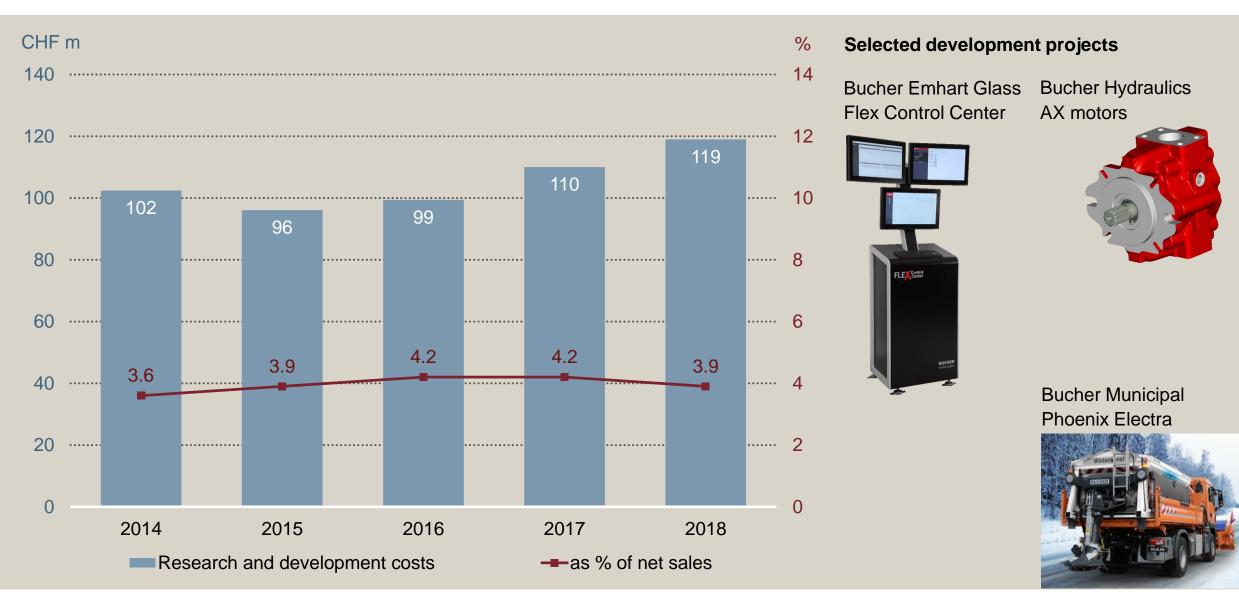


- % Key investment projects
  - Kuhn Group completion of new logistics centre in Saverne, France
  - Bucher Municipal additional production hall in Ventspils, Latvia
  - Bucher Hydraulics expansion of productions sites in India and Italy

Comment: Investments in property, plant and equipment and intangible assets

March 2019 - Group presentation

#### Investments in the future Research and development costs



#### Acquisitions 2014 to 2018

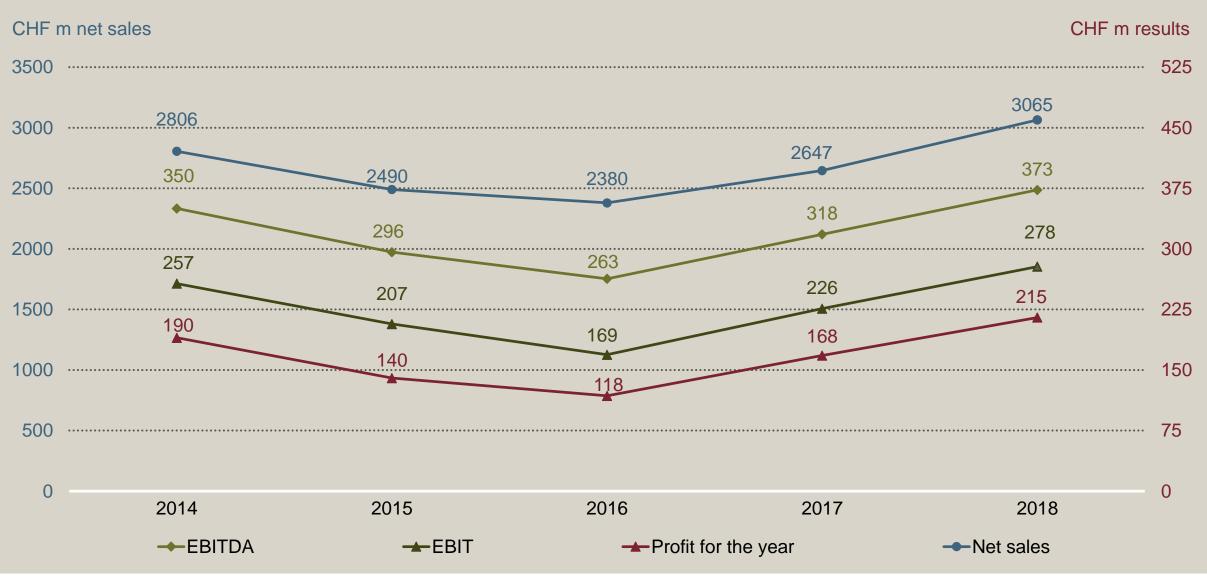
2014	2016		2018			
Kuhn Group	Bucher Municipal	Bucher Municipal	Bucher Emhart Glass	Bucher Hydraulics	Kuhn Group	Bucher Specials
Montana Indústria de Máquinas, Brazil	J. Hvidtved Larsen (JHL), Denmark	PakMor, Australia	Sanjin, China	Wuxi Deli, China	Artec, France	Import business of Grunderco, Switzerland
			Purchase of remaining shares (37%)	Joint Venture (70%)	Purchase of remaining shares (62%)	Asset deal <sup>2)</sup>
Net sales <sup>1)</sup> CHF 60 million	Net sales <sup>1)</sup> CHF 60 million	Net sales <sup>1)</sup> CHF 10 million	Net sales <sup>1)</sup> CHF 55 million	Net sales <sup>1)</sup> CHF 40 million	Net sales <sup>1)</sup> CHF 20 million	Net sales <sup>1)</sup> CHF 20 million
Employees 600	Employees 200	Employees 50	Employees 800	Employees 300	Employees 60	Employees 30

<sup>1)</sup> Before acquisition

<sup>2)</sup> Acquisition of import and trading business for the harvesting technology of the "New Holland" brand and for the "Pronar" brand, specialised in agricultural logistics

#### Net sales and results

**BUCHER** 

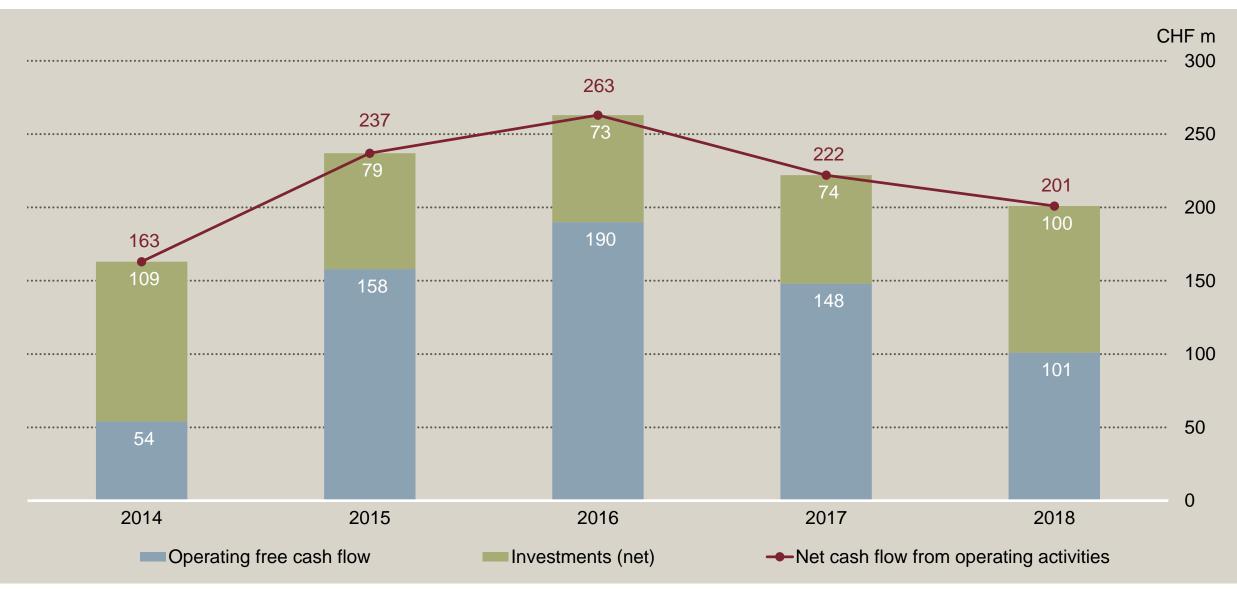


March 2019 - Group presentation

# Net operating assets (NOA) and RONOA after tax

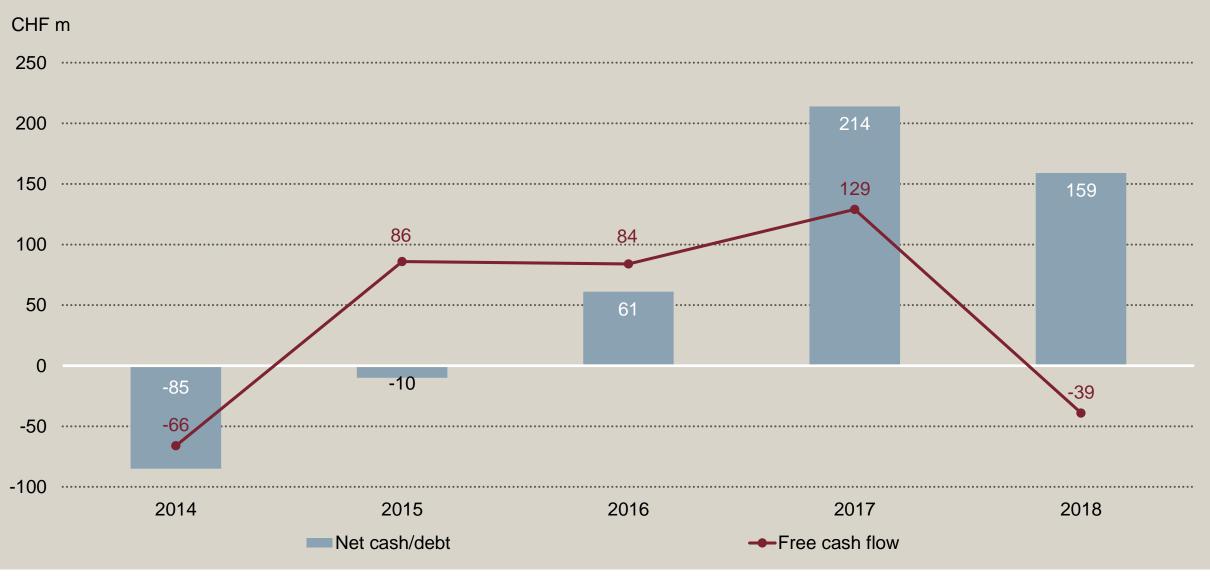


#### **Cash flow and investments**



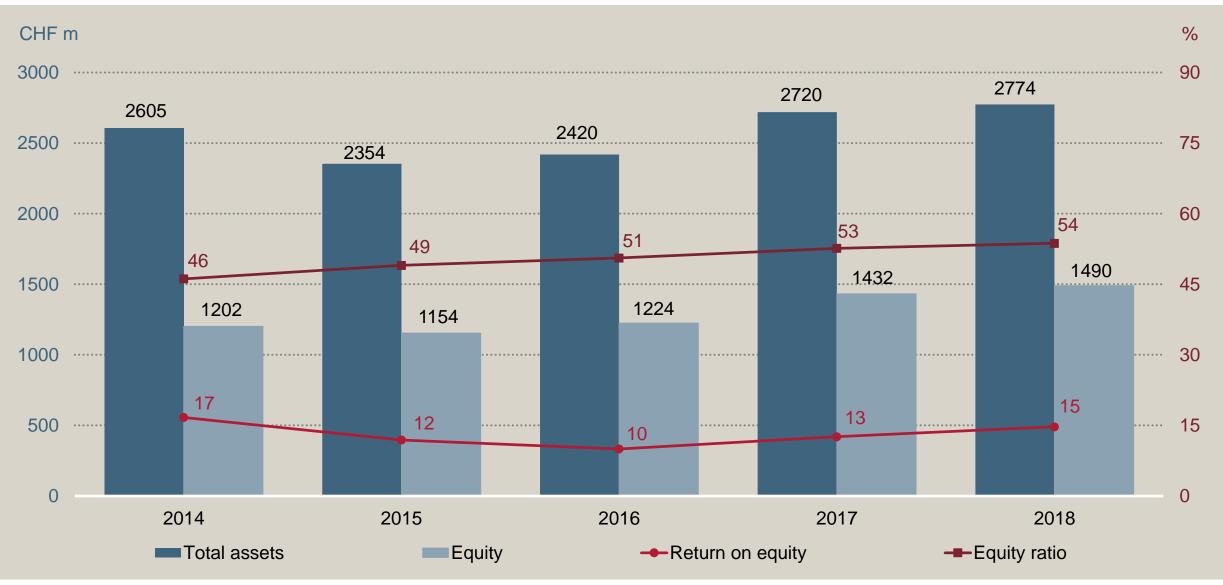
March 2019 - Group presentation

#### Net cash/debt and free cash flow



March 2019 - Group presentation

**Total assets and equity** 



# **Results by division**

CHF million	EBIT	EBIT margin	EBIT	EBIT margin
	2018	2018	2017	2017
Kuhn Group	98	8.1%	93	8.6%
Bucher Municipal	49	9.0%	26	6.1%
Bucher Hydraulics	82	13.1%	75	13.7%
Bucher Emhart Glass	45	10.1%	25	6.6%
Bucher Specials	24	7.8%	22	8.1%
Other/consolidation	-20		-15	
Bucher Industries	278	9.1%	226	8.6%



# Divisions

March 2019 - Group presentation

# Kuhn Group Specialised agricultural machinery

#### Arable farming



Ploughing

Tillage

Seeding

Dairy and livestock farming

Fertilisation

Spraying

**BUCHER** 

Landscape maintenance



Hay and forage harvesting

Feed storage

Bedding and feeding

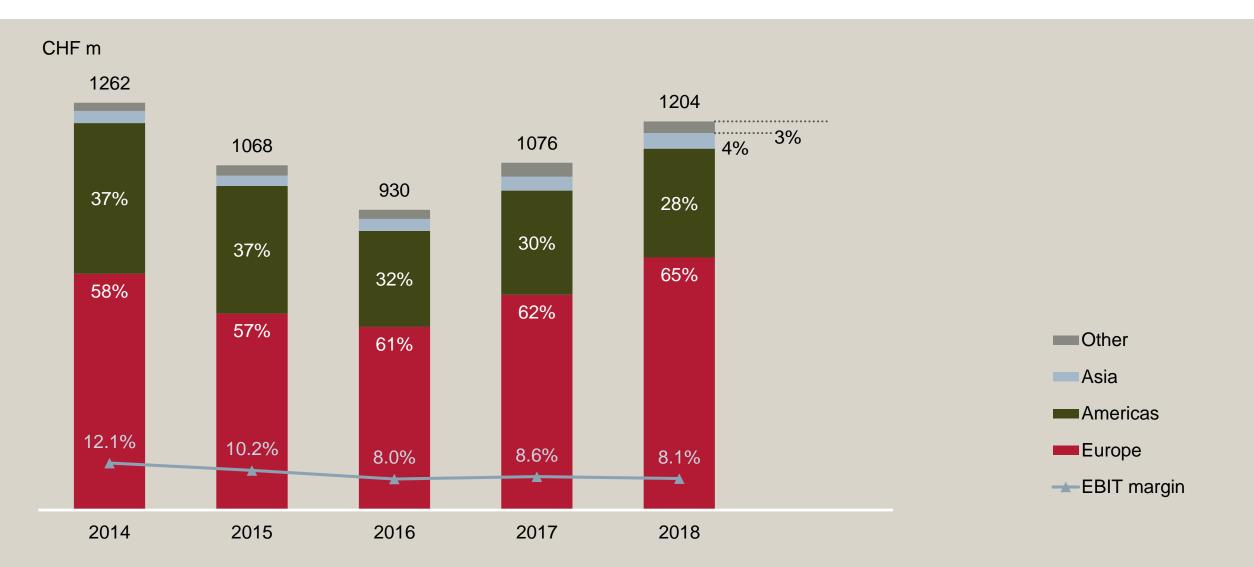
Manure spreaders

Hedge cutters

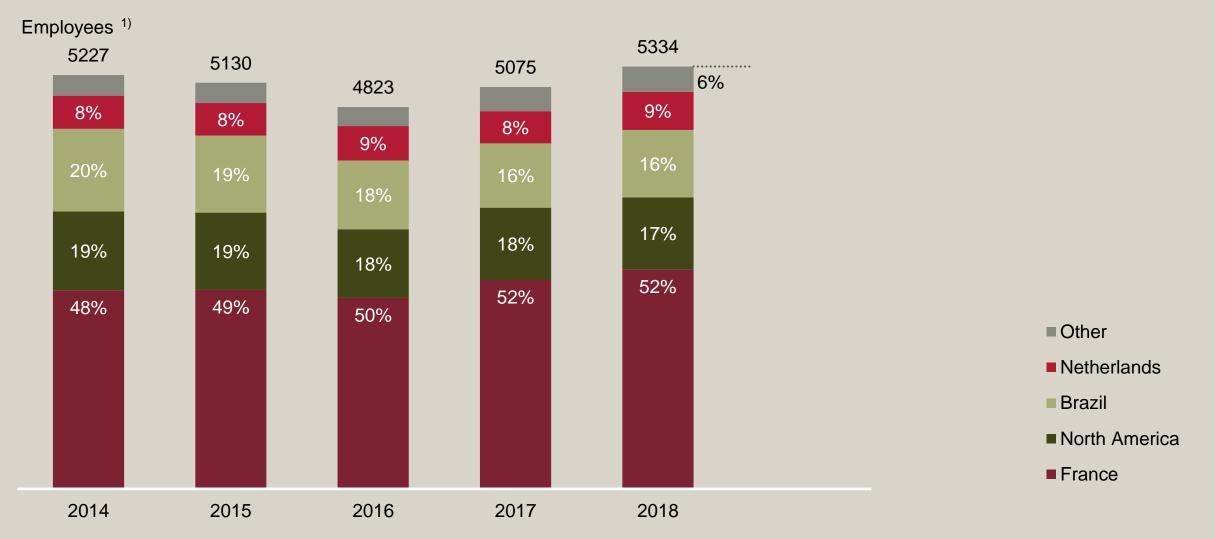
# Kuhn Group 2018 in brief

- Moderate market growth overall, but with regional variations
  - Europe: solid trend in dairy and livestock sector with stable prices; long-lasting drought in Northern European regions has adverse effects on production of cereals and grass in the second half of the year; pleasing upturn in important French market
  - North America: persistently challenging market environment due to farmers' low incomes, high production costs and Chinese tariffs on US agricultural products
  - Brazil: market recovery in the second half of the year
- Overall continuing low prices and cautious business trend in arable sector
- Order intake up by 6% and sales by a gratifying 12%
- EBIT margin slightly down from previous year at 8.1%
  - Challenges in supply chain and in expansion of workforce
  - Low sales levels at American production sites
  - Higher prices, especially for steel

#### Kuhn Group Net sales by region

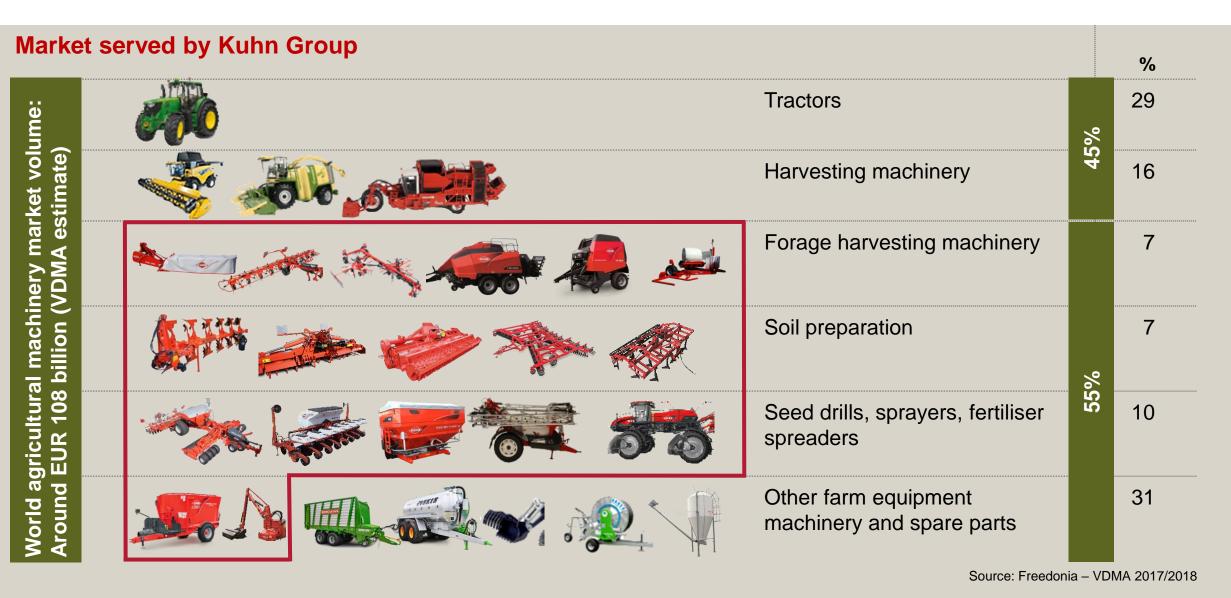


# Kuhn Group Number of employees by region



<sup>1)</sup> Expressed in full-time equivalents; average during year

# Kuhn Group World market for acricultural machinery



# Kuhn Group Complete product range under one brand

Competitors	Mowers	Hay and Tedders	l forage Rakes	Balers	Hedge cutters	Feed mixers	Tillage e driven	quipment non-driven	See drilling	ders precision	Spreaders	Sprayers	Tractors	Harvesters self-propelled
Kuhn Group														
John Deere														-
CNH														
AGCO														
Claas														
Krone														
Amazone														
Pöttinger														
Kubota/KVE/Great Plains														
Exel / Hardi														
Lemken														
Horsch														
Väderstad														
Sulky														
SDF														
Maschio														

# Kuhn Group Market position

#### **BUCHER**

#### Kuhn Group

#### World's leading manufacturer of specialised and tractor-related agricultural equipment



- Comprehensive range of agricultural machinery
- World market leader in hay and forage harvesting machinery and feed mixers
- Leader in tillage, fertilisation and planting and seeding equipment
- Strong market positions in Europe and in North and South America
- Extensive network of independent dealers and distributors
- Products and services marketed worldwide under the Kuhn brand

# **Bucher Municipal Municipal vehicles and winter maintenance equipment**

Sweeper equipment



Truck-mounted sweepers



**Refuse collection** 

**BUCHER** 





Compact sweepers

Winter equipment



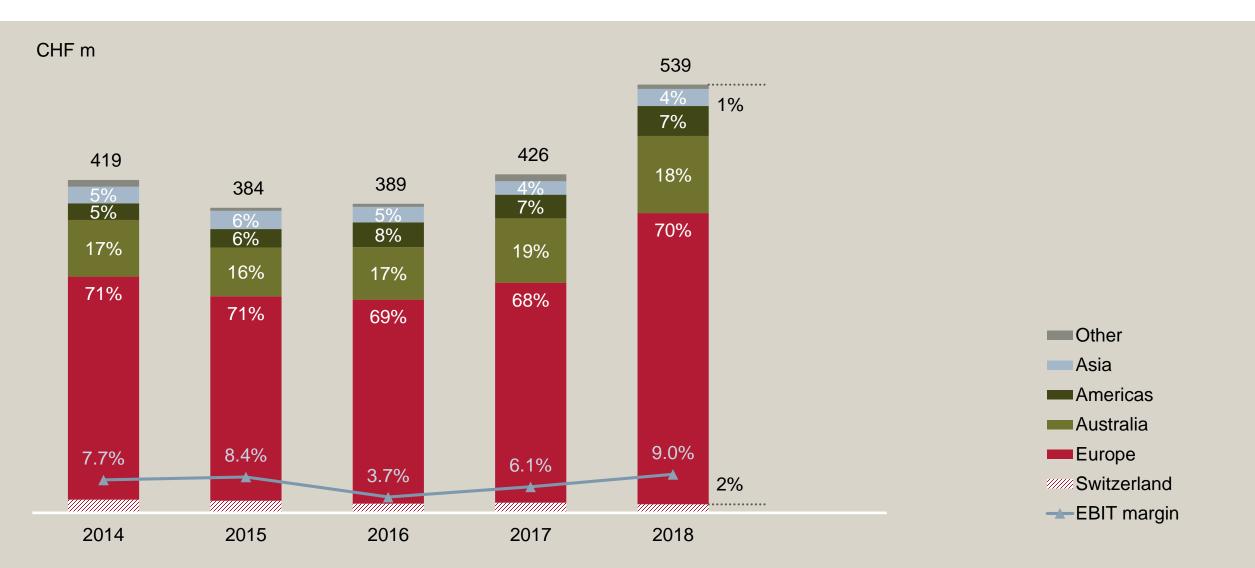
Spreaders

Ploughs

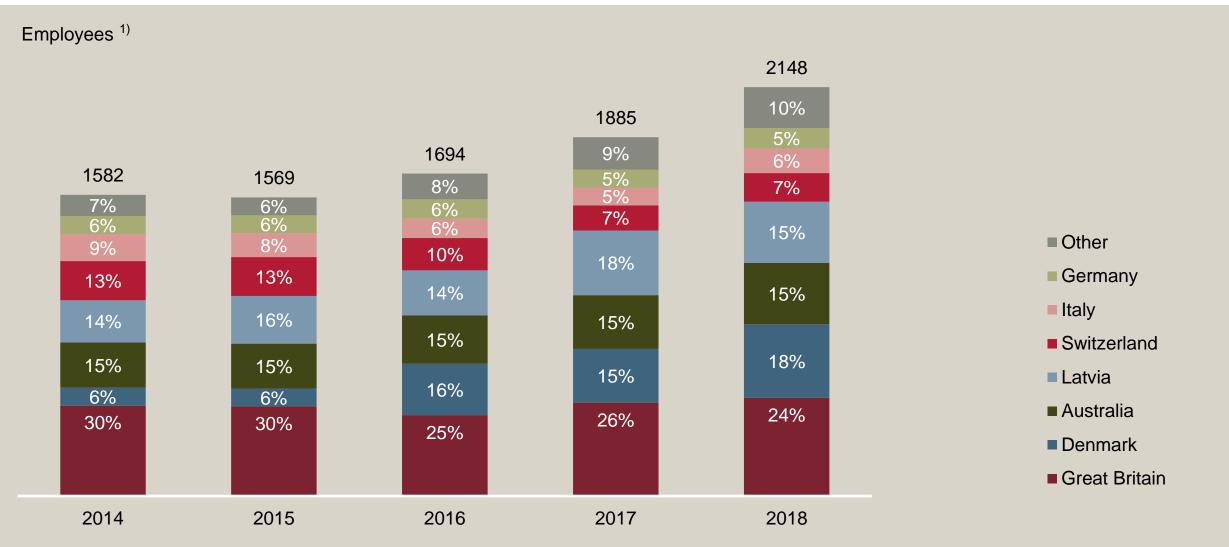
# Bucher Municipal 2018 in brief

- Strong demand for municipal vehicles in the main markets of Europe and Australia
  - Significant demand for sewer cleaning vehicles throughout the year
  - Marked upturn in winter maintenance equipment due to the long winter of 2017/2018
  - Growth in sweeper and refuse collection vehicles tapering off at a high level from midyear on
- Order intake up by 14%
- Exceptionally high sales increase of 27%
  - All business units operating at close to full capacity and contributing to positive development
- Operating profit margin of 9.0%
  - Very high capacity utilisation
  - Optimised organisation for sweeper production

### Bucher Municipal Net sales by region



#### **Bucher Municipal Number of employees by region**



<sup>1)</sup> Expressed in full-time equivalents; average during year

March 2019 - Group presentation

# Bucher Municipal Complete product range

Competitors		Refuse vehicles			Winter maintenance			Vacuum tankers				
	Vacuum		Mechanical									
	Compact	ТМ	Compact	ТМ	Front	Rear	Side	Spreaders	Ploughs	Snow Blowers	Municipal	Industry
Bucher Municipal												
Federal Signal												
Alamo												
Douglas Dynamics												
Terberg-RosRoca												
Aebi-Schmidt					(							
Faun												9
Fayat												
Hako												
Boschung												
Cappellotto												
Kaiser												
Zoomlion												

# Bucher Municipal Market position

#### **Bucher Municipal**

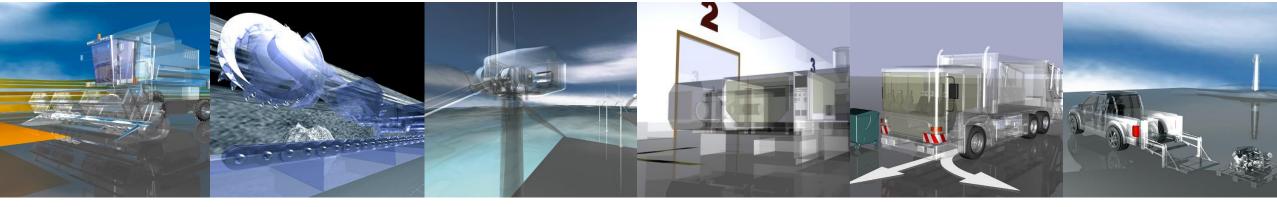
Leading supplier of municipal vehicles for use in cleaning and clearance work in public and private traffic areas

- Comprehensive product range for the municipal vehicles market
- European market leader in sweepers and winter maintenance
- Market leader in sweepers in Great Britain

.

- Market leader in refuse collection vehicles and sweepers in Australia
- Market leader in sewer cleaning in Scandinavia and Great Britain

#### **Bucher Hydraulics Customised drive systems**



Agricultural machinery

#### Mining / tunnelling

#### Energy technology

#### Industry

#### у

#### Municipal vehicles

#### Lift gates



Construction equipment

Materials handling

Marine/offshore

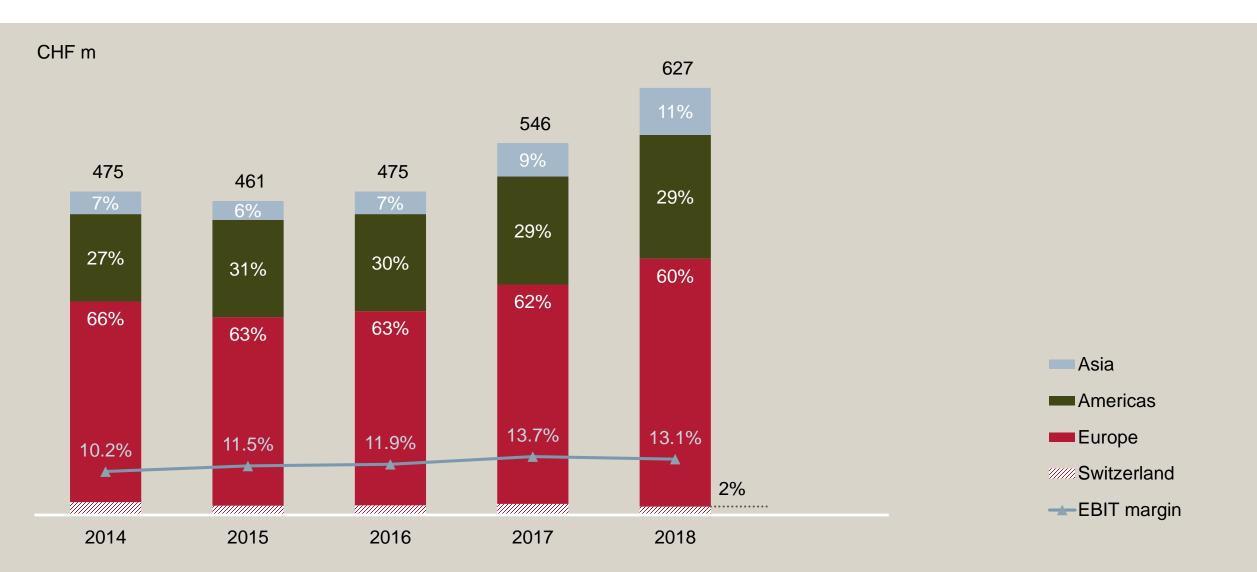
Elevator technology High-voltage switch gear

Dyna-Lift

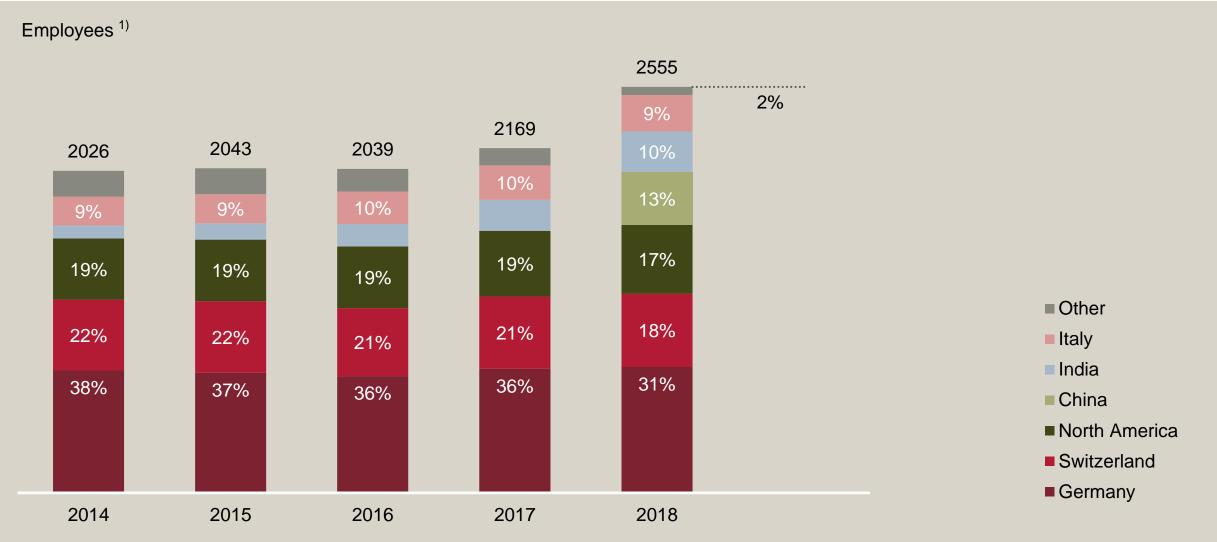
# Bucher Hydraulics 2018 in brief

- Extremely dynamic market, demand mainly from construction equipment, materials handling and other mobile applications segments
- New Bucher Hydraulics Wuxi joint venture in China focusing on hydraulic power packs
- Order intake up by 21%
- Sales increase by 15%
  - Consolidation of Bucher Hydraulics Wuxi contributes three percentage points
- Very high capacity utilisation in most production sites
- Operating profit margin of 13.1% slightly below high prior-year level
  - Consolidation of Bucher Hydraulics Wuxi
  - Additional costs due to very high capacity utilisation
  - Increases in materials and personnel costs

### Bucher Hydraulics Net sales by region

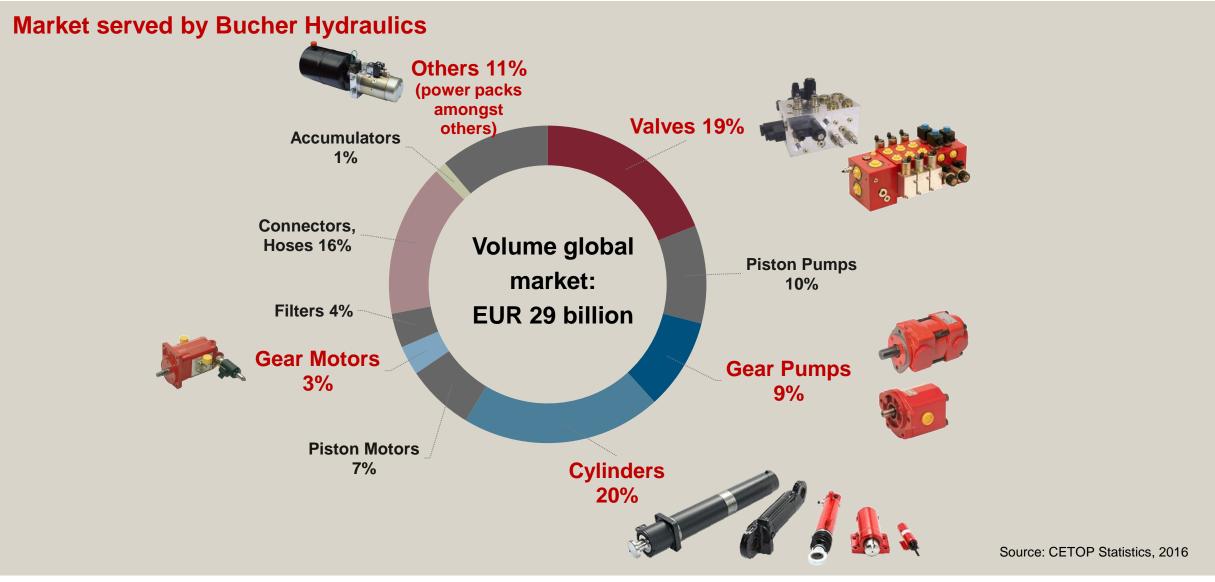


### Bucher Hydraulics Number of employees by region



<sup>1)</sup> Expressed in full-time equivalents; average during year

## Bucher Hydraulics World hydraulics component market



## Bucher Hydraulics Complete product range

Competitors		Pumps			Valves					Motors & cylinders			Accessories			Power packs		
	Piston	Vane	Gear	Industrial (Cetop)	Servo	Direc- tional spool	Car- tridge	HIC	Spe- cial	Gear	Piston	Cylin- ders	Elec- tronics	Accumu-F lators	ilters	Other	Com- pact	Con- trac- ting
Bucher Hydraulics																		
Parker (USA)																		
Eaton (USA)																		
Rexroth (DE)																		
Danfoss (DK)																		
Hydac (DE)																		
HAWE (DE)																		
Dana (IT)																		
Interpump (IT)																		
Argo-Hytos (DE)																		
Moog (USA)																		
Concentric (SE)																		
Husco (USA)																		
Sun Hydraulics (USA)							1											
Hydraforce (USA)																		

### Bucher Hydraulics Market position

#### **Bucher Hydraulics**

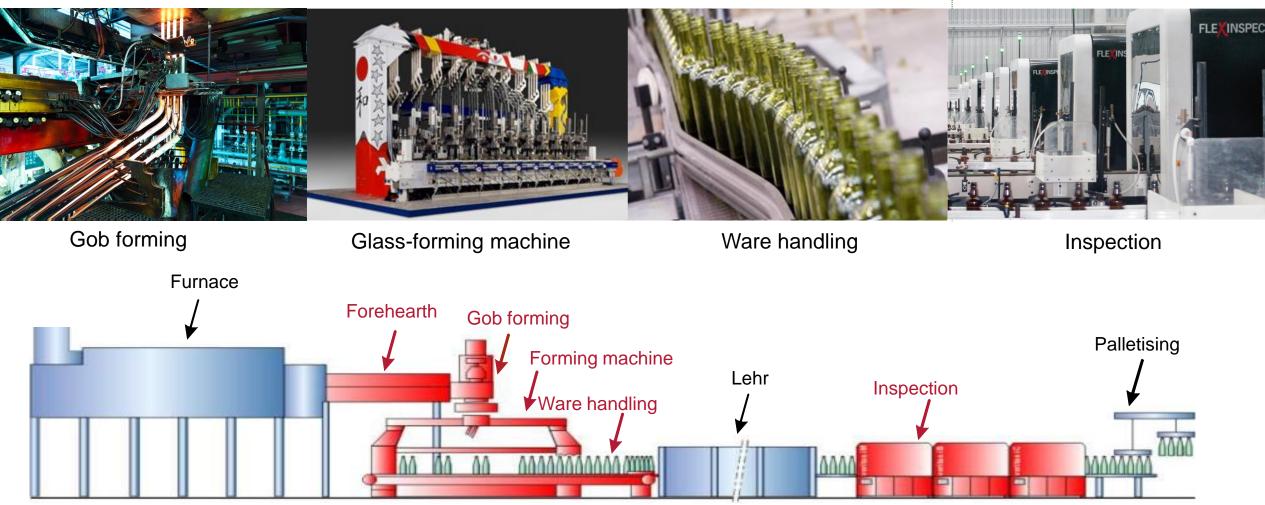
Leading international manufacturer of modern hydraulic systems



- European market leader in mobile and elevator hydraulics
- Word leader in hydraulic power packs
- Strong presence in the USA
- Growth in Brazil, India and China
- Concentration on customer-specific drive solutions

## Bucher Emhart Glass Glass container manufacturing equipment

Hot End



Glass container manufacturing process

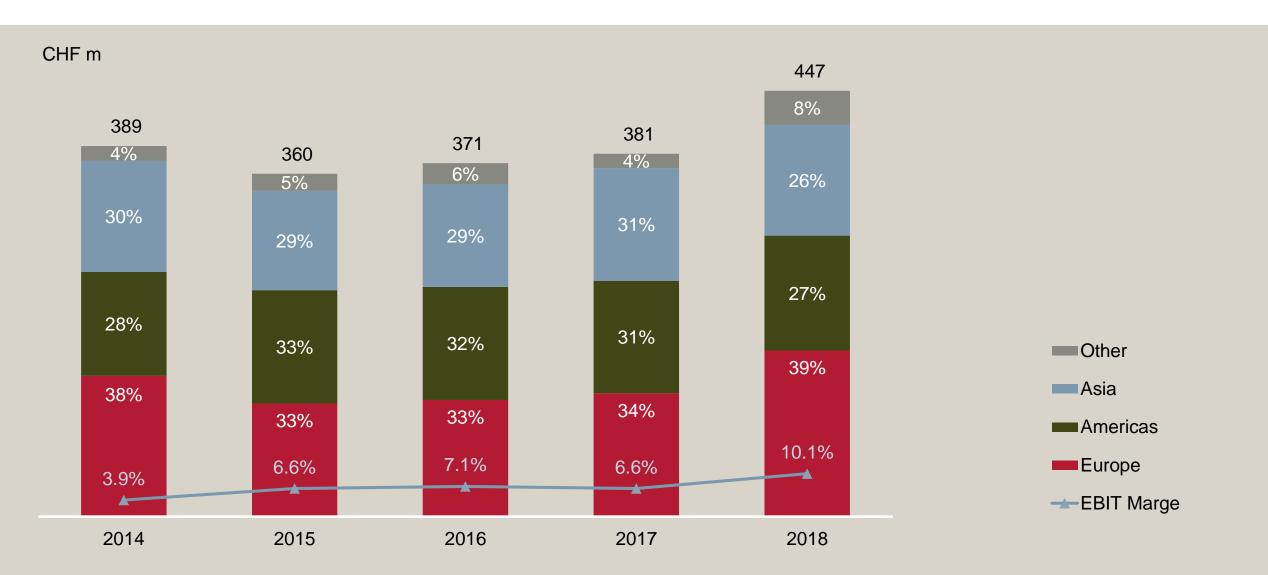
**BUCHER** 

**Cold End** 

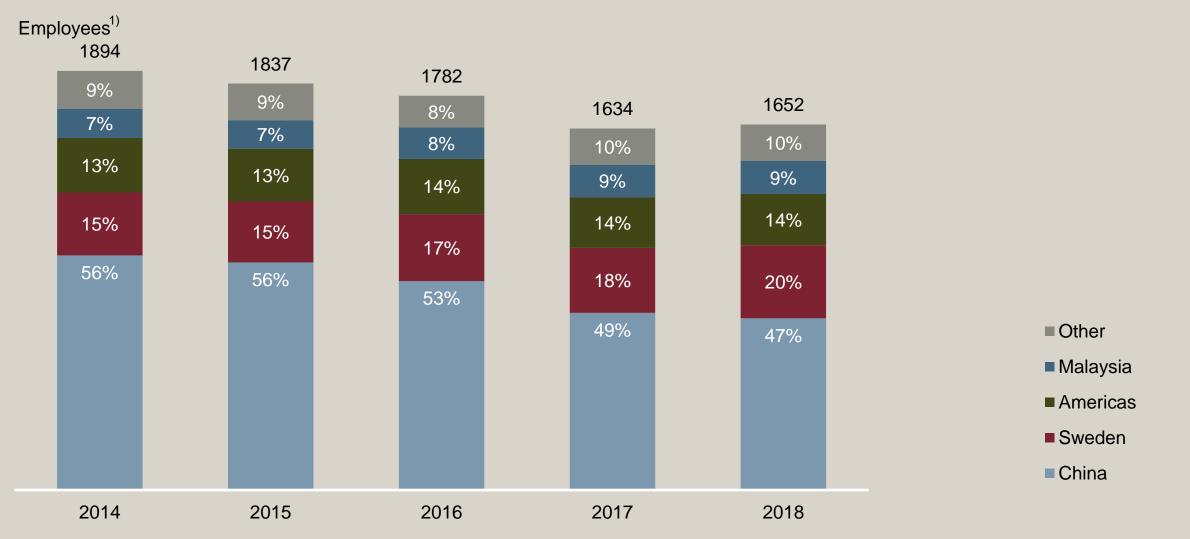
# Bucher Emhart Glass 2018 in brief

- Strong demand for glass containers
  - Growing demand for glass containers due to higher consumption caused by strong economy
  - Current trend in society towards use of recyclable glass rather than plastics
  - Glass container production capacity expanding globally
- Order intake up by 11%
- Significant increase in sales of 17%
  - Above-average increase in sales for Sanjin
  - Good co-operation with O-I
  - Inspection machinery business continues to recover
- Very pleasing operating profit margin of 10.1%
  - Very good capacity utilisation
  - Optimisation programmes and improvement at Sanjin

#### Bucher Emhart Glass Net sales by region

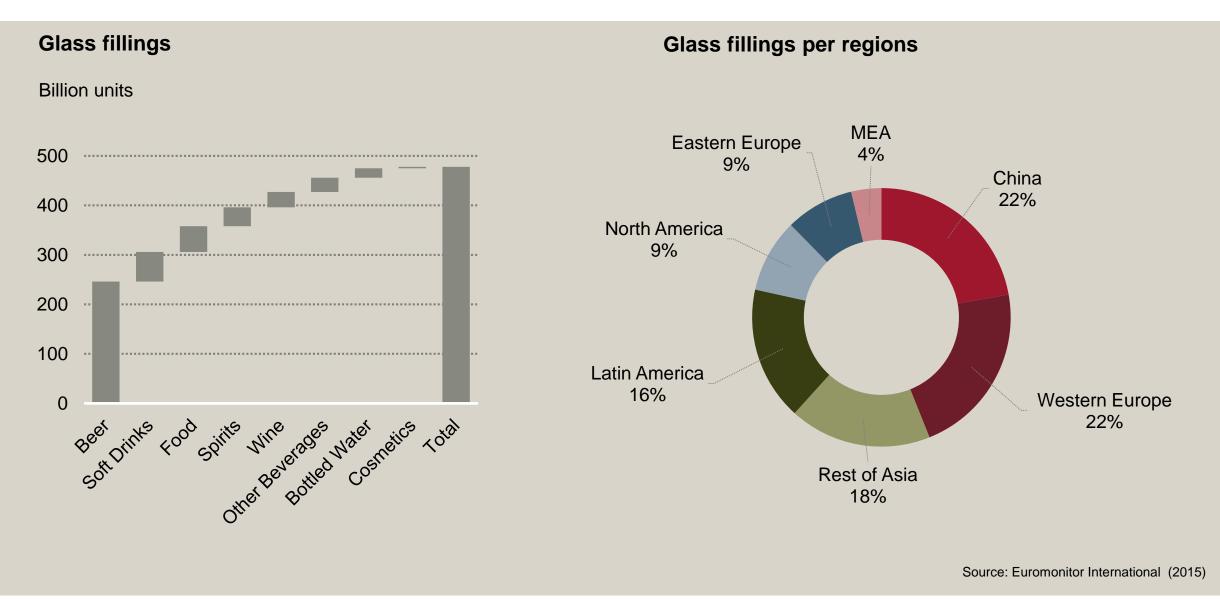


### Bucher Emhart Glass Number of employees by region



<sup>1)</sup> Expressed in full-time equivalents; average during year

### Bucher Emhart Glass Glass fillings per capita



### Bucher Emhart Glass World's leading machinery manufacturer

				Cold End								
Competitors				I	S forming	g machine	Э					
	Refractory	NIS	BIS AIS IS			Ware handling Leh		Inspection	Palletising	Wrapping		
Bucher Emhart Glass												
Bottero (IT)												
Heye (DE)												
Sklostroj (CZ)												
BDF (IT)												
Mitbewerber (CN)												
Tiama (FR)												
PSR (UK)												

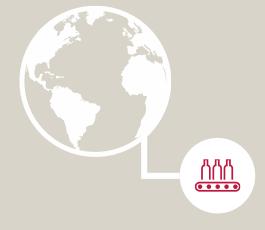
#### Bucher Emhart Glass Market position

٠



#### **Bucher Emhart Glass**

#### World's leading supplier of machinery, equipment and services for glass container manufacturers



- World market leader for glass-forming machinery and servicing
- Solid market position in inspection machines
- Global partnership with O-I (USA), the world's biggest manufacturer of glass containers

#### **Bucher Specials** Individual businesses



**Bucher Vaslin** 

Winemaking equipment

#### **Bucher Unipektin**



Fruit juice processing systems, beer filtration, drying equipment

#### **Bucher Landtechnik**



Agricultural distributorship in Switzerland

Jetter



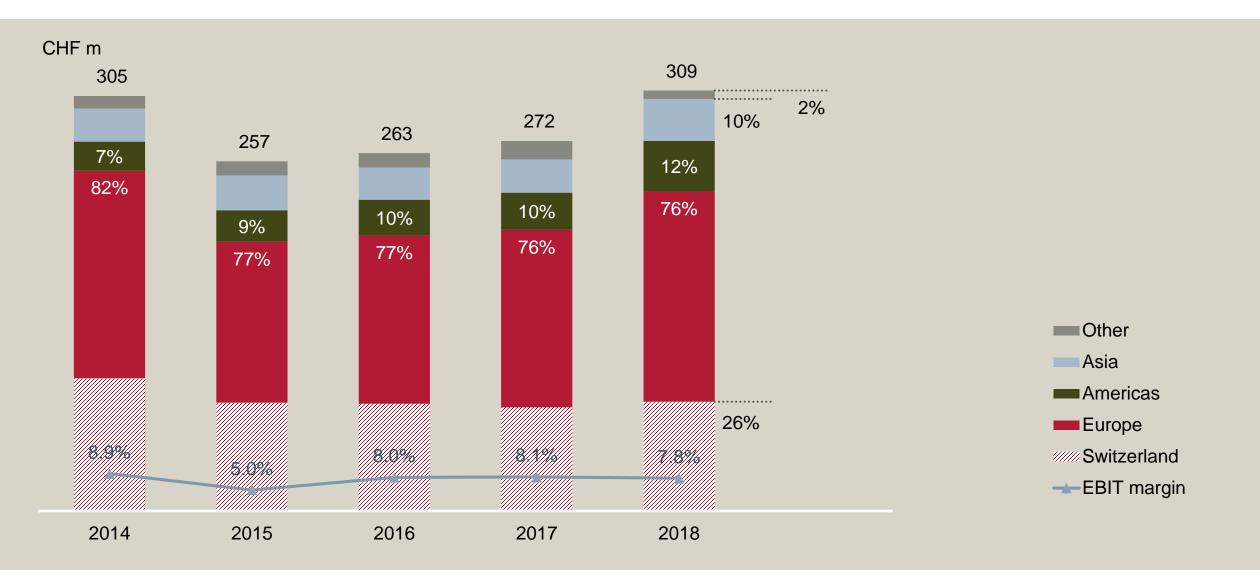
Automation solutions



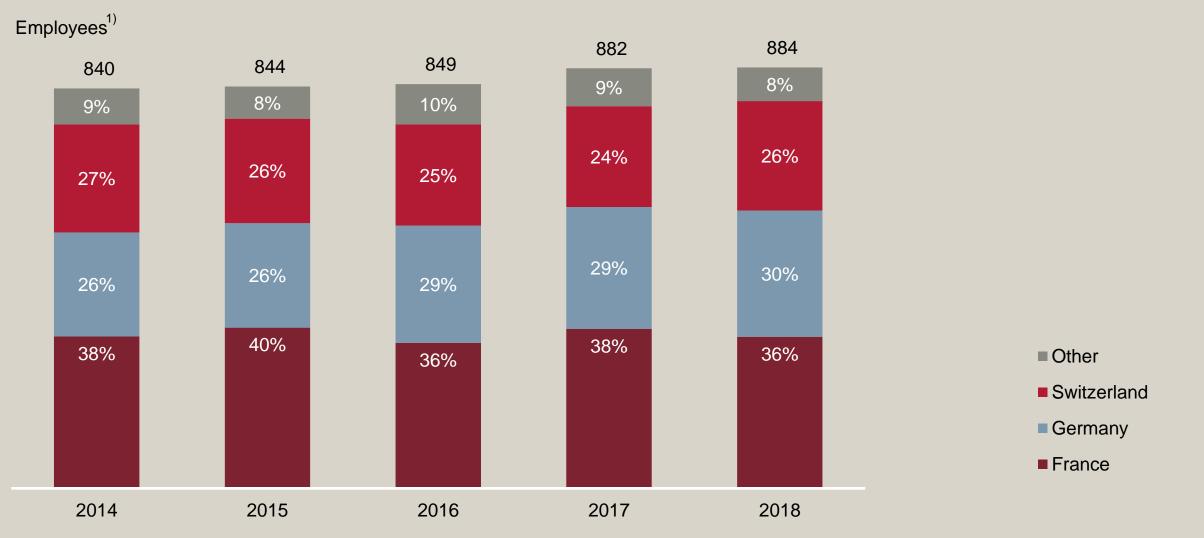
# Bucher Specials 2018 in brief

- Market trends positive overall
- Order intake up by 9%
- Encouraging 14% increase in sales, with positive contributions from all business units
  - Bucher Vaslin: wine production equipment business more positive than expected
  - Bucher Unipektin: good financial year thanks to high order book at start of year, despite adverse developments in main markets
  - Bucher Landtechnik: expansion of product range increases sales despite reluctance of Swiss farmers to invest
  - Jetter: further increase in demand for automation solutions, growth in order intake and sales
- Operating profit margin slightly down from previous year at 7.8%
  - Takeover of Grunderco import business brings acquisition and integration costs

### Bucher Specials Net sales by region



## Bucher Specials Number of employees by region



<sup>1)</sup> Expressed in full-time equivalents; average during year

## Bucher Vaslin World market leader in wine production

Competitors	Reception	Crushing	Pressing	Fermentation	Filtration	Filling
Bucher Vaslin						
Diemme (IT)						
Della/Toffola (IT)						
Pellenc/Pera (FR)						
Willmes (DE)						
Gai (IT)						

## Bucher Unipektin World market leader in fruit juice production

Competitors	Reception	Milling	Mash heating	Dejuicing	Pasteurisation	Filtration	Adsorption	Evaporation
Bucher Unipektin								
Flottweg (DE)								
Bauer & Partners (PL)								
GEA Group (DE)								
Alfa Laval (SE)								
Schmidt-Bretten (DE)								
Bellmer (DE)								
Kaimi (CN)								



### Bucher Landtechnik Market leader in Switzerland

Competitors	Mowers	Hay an Tedders	d forage Rakes	Balers	Hedge cutters	Feed mixers		quipment non-driven		ders precision	Spreaders	Sprayers	Tractors	Harvesters self -propelled	Wheel- loaders
Bucher Landtechnik	Kuhn	Kuhn	Kuhn	Kuhn	Kuhn	Kuhn	Kuhn	Kuhn	Kuhn	Kuhn		Kuhn	СИН	СИН	Weide- Mann, Merlo
Matra (John Deere)															
GVS (AGCO)	Krone	Krone	Krone	Krone			Rabe	Rabe	Rabe	Rabe			Fendt / MF/ Valtra	Fendt / MF / Krone	Bichon
Serco (Claas)															InTrac
Ott Landmaschinen	Kv	Kv	Kv	Kv		Kv	Amazone Kv	Amazone Kv	Amazone Kv	Amazone Kv	Amazone Rauch / Kv	Amazone Kv			
Pöttinger CH															

## Jetter Market position in Europe

Competitors		Field level	Control level	Diagnostic level	Enterprise level	
Industrial automation	Sensors	Actuators (amplifiers, motors, field devices)	Control systems	HMI's and Visualisation	Enterprise- and manu- facturing control (MES)	
Jetter						
Siemens (DE)						
Schneider (FR)						
Beckhoff (DE)						
B&R (AT)						
Mobile automation	Sensors	Actuators (amplifiers, motors, field devices)	Control systems	HMI's and Visualisation	Enterprise- and manu- facturing control (MES)	
Jetter		Cooperation with Bucher Hydraulics				
ifm (DE)						
Müller Elektronik (DE)						
Moba (DE)						

## Bucher Specials Market position

**BUCHER** 

#### **Bucher Specials**

#### World market leader in fruit juice and wine production equipment



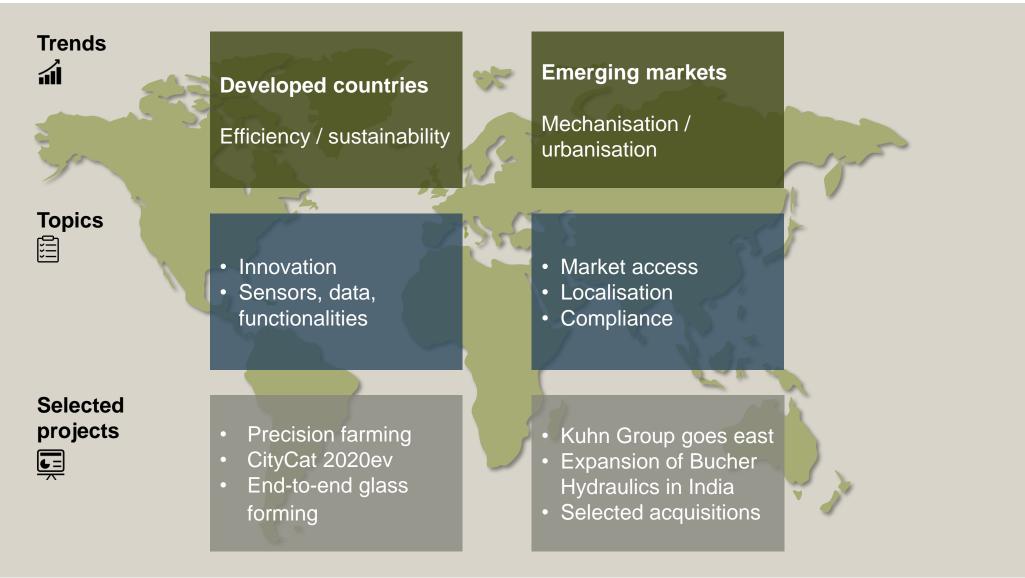
- Bucher Vaslin: world market leader in wine production equipment
- **Bucher Unipektin:** world market leader in fruit and vegetable juice processing equipment



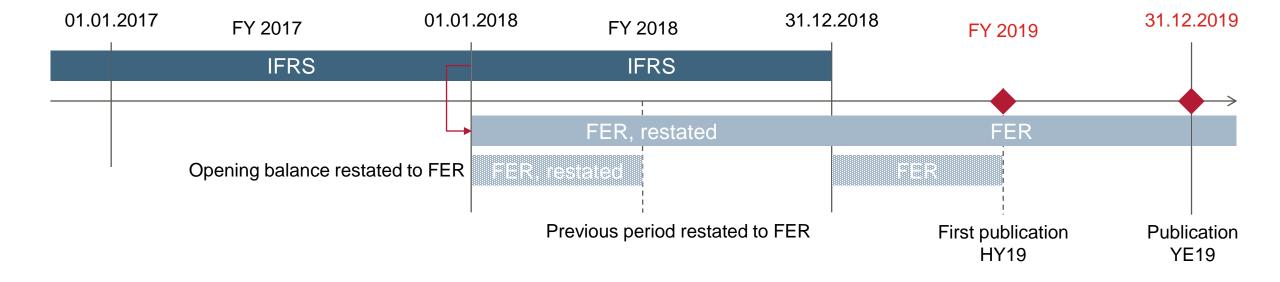
# Outlook

March 2019 - Group presentation

# Regionally varying trends demand a strategy adapted to geographical areas



### From IFRS to FER as of 1 January 2019



#### Major deviations (IFRS/FER)

- Goodwill and other intangible assets from acquisitions will be offset against equity
- Elimination of amortisation from acquisitions, which will have a positive impact on the income statement
- Post-employment benefits, presentation of the economic impacts from pension benefit obligations
- Deferred taxes on the above
- ⇒ Bucher Industries will continue to guarantee transparent reporting that gives a true and fair view of the financial statements

CHF million	IFRS audited	FER unaudited	IFRS/FER approximate effects	FER Targets
Bucher Industries	2018	2018 <sup>1)</sup>		Taryers
Net operating assets (NOA) average as % of return after tax (RONOA)	1 373 15.7%	1 170 19.7%	-200 4.0%	>20%
Equity	1 490	1 290	-200	
EBIT margin	9.1%	9.5%	~0.4%	>10%
Divisions, EBIT margin				
Kuhn Group	8.1%	8.6%	~0.5%	12%
Bucher Municipal	9.0%	9.5%	~0.5%	9%
Bucher Hydraulics	13.1%	13.4%	~0.3%	12%
Bucher Emhart Glass	10.1%	10.4%	~0.3%	10%
Bucher Specials	7.8%	8.3%	~0.5%	10%

<sup>1)</sup> Indicative figures subject to further revision

March 2019 - Group presentation

## Kuhn Group Outlook for 2019

- Market trends generally flat
  - European dairy and livestock industry on stable level, positive trend in France
  - Low incomes of US farmers, partly due to low prices for corn, soy and dairy products
  - Trade disputes and Brexit
  - Effects of droughts in Northern Europe and Australia
- Artec consolidation and price increases introduced in the previous year have positive impact on sales
- Introduction of new products for large farms and contractors, as well as digital solutions
- Expansion of presence in Russia and China
- For 2019: sales in line with 2018 and due to price increases, improved efficiency and productivity measures – slightly higher operating profit margin expected

## Bucher Municipal Outlook for 2019

- Varying developments
  - Uncertainties in the important European market, especially concerning Brexit
  - Opportunities for growth in the American market, in particular with sewer cleaning vehicles
- Stronger integration
  - Optimisation of sales and improvement of service organisation
  - Rollout of new IT infrastructure
- Further development of electric sweepers
- For 2019: sales are expected to decrease slightly from their record high in 2018, which was characterised by an exceptionally high capacity utilisation, with operating profit margin likely to be slightly lower

## Bucher Hydraulics Outlook for 2019

- Demand tapering off on a high level
- Growth in construction machinery and materials handling
- Very full order book
- Expansion of capacity
  - Increasing the size of the production areas in India and Italy
  - Renewals in Klettgau
  - Investments in machine parks
- Integration of Bucher Hydraulics Wuxi
- Launch of an innovative hydraulic piston motor
- For 2019: sales are expected to increase slightly from their 2018 level, with operating profit margin somewhat lower

### Bucher Emhart Glass Outlook for 2019

- Continued encouraging market development on a very high level
  - Excess demand for glass containers despite strong investment activities in 2018
  - Expansion and renewal projects at glass container manufacturers
- Pleasing capacity utilisation
- Sanjin to be further developed
- End-to-end strategy to be promoted
- For 2019: sales and operating profit margin expected to be at a similar level to the very good 2018

## Bucher Specials Outlook for 2019

- Bucher Vaslin: very good grape harvest in 2018 makes for good conditions in the main markets of France, Italy and Spain
- Bucher Unipektin: continuing negative impact of political uncertainties and financing difficulties on the customer side
- Bucher Landtechnik: expanded portfolio due to additional brands to compensate for ongoing uncertainties about Swiss agricultural policy
- Jetter: positive trend in industrial and mobile automation technology
- For 2019: sales expected to increase slightly with operating profit margin in line with 2018

- Kuhn Group: overall flat market development, stable level in Europe, low income of farmers in the USA; sales in line with 2018 and slight increase in operating profit margin expected
- Bucher Municipal: varying market trends, Brexit as a major cause of uncertainty; slight decrease in sales and slightly lower operating profit margin expected
- Bucher Hydraulics: demand flattening on a high level; slight increase in sales and slightly lower operating profit margin expected
- Bucher Emhart Glass: demand for glass container production equipment continues on a high level; sales and operating profit margin expected to be similar to 2018, which was a very good year
- Bucher Specials: varied market trends; slight increase in sales and operating profits margin comparable to that of 2018 expected

Overall, the Group expects sales, operating profit and profit for the year to be at a similar level to 2018, which was a good financial year. The switch to Swiss GAAP FER is likely to lead to an increase of up to half a percentage point in the operating profit margin.





Phone +41 43 815 80 40 media@bucherindustries.com www.bucherindustries.com

Public